

# PROPOSED CONSTRUCTION OF A FISH BANDA AT MALINDI, KILIFI COUNTY

## W.P ITEM NO. D1166 CO/KLF/2301 JOB NO. 11261A

## TENDER NO: MMBE&MA/SDBE&F/11/2023-2024

## TENDER DOCUMENT

## **CLIENT**

STATE DEPARTMENT FOR BLUE ECONOMY AND FISHERIES P.O.BOX 58187 – 00100

**PROJECT MANAGER** 

WORKS SECRETARY

S.D.P.W

P.O.BOX 30743-00100

**NAIROBI** 

**QUANTITY SURVEYOR** 

**CHIEF QUANTITY SURVEYOR** 

S.D.P.W

P.O.BOX 30743-00100

NAIROBI

STRUCTURAL ENGINEER

**CHIEF ENGINEER (STRUCTURAL)** 

S.D.P.W

P.O.BOX 30743-00100

**NAIROBI** 

**INTERIOR DESIGNER** 

**CHIEF DESIGNER** 

S.D.P.W

P.O.BOX 30743-00100

**NAIROBI** 

**NAIROBI** 

**ARCHITECT** 

**CHIEF ARCHITECT** 

S.D.P.W

P.O.BOX 30743-00100

**NAIROBI** 

**ELECTRICAL ENGINEER** 

**CHIEF ENGINEER (ELECTRICAL)** 

S.D.P.W

P.O.BOX 30743-00100

NAIROBI

MECHANICAL ENGINEER

**CHIEF ENGINEER (MECHANICAL-B.S)** 

S.D.P.W

P.O.BOX 30743-00100

**NAIROBI** 

# PROPOSED CONSTRUCTION OF A FISH BANDA AT MALINDI, KILIFI COUNTY

## TENDER DOCUMENTS

# Consisting

A	Contents page		(i)
В	Signature and	Special notes page	(ii)
C	Standard Tend	der Documents for Procurement of Works:	
	Section I:	Instructions to Tenderers	1
	Section II:	Tender Data Sheet (TDS)	18
	Section III:	Evaluation and Qualification Criteria	22
	Section IV:	Tendering Forms	28
	Section V:	Bills of Quantities	60
	Section VI:	Specifications	73
	Section VII:	Drawings	73
	Section VIII:	General Conditions of Contract (GCC)	74
	Section IX:	Special Conditions of Contract (SCC)	130
	Section X:	Contract Forms	132
D	Particular Pre	liminaries	<b>PP</b> /1
E	General Preliminaries		GP/1
F	Preambles and	d pricing notes	PN/1
G	Builders World	ks	<b>BW</b> /1
Н	Electrical Wo	rks	E/1
J	Mechanical W	Vorks	MW/1
K	Provisional Su	ums	PS/1
L	Grand Summa	ary	GS/1

## PROPOSED CONSTRUCTION OF A FISH BANDA AT MALINDI, KILIFI COUNTY

Prepared by: - Quantities and Contract Department, State Department for Public Works, Ministry of Lands, Public Works, Hous P. O. Box 30743-00100, NAIROBI.	sing & Urban Development,
by the undersigned refers to these Tende WORKS, HOUSING & URBAN DEVEI	rks entered into this day of
THE CONTRACTOR	THE PRINCIPAL SECRETARY, STATE DEPARTMENT FOR BLUE ECONOMY AND FISHERIES
Date :	Date:

#### **SPECIAL NOTES**

The Contractor is required to check the numbers of the pages of these Bills of Quantities and should he find any missing or duplicate or figures indistinct he must inform the Principal Secretary for State Department for Public Works, Head Office, Ngong Road, Nairobi at once and have the same rectified.

Should the Contractor be in doubt about the precise meaning of any item or figure for any reason whatsoever, he must inform the Principal Secretary, State Department for Public Works, Head Office in order that the correct meaning may be decided before the date for submission of tenders.

No liability will be admitted nor claim allowed in respect of errors in the Contractor's Tender due to mistakes in the specifications, which should have been rectified in the manner, described above.

#### SIGNATURE PAGE AND NOTES

# TABLE OF CONTENTS

INVI	TATION TO TENDER	V
PART	Γ 1: TENDERING PROCEDURES	1
SECT	ΓΙΟΝ Ι - INSTRUCTIONS TO TENDERERS	1
A. G	SENERAL PROVISIONS	1
1.0	Scope of tender	
2.0	Fraud and corruption	
3.0	Eligible tenderers	
4.0	Eligible goods, equipment, and services	
5.0	Tenderer's responsibilities	
В. С	CONTENTS OF TENDER DOCUMENTS	4
6.0	Sections of Tender Document	4
7.0	Clarification of Tender Document, Site Visit, Pre-tender Meeting	4
8.0	Amendment of Tender Documents	5
10.0	Language of Tender	5
11.0	Documents Comprising the Tender	5
12.0	Form of Tender and Schedules	6
13.0	Alternative Tenders	6
14.0	Tender Prices and Discounts	
15.0	Currencies of Tender and Payment	6
16.0	Documents Comprising the Technical Proposal	
17.0	Documents Establishing the Eligibility and Qualifications of The Tenderer	
18.0	Period of Validity of Tenders	
19.0	Tender Security	
20.0	Format and Signing ofTender	9
D. SU	UBMISSION AND OPENING OF TENDERS	11
21.0	Sealing and Marking of Tenders	11
22.0	Deadline for Submission of Tenders	
23.0	Late Tenders	11
24.0	Withdrawal, Substitution, and Modification of Tenders	11
25.0	Tender Opening	12
E. EV	VALUATION AND COMPARISON OF TENDERS	
26.0	Confidentiality	12
27.0	Clarification of Tenders	13
29.0	Determination of Responsiveness	13
30.0	Non-material Non-conformities	13
31.0	Arithmetical Errors	
33.0	Margin of Preference and Reservations	
34.0	Nominated Subcontractors	
35.0	Evaluation of Tenders	15
36.0	Comparison of tenders	
37.0	Abnormally low tenders and abnormally high tenders	
	Abnormally Low Tenders	
	Abnormally high tenders	
38.0	Unbalanced and/or front-loaded tenders	
39.0	Qualifications of the tenderer	
40.0	Lowest evaluated tender	
41.0	Procuring entity's right to accept any tender, and to reject any orall tenders.	16

F. AW	VARD OF CONTRACT	17
42.0	Award criteria	17
43.0	Notice of intention to enter into a contract	
44.0	Standstill Period.	
44.0	Standstill Period.	
45.0	Debriefing By The Procuring Entity	
46.0	Letter of Award	
47.0	Signing of Contract	
48.0	Performance Security	
49.0	Publication of Procurement Contract	18
50.0	Procurement related Complaint	18
SECT	TON II - TENDER DATA SHEET (TDS)	18
SECT	TON III - EVALUATION AND QUALIFICATION CRITERIA	22
1.	General Provisions	22
2.	Preliminary examination for Determination of Responsiveness	22
3.	Tender Evaluation	22
4.	Multiple Contracts	22
5.	Alternative Tenders	
6.	Margin of Preference	
7.	Post qualification and Contract Award	
8.	QUALIFICATION FORM	
SECT	ION IV –TENDERING FORMS	28
1.	FOREIGN TENDERERS 40% RULE	
2.	Form EQU: EQUIPMENT	
3.	FORM PER - 1:	
3. 4.	FORM PER - 2:	
5.	TENDERERS QUALIFICATION WITHOUT PRE-QUALIFICATION	
ОТН	ER FORMS	43
1.	FORM OF TENDER	43
	a) TENDERER'S ELIGIBILITY- CONFIDENTIALBUSINESS QUESTIONNAIRE	46
	b) CERTIFICATE OF INDEPENDENTTENDERDETERMINATION	
	c) SELF-DECLARATION FORM - SELF DECLARATION OFTHETENDERER	51
	d) APPENDIX 1 - FRAUD AND CORRUPTION	
2.	FORM OF TENDER SECURITY - DEMANDBANKGUARANTEE	56
3.	FORM OF TENDER SECURITY (TENDER BOND)	57
4.	FORM OF TENDER-SECURING DECLARATION.	58
5.	APPENDIX TO TENDER	59
CECT	TON V DILLS OF OUANTITIES	<b>(</b> 0
	ION V – BILLS OF QUANTITIES	
1.	PREAMBLES	
2.	Bill No. 1 – Preliminary Items	
3.	Bill No. 2: Work Items	
4.	Bill No. 3: Schedule of Daywork Rates - Labour	
5.	Bill No. 3: Schedule of Daywork Rates - Materials	
6.	Bill No. 3: Schedule of Daywork Rates - Contractor's Equipment	
7.	Bill No. 3: Daywork Summary	
8.	Bill No. 4: Provisional Sums	
9.	GRAND SUMMARY	72

SECTION VI - SPECIFICATIONS	73
SECTION VII - DRAWINGS	73
SECTION VIII - GENERAL CONDITIONS OF CONTRACT (GCC)	74
1. General Provisions	74
2. The Procuring Entity	80
3. The Engineer	81
4. The Contractor	83
5. Nominated Subcontractors	91
6. Staff and Labor.	92
7. Plant, Materials and Workmanship	95
8. Commencement, Delays and Suspension	97
9. Tests on Completion	100
10. Procuring Entity's Taking Over	100
11. Defects Liability	102
12. Measurement and Evaluation	
13. Variations and Adjustments	
14. Contract Price and Payment	
15. Termination by Procuring Entity	
16. Suspension and Termination by Contractor	
17. Risk and Responsibility	
18. Insurance	
19. Force Majeure	
20. Settlement of Claims and Disputes	126
Section IX - Special Conditions of Contract	130
SECTION X - CONTRACT FORMS	132
FORM No. 1 - NOTIFICATION OF INTENTIONTOAWARD	133
FORM No. 2 - NOTIFICATION OF AWARD - LETTEROFACCEPTANCE	135
FORM No. 3 – CONTRACT AGREEMENT	136
FORM No. 4 - PERFORMANCE SECURITY [Option 1 - Unconditional Demand Bank Guarantee]	137
FORM No. 5- PERFORMANCE SECURITY [Option 2 – Performance Bond]	138
FORM No. 6 – ADVANCE PAYMENT SECURITY	140
FORM No. 7 – RETENTION MONEY SECURITY	141



# TENDER DOCUMENTS FOR PROCUREMENT OF WORKS (BUILDING AND ASSOCIATED CIVIL ENGINEERING WORKS)

1) NAME AND CONTACT ADDRESSES OF PROCURING ENTITY

Name: STATE DEPARTMENT FOR BLUE ECONOMY AND FISHERIES

Address: **P.O.BOX 58187 – 00200 NAIROBI** 

Email address: ps@blueeconomy.go.ke

2) Invitation to Tender (ITT) No: ..MMBE&MA/SDBE&F/11/2023/2024

3) Tender Name: PROPOSED CONSTRUCTION OF A FISH BANDA AT MALINDI, KILIFI COUNTY

## INVITATION TO TENDER

#### PROCURING ENTITY: STATE DEPARTMENT FOR BLUE ECONOMY AND FISHERIES

**CONTRACT NAME AND DESCRIPTION:** PROPOSED CONSTRUCTION OF A FISH BANDA AT MALINDI, KILIFI COUNTY

- 1. The *PRINCIPAL SECRETARY- STATE DEPARTMENT FOR BLUE ECONOMY AND FISHERIES* invites sealed tenders for the construction of the *PROPOSED CONSTRUCTION OF A FISH BANDA AT MALINDI, KILIFI COUNTY.*
- 2. Tendering will be conducted under open competitive method National using a standardized tender document. Tendering is open to all qualified and interested Tenderers.
- 3. Qualified and interested tenderers may obtain further information and inspect the Tender Documents during office hours 0900 to 1700 hours at the address given below.
- 4. A complete set of tender documents may be obtained electronically from the Website(s) www.mibema.go.ke or public procurement information portal(tenders.go.ke). Tender documents obtained electronically will be free of charge.
- 5. Tender documents may be viewed and downloaded for free from the website *www.mibema.go.ke*. Tenderers who download the tender document must forward their particulars immediately to *ps@blueeconomy.go.ke* and *P.O.BOX 58187 00100* to facilitate any further clarification or addendum.
- 6. Tenders shall be quoted be in Kenya Shillings and shall include all taxes. Tenders shall remain valid for 126 days from the date of opening of tenders.
- 7. All Tenders must be accompanied by a *tender Security* of **Kenya Shillings 1,000,000.00**
- 8. The Tenderer shall chronologically serialize all pages of the tender documents submitted.
- 9. Completed tenders must be delivered to the address below on or before **7TH FEBRUARY,2024 AT 10.00AM**. Electronic Tenders *will not be* permitted.
- 10. Tenders will be opened immediately after the deadline date and time specified above or any dead line date and time specified later. Tenders will be publicly opened in the presence of the Tenderers' designated representatives who choose to attend at the address below.
- 11. Late tenders will be rejected.
- 12. The addresses referred to above are:

## A. Address for obtaining further information and for purchasing tender documents

- (1) STATE DEPARTMENT FOR BLUE ECONOMY AND FISHERIES.
- (2) MAJI HOUSE, 3RD FLOOR, NAIROBI COUNTY
- (3) P.O.BOX 58187 00200, NAIROBI
- (4) Email: ps@blueeconomy.go.ke.

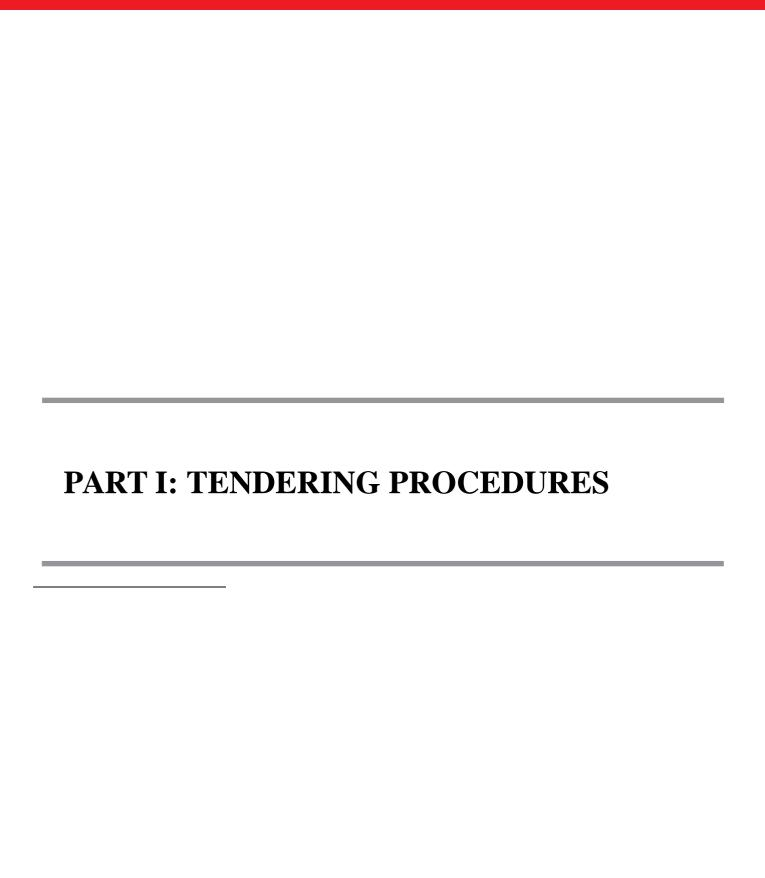
B. Address for Submission of Tende	ıders.	f Tender	of T	sion	omiss	Sul	for	ress	Add	В.
------------------------------------	--------	----------	------	------	-------	-----	-----	------	-----	----

- (1) STATE DEPARTMENT FOR BLUE ECONOMY AND FISHERIES.
- (2) MAJI HOUSE, 3RD FLOOR, NAIROBI COUNTY
- (3) P.O.BOX 58187 00200 NAIROBI

## C. Address for Opening of Tenders.

- (1) STATE DEPARTMENT FOR BLUE ECONOMY AND FISHERIES.
- (2) RAGATI ROAD, NHIF BUILDING, 14TH FLOOR, BOARDROOM

Name		
	(Official of the Procuring Entity issuing the invitation)	
Designation		
Signature		
Date		



## **SECTION I - INSTRUCTIONS TO TENDERERS**

## A GENERAL PROVISIONS

## 1.0 Scope of tender

1.1 The Procuring Entity as defined in the Appendix to Conditions of Contract invites tenders for Works Contract as described in the tender documents. The name, identification, and number of lots (contracts) of this Tender Document are specified in the TDS.

## 12 Throughout this tendering document:

- a) The term "in writing" means communicated in written form (e.g. by mail, e-mail, fax, including if specified in the TDS, distributed or received through the electronic-procurement system used by the Procuring Entity) with proof of receipt;
- b) if the context so requires, "singular" means "plural" and vice versa;
- c) "Day" means calendar day, unless otherwise specified as "Business Day". A Business Day is any day that is an official working day of the Procuring Entity. It excludes official public holidays.

## 20 Fraud and corruption

- 21 The Procuring Entity requires compliance with the provisions of the Public Procurement and Asset Disposal Act, 2015, Section 62 "Declaration not to engage in corruption". The tender submitted by a person shall include a declaration that the person shall not engage in any corrupt or fraudulent practice and a declaration that the person or his or her sub-contractors are not debarred from participating in public procurement proceedings.
- The Procuring Entity requires compliance with the provisions of the Competition Act 2010, regarding collusive practices in contracting. Any tenderer found to have engaged in collusive conduct shall be disqualified and criminal and/or civil sanctions may be imposed. To this effect, Tenders shall be required to complete and sign the "Certificate of Independent Tender Determination" annexed to the Form of Tender.
- 23 Tenderers shall permit and shall cause their agents (whether declared or not), subcontractors, sub-consultants, service providers, suppliers, and their personnel, to permit the Procuring Entity to inspect all accounts, records and other documents relating to any initial selection process, pre-qualification process, tender submission, proposal submission, and contract performance (in the case of award), and to have them audited by auditors appointed by the Procuring Entity.
- 24 Unfair Competitive Advantage Fairness and transparency in the tender process require that the firms or their Affiliates competing for a specific assignment do not derive a competitive advantage from having provided consulting services related to this tender. To that end, the Procuring Entity shall indicate in the **Data Sheet** and make available to all the firms together with this tender document all in formation that would in that respect give such firm any unfair competitive advantage over competing firms.

## 3.0 Eligible tenderers

- 3.1 A Tenderer may be a firm that is a private entity, a state-owned enterprise or institution subject to ITT 3.8, or an individual or any combination of such entities in the form of a joint venture (JV) under an existing agree mentor with the intent to enter in to such an agreement supported by a letter of intent. In the case of a joint venture, all members shall be jointly and severally liable for the execution of the entire Contract in accordance with the Contract terms. The JV shall nominate a Representative who shall have the authority to conduct all business for and on behalf of any and all the members of the JV during the tendering process and, in the event the JV is awarded the Contract, during contract execution. Members of a joint venture may not also make an individual tender, be a subcontractor in a separate tender or be part of another joint venture for the purposes of the same Tender. The maximum number of JV members shall be specified in the **TDS**.
- Public Officers of the Procuring Entity, their Spouses, Child, Parent, Brothers or Sister. Child, Parent, Brother or Sister of a Spouse, their business associates or agents and firms/organizations in which they have a substantial or controlling interest shall not be eligible to tender or be awarded a contract. Public Officers are also not allowed to participate in any procurement proceedings.
- 33 A Tenderer shall not have a conflict of interest. Any tenderer found to have a conflict of interest shall be disqualified. A tenderer may be considered to have a conflict of interest for the purpose of this tendering process, if the tenderer:

- a) Directly or indirectly controls, is controlled by or is under common control with an other tenderer;
- b) Receives or has received any director indirect subsidy from another tenderer;
- c) Has the same legal representative as an other tenderer;
- d) Has a relationship with an other tenderer, directly or through common third parties, that puts it in a position to influence the tender of an other tenderer, or influence the decisions of the Procuring Entity regarding this tendering process;
- e) Any of its affiliates participated as a consultant in the preparation of the design or technical specifications of the goods or works that are the subject of the tender;
- f) Any of its affiliates has been hired (or is proposed to be hired) by the Procuring Entity as a consultant for Contract implementation;
- g) Would be providing goods, works, or non-consulting services resulting from or directly related to consulting services for the preparation or implementation of the contract specified in this Tender Document:
- h) Has a close business or personal relationship with senior management or professional staff of the Procuring Entity who has the ability to influence the bidding process and:
  - i) Are directly or indirectly involved in the preparation of the Tender document or specifications of the Contract, and/or the Tender evaluation process of such contract; or
  - i) May be involved in the implementation or supervision of such Contract unless the conflicts temming from such relationship has been resolved in a manner acceptable to the Procuring Entity throughout the tendering process and execution of the Contract.
- 3.4 A tenderer shall not be involved in corrupt, coercive, obstructive or fraudulent practice. A tenderer that is proven to have been involved in any of these practices shall be automatically disqualified
- A Tenderer (either individually or as a JV member) shall not participate in more than one Tender, except for permitted alternative tenders. This includes participation as a subcontractor in other Tenders. Such participation shall result in the disqualification of all Tenders in which the firm is involved. Members of a joint venture may not also make an individual tender, be a sub-contractor in a separate tender or be part of another joint venture for the purposes of the same Tender. A firm that is not a tenderer or a JV member may participate as a subcontractor in more than one tender.
- 3.6 A Tenderer may have the nationality of any country, subject to the restrictions pursuant to ITT3.9. ATenderer shall be deemed to have the nationality of a country if the Tenderer is constituted, incorporated or registered in and operates in conformity with the provisions of the laws of that country, as evidenced by its articles of incorporation (or equivalent documents of constitution or association) and its registration documents, as the case may be. This criterion also shall apply to the determination of the nationality of proposed sub-contractors or sub-consultants for any part of the Contract including related Services.
- 3.7 A Tenderer that has been debarred from participating in public procurement shall be ineligible to tender or be awarded a contract. The list of debarred firms and individuals is available from the website of PPRA www.ppra.go.ke.
- 3.8 A Tenderer that is a state-owned enterprise or a public institution in Kenya may be eligible to tender and be awarded Contract(s) only if it is determined by the Procuring Entity to meet the following conditions, i.e. if it is:
  - i) A legal public entity of Government and/or public administration,
  - ii) financially autonomous and not receiving any significant subsidies or budget support from any public entity or Government, and;
  - (iii) Operating under commercial law and vested with legal rights and liabilities similar to any commercial enterprise to enable it compete with firms in the private sector on an equal basis.
- 3.9 Firms and individuals shall be ineligible if their countries of origin are:
  - (a) As a matter of law or official regulations, Kenya prohibits commercial relations with that country;
  - (b) By an act of compliance with a decision of the United Nations Security Council taken under Chapter VII of the Charter of the United Nations, Kenya prohibits any import of goods or contracting of works or services from that country, or any payments to any country, person, or entity in that country.

A tenderer shall provide such documentary evidence of eligibility satisfactory to the Procuring Entity, as the Procuring Entity shall reasonably request.

- 3.10 Foreign tenderers are required to source at least forty (40%) percent of their contract inputs (in supplies, local sub-contracts and labor) from citizen suppliers and contractors. To this end, a foreign tenderer shall provide in its tender documentary evidence that this requirement is met. Foreign tenderers not meeting this criterion will be automatically disqualified. Information required to enable the Procuring Entity determine if this condition is met shall be provided for this purpose in "SECTION III EVALUATION AND QUALIFICATION CRITERIA, Item 9".
- 3.11 Pursuant to the eligibility requirements of ITT 3.10, a tender is considered a foreign tenderer, if it is registered in Kenya and has less than 51 percent ownership by nationals of Kenya and if it does not subcontract to foreign firms or individuals more than 10 percent of the contract price, excluding provisional sums. JVs are considered as foreign tenderers if the individual member firms registered in Kenya have less 51 percent ownership by nationals of Kenya. The JV shall not subcontract to foreign firms more than 10 percent of the contract price, excluding provisional sums.
- 3.12 The National Construction Authority Act of Kenya requires that all local and foreign contractors be registered with the National Construction Authority and be issued with a Registration Certificate before they can undertake any construction works in Kenya. Registration shall not be a condition for tender, but it shall be a condition of contract award and signature. A selected tenderer shall be given opportunity to register before such award and signature of contract. Application for registration with National Construction Authority may be accessed from the website <a href="https://www.nca.go.ke">www.nca.go.ke</a>.
- 3.13 The Competition Act of Kenya requires that firms wishing to tender as Joint Venture undertakings which may prevent, distort or lessen competition in provision of services are prohibited unless they are exempt in accordance with the provisions of Section 25 of the Competition Act, 2010. JVs will be required to seek for exemption from the Competition Authority. Exemption shall not be a condition for tender, but it shall be a condition of contract award and signature. A JV tenderer shall be given opportunity to seek such exemption as a condition of award and signature of contract. Application for exemption from the Competition Authority of Kenya may be accessed from the website <a href="https://www.cak.go.ke">www.cak.go.ke</a>.
- 3.14 A Kenyan tenderer shall be eligible to tender if it provides evidence of having fulfilled his/her tax obligations by producing valid tax compliance certificate or tax exemption certificate issued by the Kenya Revenue Authority.

## 40 Eligible goods, equipment, and services

- Goods, equipment and services to be supplied under the Contract may have their origin in any country that is not ineligible under ITT 3.9. At the Procuring Entity's request, Tenderers may be required to provide evidence of the origin of Goods, equipment and services.
- 42 Any goods, works and production processes with characteristics that have been declared by the relevant national environmental protection agency or by other competent authority as harmful to human beings and to the environment shall not be eligible for procurement.

#### 5.0 Tenderer's responsibilities

- 5.1 The tenderer shall bear all costs associated with the preparation and submission of his/her tender, and the Procuring Entity will in no case be responsible or liable for those costs.
- 52 The tenderer, at the tenderer's own responsibility and risk, is encouraged to visit and examine and inspect the Site of the Works and its surroundings and obtain all information that may be necessary for preparing the tender and entering into a contract for construction of the Works. The costs of visiting the Site shall beat the tenderer's own expense.
- 53 The Tenderer and any of its personnel or agents will be granted permission by the Procuring Entity to enter upon its premises and lands for the purpose of such visit. The Tenderer shall indemnify the Procuring Entity again stall liability arising from death or personal injury, loss of or damage to property, and any other losses and expenses incurred as a result of the examination and inspection.

54 The tenderer shall provide in the Form of Tender and Qualification Information, a preliminary description of the proposed work method and schedule, including charts, as necessary or required.

#### B. CONTENTS OF TENDER DOCUMENTS

#### **60** Sections of Tender Document

61 The tender document consists of Parts 1, 2, and 3, which includes all the sections specified below, and which should be read in conjunction with any Addenda issued in accordance with ITT 10.

### **PART 1: Tendering Procedures**

Section I – Instructions to Tenderers Section II – Tender Data Sheet (TDS) Section III- Evaluation and Qualification Criteria Section IV – Tendering Forms

#### **PART 2: Works' Requirements**

Section V - Bills of Quantities Section VI - Specifications Section VII - Drawings

#### **PART 3: Conditions of Contract and Contract Forms**

Section VIII - General Conditions (GCC) Section IX - Special Conditions of Contract Section X- Contract Forms

- The Invitation to Tender Notice issued by the Procuring Entity is not part of the Contract documents.

  Unless obtained directly from the Procuring Entity, the Procuring Entity is not responsible for the completeness of the Tender document, responses to requests for clarification, the minutes of a pre-arranged site visit and those of the pre-Tender meeting (if any), or Addenda to the Tender document in accordance with ITT 10. Incase of any contradiction, documents obtained directly from the Procuring Entity shall prevail.
- 63 The Tenderer is expected to examine all instructions, forms, terms, and specifications in the Tender Document and to furnish with its Tender all information and documentation as is required by the Tender document.

## 7.0 Clarification of Tender Document, Site Visit, Pre-tender Meeting

- A Tenderer requiring any clarification of the Tender Document shall contact the Procuring Entity in writing at the Procuring Entity's address specified in the **TDS** or raise its enquiries during the pre-Tender meeting if provided for in accordance with ITT 7.2. The Procuring Entity will respond in writing to any request for clarification, provided that such request is received no later than the period specified in the **TDS** prior to the deadline for submission of tenders. The Procuring Entity shall forward copies of its response to all tenderers who have acquired the Tender documents in accordance with ITT 7.4, including a description of the inquiry but without identifying its source. If so specified in the **TDS**, the Procuring Entity shall also promptly publish its response at the web page identified in the **TDS**. Should the clarification result in changes to the essential elements of the Tender Documents, the Procuring Entity shall amend the Tender Documents following the procedure under ITT 8 and ITT 22.2.
- The Tenderer, at the Tenderer's own responsibility and risk, is encouraged to visit and examine and inspect the site(s) of the required contracts and obtain all information that may be necessary for preparing a tender. The costs of visiting the Site shall be at the Tenderer's own expense. The Procuring Entity shall specify in the **TDS** if a pre-arranged Site visit and or a pre-tender meeting will be held, when and where. The Tenderer's designated representative is invited to attend a pre-arranged site visit and a pre-tender meeting, as the case may be. The purpose of the site visit and the pre-tender meeting will be to clarify issues and to answer questions on any matter that may be raised at that stage.
- 73 The Tenderer is requested to submit any questions in writing, to reach the Procuring Entity not later than the period specified in the **TDS** before the meeting.

- 7.4 Minutes of a pre-arranged site visit and those of the pre-tender meeting, if applicable, including the text of the questions asked by Tenderers and the responses given, together with any responses prepared after the meeting, will be transmitted promptly to all Tenderers who have acquired the Tender Documents. Minutes shall not identify the source of the questions asked.
- The Procuring Entity shall al so promptly publish anonymized (*no names*) Minutes of the pre-arranged site visit and those of the pre-tender meeting at the web page identified in the **TDS**. Any modification to the Tender Documents that may become necessary as a result of the pre-arranged site visit and those of the pre-tender meeting shall be made by the Procuring Entity exclusively through the issue of an Addendum pursuant to ITT 8 and not through the minutes of the pre-Tender meeting. Non-attendance at the pre-arranged site visit and the pre-tender meeting will not be a cause for disqualification of a Tenderer.

#### **80** Amendment of Tender Documents

- **&1** At any time prior to the deadline for submission of Tenders, the Procuring Entity may amend the Tender Documents by issuing addenda.
- Any addendum issued shall be part of the Tender Documents and shall be communicated in writing to all who have obtained the Tender Documents from the Procuring Entity. The Procuring Entity shall also promptly publish the addendum on the Procuring Entity's website in accordance with ITT 7.5.
- To give Tenderers reasonable time in which to take an addendum into account in preparing their Tenders, the Procuring Entity should extend the dead line for the submission of Tenders, pursuant to ITT 22.2.

## C. PREPARATION OF TENDERS

## 9.0 Cost of Tendering

The Tenderer shall bear all costs associated with the preparation and submission of its Tender, and the Procuring Entity shall not be responsible or liable for those costs, regardless of the conduct or outcome of the tendering process.

## 10.0 Language of Tender

The Tender, as well as all correspondence and documents relating to the tender exchanged by the tenderer and the Procuring Entity, shall be written in the English Language. Supporting documents and printed literature that are part of the Tender may be in another language provided they are accompanied by an accurate and notarized translation of the relevant passages into the English Language, in which case, for purposes of interpretation of the Tender, such translation shall govern.

#### 11.0 Documents Comprising the Tender

- 11.1 The Tender shall comprise the following:
  - a) Form of Tender prepared in accordance with ITT 12;
  - b) Schedules including priced Bill of Quantities, completed in accordance with ITT 12 and ITT 14;
  - c) Tender Security or Tender-Securing Declaration, in accordance with ITT 19.1;
  - d) Alternative Tender, if permissible, in accordance with ITT 13;
  - e) *Authorization*: written confirmation authorizing the signatory of the Tender to commit the Tenderer, in accordance with ITT 20.3;
  - f) *Qualifications:* documentary evidence in accordance with ITT 17 establishing the Tenderer's qualifications to per form the Contract if its Tender is accepted;
  - g) Conformity: a technical proposal in accordance with ITT 16;
  - h) Any other document required in the **TDS**.
- In addition to the requirements under ITT 11.1, Tenders submitted by a JV shall include a copy of the Joint Venture Agreement entered into by all members. Alternatively, a letter of intent to execute a Joint Venture Agreement in the event of a successful Tender shall be signed by all members and submitted with the Tender, together with a copy of the proposed JV Agreement. Change of membership and conditions of the JV prior to contract signature will render the tender liable for disqualification.

#### 12.0 Form of Tender and Schedules

- 12.1 The Form of Tender and Schedules, including the Bill of Quantities, shall be prepared using the relevant forms furnished in Section IV, Tendering Forms. The forms must be completed with out any alterations to the text, and no substitutes shall be accepted except as provided under ITT 20.3. All blank spaces shall be filled in with the information requested. The Tenderer shall chronologically serialize all pages of the tender documents submitted.
- 12.2 The Tenderer shall furnish in the Form of Tender information on commissions and gratuities, if any, paid or to be paid to agents or any other party relating to this Tender.

#### 13. Alternative Tenders

- 13.1 Unless otherwise specified in the TDS, alternative Tenders shall not be considered.
- When alternative times for completion are explicitly invited, a statement to that effect will be included in the **TDS**, and the method of evaluating different alternative times for completion will be described in Section III, Evaluation and Qualification Criteria.
- 133 Except as provided under ITT 13.4 below, Tenderers wishing to offer technical alternatives to the requirements of the Tender Documents must first price the Procuring Entity's design as described in the Tender Documents and shall further provide all information necessary for a complete evaluation of the alternative by the Procuring Entity, including drawings, design calculations, technical specifications, breakdown of prices, and proposed construction methodology and other relevant details. Only the technical alternatives, if any, of the Tenderer with the Winning Tender conforming to the basic technical requirements shall be considered by the Procuring Entity.
- When specified in the **TDS**, Tenderers are permitted to submit alternative technical solutions for specified parts of the Works, and such parts will be identified in the **TDS**, as will the method for their evaluating, and described in Section VII, Works' Requirements.

#### 140 Tender Prices and Discounts

- 14.1 The prices and discounts (including any price reduction) quoted by the Tenderer in the Form of Tender and in the Billof Quantities shall conform to the requirements specified below.
- The Tenderer shall fill in rates and prices for all items of the Works described in the Bill of Quantities. Items against which no rate or price is entered by the Tenderer shall be deemed covered by the rates for other items in the Bill of Quantities and will not be paid for separately by the Procuring Entity. An item not listed in the priced Bill of Quantities shall be assumed to be not included in the Tender, and provided that the Tender is determined substantially responsive notwithstanding this omission, the average price of the item quoted by substantially responsive Tenderers will be added to the Tender price and the equivalent total cost of the Tender so determined will be used for price comparison.
- The price to be quoted in the Form of Tender, in accordance with ITT 12.1, shall be the total price of the Tender, including any discounts offered.
- 144 The Tenderer shall quote any discounts and the methodology for their application in the Form of Tender, in accordance with ITT 12.1.
- It will be specified in the **TDS** if the rates and prices quoted by the Tenderer are or are not subject to adjustment during the performance of the Contract in accordance with the provisions of the Conditions of Contract, except incases where the contract is subject to fluctuations and adjustments, not fixed price. In such a case, the Tenderer shall furnish the indices and weightings for the price adjustment formulae in the Schedule of Adjustment Data and the Procuring Entity may require the Tenderer to justify its proposed indices and weightings.
- Where tenders are being invited for individual lots (contracts) or for any combination of lots (packages), tenderers wishing to offer discounts for the award of more than one Contract shall specify in their Tender the price reductions applicable to each package, or alternatively, to individual Contracts within the package. Discounts shall be submitted in accordance with ITT 14.4, provided the Tenders for all lots (contracts) are opened at the sametime.

All duties, taxes, and other levies payable by the Contractor under the Contract, or for any other cause, as of the date 30 days prior to the deadline for submission of Tenders, shall be included in the rates and prices and the total Tender Price submitted by the Tenderer.

#### 15.0 Currencies of Tender and Payment

- 15.1 The currency (ies) of the Tender and the currency (ies) of payments shall be the same.
- 152 Tenderers shall quote entirely in Kenya Shillings. The unit rates and the prices shall be quoted by the Tenderer in the Bill of Quantities, entirely in Kenya shillings.
  - a) A Tenderer expecting to incur expenditures in other currencies for inputs to the Works supplied from outside Kenya (referred to as "the foreign currency requirements") shall (if so allowed in the TDS) indicate in the Appendix to Tender the percentage(s) of the Tender Price (excluding Provisional Sums), needed by the Tenderer for the payment of such foreign currency requirements, limited to no more than two foreign currencies.
  - b) The rates of exchange to be used by the Tenderer in arriving at the local currency equivalent and the percentage(s) mentioned in (a) above shall be specified by the Tenderer in the Appendix to Tender and shall be based on the exchange rate provided by the Central Bank of Kenya on the date 30 days prior to the actual date of tender opening. Such exchange rate shall apply for all foreign payments under the Contract.
- Tenderers may be required by the Procuring Entity to justify, to the Procuring Entity's satisfaction, their local and foreign currency requirements, and to substantiate that the amounts included in the unit rates and prices and shown in the Schedule of Adjustment Data in the Appendix to Tender are reasonable, in which case a detailed break down of the foreign currency requirements shall be provided by Tenderers.

## 16.0 Documents Comprising the Technical Proposal

The Tenderer shall furnish a technical proposal including a statement of work methods, equipment, personnel, schedule and any other information as stipulated in Section IV, Tender Forms, and in sufficient detail to demonstrate the adequacy of the Tenderer's proposal to meet the work's requirements and the completion time.

#### 17.0 Documents Establishing the Eligibility and Qualifications of the Tenderer

- 17.1 Tenderers shall complete the Form of Tender, included in Section IV, Tender Forms, to establish Tenderer's eligibility in accordance with ITT 4.
- In accordance with Section III, Evaluation and Qualification Criteria, to establish its qualifications to perform the Contract the Tenderer shall provide the information requested in the corresponding information sheets included in Section IV, Tender Forms.
- 173 If a margin of preference applies as specified in accordance with ITT 33.1, national tenderers, individually or in joint ventures, applying for eligibility for national preference shall supply all information required to satisfy the criteria for eligibility specified in accordance with ITT 33.1.
- 17.4 Tenderers shall be asked to provide, as part of the data for qualification, such information, including details of ownership, as shall be required to determine whether, according to the classification established by the Procuring Entity, a particular contractor or group of contractors qualifies for a margin of preference. Further the information will enable the Procuring Entity identify any actual or potential conflict of interest in relation to the procurement and/or contract management processes, or a possibility of collusion between tenderers, and thereby help to prevent any corrupt influence in relation to the procurement process or contract management.
- 175 The purpose of the information described in ITT 17.4 above overrides any claims to confidentiality which a tenderer may have. There can be no circumstances in which it would be justified for a tenderer to keep information relating to its ownership and control confidential where it is tendering to undertake public sector work and receive public sector funds. Thus, confidentiality will not be accepted by the Procuring Entity as a justification for a Tenderer's failure to disclose, or failure to provide required information on its ownership and control.
- 17.6 The Tenderer shall provide further documentary proof, information or authorizations that the Procuring Entity may request in relation to owner ship and control which in formation on any changes to the information which was provided by the tenderer under ITT 6.4. The obligations to require this information shall continue for the duration of the procurement process and contract performance and after completion of the contract, if any change to the information previously provided may reveal a conflict of interest in relation to the award or management of the contract.

- 17.7 All information provided by the tenderer pursuant to these requirements must be complete, current and accurate as at the date of provision to the Procuring Entity. In submitting the information required pursuant to these requirements, the Tenderer shall warrant that the information submitted is complete, current and accurate as at the date of submission to the Procuring Entity.
- 178 If a tenderer fails to submit the information required by these requirements, its tender will be rejected. Similarly, if the Procuring Entity is unable, after taking reasonable steps, to verify to a reasonable degree the information submitted by a tenderer pursuant to these requirements, then the tender will be rejected.
- 179 If information submitted by a tenderer pursuant to these requirements, or obtained by the Procuring Entity (whether through its own enquiries, through notification by the public or otherwise), shows any conflict of interest which could materially and improperly benefit the tenderer in relation to the procurement or contract management process, then:
  - i) If the procurement process is still ongoing, the tenderer will be dis qualified from the procurement process,
  - ii) if the contract has been awarded to that tenderer, the contract award will be set as idepending the outcome of (iii),
  - iii) the tenderer will be referred to the relevant law enforcement authorities for investigation of whether the tenderer or any other person shave committed any criminal offence.
- 17.10 If a tenderer submits information pursuant to these requirements that is incomplete, inaccurate or out-of-date, or attempts to obstruct the verification process, then the consequences ITT 17.8 will ensue unless the tenderer can show to the reasonable satisfaction of the Procuring Entity that any such act was not material, or was due to genuine error which was not attributable to the intentional act, negligence or recklessness of the tender.

## 18.0 Period of Validity of Tenders

- 18.1. Tenders shall remain valid for the Tender Validity period specified in the **TDS**. The Tender Validity period starts from the date fixed for the Tender submission deadline (as prescribed by the Procuring Entity in accordance with ITT 22). At ender valid for a shorter period shall be rejected by the Procuring Entity as non-responsive.
- 18.2 In exceptional circumstances, prior to the expiration of the Tender validity period, the Procuring Entity may request Tenderers to extend the period of validity of their Tenders. The request and the responses shall be made in writing. If a Tender Security is requested in accordance with ITT 19, it shall also be extended for thirty (30) days beyond the deadline of the extended validity period. A Tenderer may refuse the request without forfeiting its Tender security. A Tenderer granting the request shall not be required or permitted to modify its Tender.

#### 19.0 Tender Security

- 19.1 The Tenderer shall furnish as part of its Tender, either a Tender-Securing Declaration or a Tender Security as specified in the **TDS**, in original form and, in the case of a Tender Security, in the amount and currency **specified** in the **TDS**. A Tender-Securing Declaration shall use the form included in Section IV, Tender Forms.
- 192 If a Tender Security is specified pursuant to ITT 19.1, the Tender Security shall be a demand guarantee in any of the following forms at the Tenderer's option:
  - I) cash;
  - ii) a bank guarantee;
  - iii) a guarantee by an insurance company registered and licensed by the Insurance Regulatory Authority listed by the Authority;
  - (iv) a guarantee issued by a financial institution approved and licensed by the Central Bank of Kenya, from a reputable source, and an eligible country.
- 193 If an unconditional bank guarantee is issued by a bank located outside Kenya, the issuing bank shall have a correspondent bank located in Kenya to make it enforceable. The Tender Security shall be valid for thirty (30) days beyond the original validity period of the Tender, or beyond any period of extension if requested under ITT 18.2.

- 194 If a Tender Security or Tender-Securing Declaration is specified pursuant to ITT 19.1, any Tender not accompanied by a substantially responsive Tender Security or Tender-Securing Declaration shall be rejected by the Procuring Entity as non-responsive.
- If a Tender Security is specified pursuant to ITT 19.1, the Tender Security of unsuccessful Tenderers shall be returned as promptly as possible upon the successful Tenderer's signing the Contract and furnishing the Performance Security and any other documents required in the TDS. The Procuring Entity shall also promptly return the tender security to the tenderers where the procurement proceedings are terminated, all tenders were determined non-responsive or a bidder declines to extend tender validity period.
- The Tender Security of the successful Tenderer shall be returned as promptly as possible once the successful Tenderer has signed the Contract and furnished the required Performance Security, and any other documents required in the TDS.
- 19.7 The Tender Security may be forfeited or the Tender-Securing Declaration executed:
  - a) if a Tenderer withdraws its Tender during the period of Tender validity specified by the Tenderer on the Form of Tender, or any extension there to provided by the Tenderer; or
  - b) if the successful Tenderer fails to:
    - i) sign the Contract in accordance with ITT47; or
    - ii) furnish a Performance Security and if required in the TDS, and any other documents required in the TDS.
- Where tender securing declaration is executed, the Procuring Entity shall recommend to the PPRA to debar the Tenderer from participating in public procurement as provided in the law.
- The Tender Security or the Tender-Securing Declaration of a JV shall be in the name of the JV that submits the Tender. If the JV has not been legally constituted into a legally enforceable JV at the time of tendering, the Tender Security or the Tender-Securing Declaration shall be in the names of all future members as named in the letter of intent referred to in ITT 4.1 and ITT 11.2.
- **19.10** A tenderer shall not issue a tender security to guarantee itself.

#### 20.0 Format and Signing of Tender

- The Tenderer shall prepare one original of the documents comprising the Tender as described in ITT 11 and clearly mark it "ORIGINAL." Alternative Tenders, if permitted in accordance with ITT 13, shall be clearly marked "ALTERNATIVE." In addition, the Tenderer shall submit copies of the Tender, in the number specified in the **TDS** and clearly mark them "COPY." In the event of any discrepancy between the original and the copies, the original shall prevail.
- 202 Tenderers shall mark as "CONFIDENTIAL" all information in their Tenders which is confidential to their business. This may include proprietary information, trade secrets, or commercial or financially sensitive information.
- The original and all copies of the Tender shall be typed or writtenvin indelible ink and shall be signed by a person duly authorized to sign on behalf of the Tenderer. This authorization shall consist of a written confirmation as specified in the **TDS** and shall be attached to the Tender. The name and position held by each person signing the authorization must be typed or printed below the signature. All pages of the Tender where entries or amendments have been made shall be signed or initialed by the person signing the Tender.
- Incase the Tenderer is a JV, the Tender shall be signed by an authorized representative of the JV on behalf of the JV, and so as to be legally binding on all the members as evidenced by a power of attorney signed by their legally authorized representatives.
- 205 Any inter-lineation, erasures, or overwriting shall be valid only if they are signed or initialed by the person signing the Tender.

#### D. SUBMISSION AND OPENING OF TENDERS

#### 21.0 Sealing and Marking of Tenders

- The Tenderer shall deliver the Tender in a single sealed envelope, or in a single sealed package, or in a single sealed container bearing the name and Reference number of the Tender, addressed to the Procuring Entity and a warning not to open before the time and date for Tender opening date. Within the single envelope, package or container, the Tenderer shall place the following separate, sealed envelopes:
  - a) in an envelope or package or container marked "ORIGINAL", all documents comprising the Tender, as described in ITT 11; and
  - b) in a nenvelope or package or container marked "COPIES", all required copies of the Tender; and
  - c) if alternative Tenders are permitted in accordance with ITT 13, and if relevant:
    - i) in an envelope or package or container marked "ORIGINAL -ALTERNATIVE TENDER", the alternative Tender; and
    - ii) in the envelope or package or container marked "COPIES- ALTERNATIVE TENDER", all required copies of the alternative Tender.

The inner envelopes or packages or containers shall:

- a) bear the name and address of the Procuring Entity,
- b) bear the name and address of the Tenderer; and
- c) bear the name and Reference number of the Tender.
- If an envelope or package or container is not sealed and marked as required, the *Procuring Entity* will assume no responsibility for the misplacement or premature opening of the Tender. Tenders misplaced or opened prematurely will not be accepted.

#### 22.0 Deadline for Submission of Tenders

- Tenders must be received by the Procuring Entity at the address specified in the **TDS** and no later than the date and time also specified in the **TDS**. When so specified in the **TDS**, tenderers shall have the option of submitting their Tenders electronically. Tenderers submitting Tenders electronically shall follow the electronic Tender submission procedures specified in the **TDS**.
- The Procuring Entity may, at its discretion, extend the deadline for the submission of Tenders by amending the TenderDocumentsinaccordance with ITT 8, in which case all rights and obligations of the Procuring Entity and Tenderers previously subject to the deadline shall there after be subject to the deadline as extended.

#### 23.0 Late Tenders

The Procuring Entity shall not consider any Tender that arrives after the deadline for submission of tenders, in accordance with ITT 22. Any Tender received by the Procuring Entity after the deadline for submission of Tenders shall be declared late, rejected, and returned unopened to the Tenderer.

## 240 Withdrawal, Substitution, and Modification of Tenders

- A Tenderer may withdraw, substitute, or modify its Tenderafterith as been submitted by sending a written notice, duly signed by an authorized representative, and shall include a copy of the authorization in accordance with ITT 20.3, (except that withdrawal notices do not require copies). The corresponding substitution or modification of the Tender must accompany the respective written notice. All notices must be:
  - a) prepared and submitted in accordance with ITT 20 and ITT 21 (except that withdrawals notices do not require copies), and in addition, the respective envelopes shall be clearly marked "WITHDRAWAL," "SUBSTITUTION," "MODIFICATION;" and
  - b) received by the Procuring Entity prior to the deadline prescribed for submission of Tenders, in accordance with ITT 22.
- 242 Tenders requested to be withdrawn in accordance with ITT 24.1 shall be returned unopened to the Tenderers.
- No Tender may be withdrawn, substituted, or modified in the interval between the deadline for submission of Tenders and the expiration of the period of Tender validity specified by the Tenderer on the Form of Tender or any extension thereof.

### 25. Tender Opening

- Except in the cases specified in ITT 23 and ITT 24.2, the Procuring Entity shall publicly open and read out all Tenders received by the deadline, at the date, time and place specified **in the TDS**, in the presence of Tenderers' designated representatives who chooses to attend. Any specific electronic Tender opening procedures required if electronic Tendering is permitted in accordance with ITT 22.1, shall be as specified in the **TDS**.
- 252 First, envelopes marked "WITHDRAWAL" shall be opened and read out and the envelopes with the corresponding Tender shall not be opened but returned to the Tenderer. No Tender withdrawal shall be permitted unless the corresponding withdrawal notice contains a valid authorization to request the withdrawal and is read out at Tender opening.
- Next, envelopes marked "SUBSTITUTION" shall be opened and read out and exchanged with the corresponding Tender being substituted, and the substituted Tender shall not be opened, but returned to the Tenderer. No Tender substitution shall be permitted unless the corresponding substitution notice contains a valid authorization to request the substitution and is read out at Tender opening.
- Next, envelopes marked "MODIFICATION" shall be opened and read out with the corresponding Tender. No Tender modification shall be permitted unless the corresponding modification notice contains a valid authorizationtorequest the modification and is readout at Tenderopening.
- Next, all remaining envelopes shall be opened one at a time, reading out: the name of the Tenderer and whether there is a modification; the total Tender Price, per lot (contract) if applicable, including any discounts and alternative Tenders; the presence or absence of a Tender Security or Tender-Securing Declaration, if required; and any other details as the Procuring Entity may consider appropriate.
- Only Tenders, alternative Tenders and discounts that are opened and read out at Tender opening shall be considered further for evaluation. The Form of Tender and pages of the Bill of Quantities (to be decided on by the tender opening committee) are to be initialed by the members of the tender opening committee attending the opening.
- 25.7 At the Tender Opening, the Procuring Entity shall neither discuss the merits of any Tender nor reject any Tender (except for late Tenders, in accordance with ITT 23.1).
- 258 The Procuring Entity shall prepare minutes of the Tender Opening that shall include, as a minimum:
  - a) the name of the Tendere rand whether there is a withdrawal, substitution, or modification;
  - b) the Tender Price, per lot (contract) if applicable, including any discounts;
  - c) any alternative Tenders;
  - d) the presence or absence of a Tender Security, if new as required;
  - e) number of pages of each tender document submitted.
- The Tenderers' representatives who are present shall be requested to sign the minutes. The omission of a Tenderer's signature on the minutes shall not invalidate the contents and effect of the minutes. A copy of the tender opening register shall be distributed to all Tenderers.

#### E. EVALUATION AND COMPARISON OF TENDERS

## **26.** Confidentiality

- Information relating to the evaluation of Tenders and recommendation of contract award shall not be disclosed to Tenderers or any other persons not officially concerned with the Tender process until information on Intention to Award the Contract is transmitted to all Tenderers in accordance with ITT 43.
- Any effort by a Tenderer to influence the Procuring Entity in the evaluation of the Tenders or Contract award decisions may result in the rejection of its tender.
- Not withstanding ITT 26.2, from the time of tender opening to the time of contract award, if a tenderer wishes to contact the Procuring Entity on any matter related to the tendering process, it shall do so in writing.

#### **27.0** Clarification of Tenders

- To assist in the examination, evaluation, and comparison of the tenders, and qualification of the tenderers, the Procuring Entity may, at its discretion, ask any tenderer for a clarification of its tender, given a reasonable time for a response. Any clarification submitted by a tenderer that is not in response to a request by the Procuring Entity shallnot be considered. The Procuring Entity's request for clarification and the response shall be in writing. No change, including any voluntary increase or decrease, in the prices or substance of the tender shall be sought, offered, or permitted, except to confirm the correction of arithmetic errors discovered by the Procuring Entity in the evaluation of the tenders, in accordance with ITT 31.
- 272 If a tenderer does not provide clarifications of its tender by the date and time set in the Procuring Entity's request for clarification, its Tender may be rejected.

#### 28.0 Deviations, Reservations, and Omissions

- **28.1** During the evaluation of tenders, the following definitions apply:
  - a) "Deviation" is a departure from the requirements specified in the tender document;
  - b) "Reservation" is the setting of limiting conditions or withholding from complete acceptance of the requirements specified in the tender document; and
  - c) "Omission" is the failure to submit part or all of the information or documentation required in the Tender document.

## 29.0 Determination of Responsiveness

- 29.1 The Procuring Entity's determination of a Tender's responsiveness is to be based on the contents of the tender itself, as defined in ITT 11.
- A substantially responsive Tender is one that meets the requirements of the Tender document without material deviation, reservation, or omission. A material deviation, reservation, or omission is one that, if accepted, would:
  - a) Affect in any substantial way the scope, quality, or performance of the Works specified in the Contract;
  - b) limit in any substantial way, inconsistent with the tender document, the Procuring Entity's rights or the tenderer's obligations under the proposed contract;
  - c) if rectified, would unfairly affect the competitive position of other tenderers presenting substantially responsivetenders.
- 293 The Procuring Entity shall examine the technical aspects of the tender submitted in accordance with ITT 16, to confirm that all requirements of Section VII, Works' Requirements have been met without any material deviation, reservation or omission.
- 29.4 If a tender is not substantially responsive to the requirements of the tender document, it shall be rejected by the Procuring Entity and may not subsequently be made responsive by correction of the material deviation, reservation, or omission.

#### 30.0 Non-material Non-conformities

- *30.1* Provided that a tender is substantially responsive, the Procuring Entity may waive any non-conformities in the tender.
- 30.2 Provided that a Tender is substantially responsive, the Procuring Entity may request that the tenderer submit the necessary information or documentation, within a reasonable period of time, to rectify non-material non-conformities in the tender related to documentation requirements. Requesting information or documentation on such non-conformities shall not be related to any aspect of the price of the tender. Failure of the tenderer to comply with the request may result in the rejection of its tender.
- Provided that a tender is substantially responsive, the Procuring Entity shall rectify quantifiable non-material non-conformities related to the Tender Price. To this effect, the Tender Price shall be adjusted, for comparison purposes only, to reflect the price of a missing or non-conforming item or component in the manner specified in the TDS.

#### 31.0 Arithmetical Errors

- 31.1 The tender sum as submitted and read out during the tender opening shall be absolute and final and shall not be the subject of correction, adjustment or amendment in any way by any person or entity.
- 31.2 Provided that the Tender is substantially responsive, the Procuring Entity shall handle errors on the following basis:
  - a) Any error detected if considered a major deviation that affects the substance of the tender, shall lead to disqualification of the tender as non-responsive.
  - b) Any errors in the submitted tender arising from a miscalculation of unit price, quantity, subtotal and total bidpriceshallbe considered as a major deviation that affects the substance of the tender and shall lead to disqualification of the tender as non-responsive. and
  - c) if there is a discrepancy between words and figures, the amount in words shall prevail
- 313 Tenderers shall be notified of any error detected in their bid during the notification of award.

## 32.0 Conversion to Single Currency

For evaluation and comparison purposes, the currency (ies) of the Tender shall be converted into a single currency as specified in the **TDS**.

## 33.0 Margin of Preference and Reservations

- A margin of preference may be allowed only when the contract is open to international competitive tendering where foreign contractors are expected to participate in the tendering process and where the contract exceeds the value/threshold specified in the Regulations.
- 332 A margin of preference shall not be allowed unless it is specified so in the TDS.
- 333 Contracts procured on basis of international competitive tendering shall not be subject to reservations exclusive to specific groups as provided in ITT 33.4.
- Where it is intended to reserve a contract to as pecific group of businesses (these groups are Small and Medium Enterprises, Women Enterprises, Youth Enterprises and Enterprises of persons living with disability, as the case may be), and who are appropriately registered as such by the authority to be specified in the **TDS**, a procuring entity shall ensure that the invitation to tender specifically indicates that only businesses or firms belonging to the specified group are eligible to tender. No tender shall be reserved to more than one group. If not so stated in the Invitation to Tender and in the Tender documents, the invitation to tender will be open to all interested tenderers.

#### 34.0 Nominated Subcontractors

- 34.1 Unless otherwise stated in the **TDS**, the Procuring Entity does not intend to execute any specific elements of the Works by subcontractors selected/nominated by the Procuring Entity. Incase the Procuring Entity nominates a subcontractor, the subcontract agreement shall be signed by the Subcontractor and the Procuring Entity. The main contract shall specify the working arrangements between the main contractor and the nominated subcontractor.
- 34.2 Tenderers may propose sub-contracting up to the percentage of total value of contracts or the volume of works as specified in the TDS. Subcontractors proposed by the Tenderer shall be fully qualified for their parts of the Works.
- 343 Domestic subcontractor's qualifications shall not be used by the Tenderer to qualify for the Works unless their specialized parts of the Works were previously designated so by the Procuring Entity in the **TDS** as can be met by subcontractors referred to hereafter as 'Specialized Subcontractors', in which case, the qualifications of the Specialized Subcontractors proposed by the Tenderer may be added to the qualifications of the Tenderer.

#### 35. Evaluation of Tenders

35.1 The Procuring Entity shall use the criteria and methodologies listed in this ITT and Section III, Evaluation and Qualification Criteria. No other evaluation criteria or methodologies shall be permitted. By applying the criteria and methodologies the Procuring Entity shall determine the Lowest Evaluated Tender in accordance with ITT 40.

- 352 To evaluate a Tender, the Procuring Entity shall consider the following:
  - a) Price adjustment in accordance with ITT 31.1 (iii); excluding provisional sums and contingencies, if any, but including Daywork items, where priced competitively;
  - b) price adjustment due to discounts offered in accordance with ITT 14.4;
  - c) converting the amount resulting from applying (a) and (b) above, if relevant, to a single currency in accordance with ITT 32;
  - d) price adjustment due to quantifiable non material non-conformities in accordance with ITT 30.3; and
  - e) any additional evaluation factors specified in the **TDS** and Section III, Evaluation and Qualification Criteria.
- 353 The estimated effect of the price adjustment provisions of the Conditions of Contract, applied over the period of execution of the Contract, shall not be considered in Tender evaluation.
- Where the tender involves multiple lots or contracts, the tenderer will be allowed to tender for one or more lots (contracts). Each lot or contract will be evaluated in accordance with ITT 35.2. The methodology to determine the lowest evaluated tenderer or tenderers base done lot (contract) or based on a combination of lots (contracts), will be specified in Section III, Evaluation and Qualification Criteria. In the case of multiple lots or contracts, tenderer will be will be required to prepare the Eligibility and Qualification Criteria Form for each Lot.

## **36.0** Comparison of tenders

The Procuring Entity shall compare the evaluated costs of all substantially responsive Tenders established in accordance with ITT 35.2 to determine the Tender that has the lowest evaluated cost.

#### 37.0 Abnormally low tenders and abnormally high tenders

## **Abnormally Low Tenders**

- An Abnormally Low Tender is one where the Tender price, in combination with other elements of the Tender, appears so low that it raises material concerns as to the capability of the Tenderer in regards to the Tenderer's ability to perform the Contract for the offered Tender Price or that genuine competition between Tenderersis compromised.
- 372 In the event of identification of a potentially Abnormally Low Tender, the Procuring Entity shall seek written clarifications from the Tenderer, including detailed price analyses of its Tender price in relation to the subject matter of the contract, scope, proposed methodology, schedule, allocation of risks and responsibilities and any other requirements of the Tender document.
- 373 After evaluation of the price analyses, in the event that the Procuring Entity determines that the Tenderer has failed to demonstrate its capability to perform the Contract for the offered Tender Price, the Procuring Entity shall reject the Tender.

#### Abnormally high tenders

- Anabnormally high tender price is one where the tender price, in combination with other constituent elements of the Tender, appears unreasonably too high to the extent that the Procuring Entity is concerned that it (the Procuring Entity) may not be getting value for money or it may be paying too high a price for the contract compared with market prices or that genuine competition between Tenderers is compromised.
- Incase of a nab normally high price, the Procuring Entity shall make a survey of the market prices, check if the estimated cost of the contract is correct and review the Tender Documents to check if the specifications, scope of work and conditions of contract are contributory to the abnormally high tenders. The Procuring Entity may also seek written clarification from the tenderer on the reason for the high tender price. The Procuring Entity shall proceed as follows:
  - i) If the tender price is abnormally high based on wrong estimated cost of the contract, the Procuring Entity may accept or not a ccept the tender depending on the Procuring Entity's budget considerations.
  - ii) If specifications, scope of work and/or conditions of contract are contributory to the abnormally high tender prices, the Procuring Entity shall reject all tenders and may retender for the contract based on revised estimates, specifications, scope of work and conditions of contract, as the case may be.

37.6 If the Procuring Entity determines that the Tender Price is abnormally too high because genuine competition between tenderers is compromised (often due to collusion, corruption or other manipulations), the Procuring Entity shall reject all Tenders and shall institute or cause competent Government Agencies to institute an investigation on the cause of the compromise, before retendering.

#### 380 Unbalanced and/ or front-loaded tenders

- 38.1 If in the Procuring Entity's opinion, the Tender that is evaluated as the lowest evaluated price is seriously unbalanced and/or frontloaded, the Procuring Entity may require the Tenderer to provide written clarifications. Clarifications may include detailed price analyses to demonstrate the consistency of the tender prices with the scope of works, proposed methodology, schedule and any other requirements of the Tender document.
- 382 After the evaluation of the information and detailed price analyses presented by the Tenderer, the Procuring Entity may as appropriate:
  - a) accept the Tender;
  - b) require that the total amount of the Performance Security be increased at the expense of the Tenderer to a level not exceeding a 30% of the Contract Price;
  - c) agree on a payment mode that eliminates the inherent risk of the Procuring Entity paying too much for undelivered works;
  - d) reject the Tender,

#### 39.0 Qualifications of the tenderer

- 39.1 The Procuring Entity shall determine to its satisfaction whether the eligible Tenderer that is selected as having submitted the lowest evaluated cost and substantially responsive Tender, meets the qualifying criteria specified in Section III, Evaluation and Qualification Criteria.
- 39.2 The determination shall be based upon an examination of the documentary evidence of the Tenderer's qualifications submitted by the Tenderer, pursuant to ITT 17. The determination shall not take into consideration the qualifications of other firms such as the Tenderer's subsidiaries, parent entities, affiliates, subcontractors (other than Specialized Sub-contractors if permitted in the Tender document), or any other firm(s) different from the Tenderer.
- 393 An affirmative determination shall be a prerequisite for award of the Contract to the Tenderer. A negative determination shall result in disqualification of the Tender, in which event the Procuring Entity shall proceed to the Tenderer who offers a substantially responsive Tender with the next lowest evaluated price to make a similar determination of that Tenderer's qualifications to perform satisfactorily.

#### 40.0 Lowest evaluated tender

Having compared the evaluated prices of Tenders, the Procuring Entity shall determine the Lowest Evaluated Tender. The Lowest Evaluated Tender is the Tender of the Tenderer that meets the Qualification Criteria and whose Tender has been determined to be:

- a) Most responsive to the Tender document; and
- b) the lowest evaluated price.

#### 41.0 Procuring entity's right to accept any tender, and to reject any or all tenders.

The Procuring Entity reserves the right to accept or reject any Tender and to annul the Tender process and reject all Tenders at any time prior to Contract Award, without there by incurring any liability to Tenderers. Incase of annulment, all Tenders submitted and specifically, Tender securities, shall be promptly returned to the Tenderers.

#### F. AWARD OF CONTRACT

#### 42.0 Award criteria

The Procuring Entity shall award the Contract to the successful tenderer whose tender has been determined to be the Lowest Evaluated Tender.

#### 430 Notice of Intention to Enter into a Contract/Notification of Award

Upon award of the contract and Prior to the expiry of the Tender Validity Period the Procuring Entity shall issue a Notification of Intention to Enter into a Contract/Notification of award to all tenderers which shall contain, at a minimum, the following information:

- a) the name and address of the Tenderer submitting the successful tender;
- b) the Contract price of the successful tender;
- c) a statement of the reason(s) the tender of the unsuccessful tenderer to whom the letter is addressed was unsuccessful, unless the price information in (c) above already reveals the reason;
- d) the expiry date of the Standstill Period; and
- e) instruction son how to request a debriefing and/ or submit a complaint during the stand still period;

#### 44.0 Stand still Period

- **44.1** The Contract shall not be signed earlier than the expiry of a Standstill Period of 14 days to allow any dissatisfied tender to launch a complaint. Where only one Tender is submitted, the Standstill Period shall not apply.
- Where a Standstill Period applies, it shall commence when the Procuring Entity has transmitted to each Tenderer the Notification of Intention to Enter into a Contract with the successful Tenderer.

## 45.0 Debriefing by The Procuring Entity

- 45.1 On receipt of the Procuring Entity's Notification of Intention to Enter into a Contract referred to in ITT 43, an unsuccessful tenderer may make a written request to the Procuring Entity for a debriefing on specific issues or concerns regarding their tender. The Procuring Entity shall provide the debriefing within five days of receipt of the request.
- Debriefings of unsuccessful Tenderers may be done in writing or verbally. The Tenderer shall bear its own costs of attending such a debriefing meeting.

## 46.0 Letter of Award

Prior to the expiry of the Tender Validity Period and upon expiry of the Standstill Period specified in ITT 42.1, upon addressing a complaint that has been filed with in the Standstill Period, the Procuring Entity shall transmit the Letter of Award to the successful Tenderer. The letter of award shall request the successful tenderer to furnish the Performance Security within 21 days of the date of the letter.

#### 47.0 Signing of Contract

- 47.1 Upon the expiry of the fourteen days of the Notification of Intention to enter in to contract and upon the parties meeting their respective statutory requirements, the Procuring Entity shall send the successful Tenderer the Contract Agreement.
- Within fourteen (14) days of receipt of the Contract Agreement, the successful Tenderer shall sign, date, and return it to the Procuring Entity.
- 47.3 The written contract shall be entered into within the period specified in the notification of award and before expiry of the tender validity period.

#### **48.0** Performance Security

48.1 Within twenty-one (21) days of the receipt of the Letter of Award from the Procuring Entity, the successful Tenderer shall furnish the Performance Security and, any other documents required in the TDS, in accordance with the General Conditions of Contract, subject to ITT 38.2 (b), using the Performance Security and other Forms included in Section X, Contract Forms, or another form acceptable to the Procuring Entity. A foreign institution providing a bank guarantee shall have a correspondent financial institution located in Kenya, unless the Procuring Entity has agreed in writing that a correspondent bank is not required.

- **48.2** Failure of the successful Tenderer to submit the above-mentioned Performance Security and other documents required in the **TDS** or sign the Contract shall constitute sufficient grounds for the annulment of the award and forfeiture of the Tender Security. In that event the Procuring Entity may award the Contract to the Tenderer offering the next Best Evaluated Tender.
- Performance security shall not be required for contracts estimated to cost less than the amount specified in the Regulations.

#### 49.0 Publication of Procurement Contract

Within fourteen days after signing the contract, the Procuring Entity shall publish the awarded contract at its notice boards and websites; and on the Website of the Authority. At the minimum, the notice shall contain the following information:

- a) name and address of the Procuring Entity;
- b) name and reference number of the contract being awarded, a summary of its scope and the selection method used;
- c) the name of the successful Tenderer, the final total contract price, the contract duration;
- d) dates of signature, commencement and completion of contract;
- e) names of all Tenderers that submitted Tenders, and their Tender prices as readout at Tender opening.

## **50.0** Procurement related Complaint

The procedures for making Procurement-related Complaints are as specified in the **TDS**.

## **SECTION II - TENDER DATA SHEET**

The following specific data shall complement, supplement, or amend the provisions in the Instruction to Tenderers (ITT). Whenever there is a conflict, the conditions hererin shall prevail over those in ITT

A. GENER	AL
	The name of the Contract is: PROPOSED CONSTRUCTION OF A FISH BANDA AT MALINDI, KILIFI COUNTY  The reference number of the contract is: W.P.ITEM NO.D116 CO/KLF/1802 JOB NO.10473A
ITT 1.1	TENDER NO: MMBE&MA/SDBE&F/11/2023-2024  The number and identification of Lots (contracts) comprising this tender are: <i>Not applicable</i>
ITT 2.4	The information made available on competeing firms is as follows:  As contained in this tender document.
ITT 2.4	The firms that provided consultancy services for the contract being tendered for are:  STATE DEPARTMENT FOR PUBLIC WORKS, P.O.BOX 30743-00100 NAIROBI
ITT 3.1	The maximum number of members in a Joint Venture (JV) shall be: <i>Not Applicable</i>

B. Contents	s of Tender Document
2. Sometines	(i) The Tenderer will submit any request for clarifications in writing at the Address:
ITT 7.1	Head of Supply Chain Management
111 /.1	MAJI HOUSE, 3RD FLOOR, NAIROBI COUNTY
	Email: ps@blueeconomy.go.ke.
	To reach the Procuring Entity not later than 2nd February, 2024 close of
	business.
	(ii) The Procuring Entity shall publish its response at the website <u>www.mibema.go.ke</u>
ITT 7.2	A pre-arranged pretender site visit <i>shall</i> take place at the following date, time and place:
	N/A
ITT 7.3	The Tenderer will submit any questions in writing, to reach the Procuring Entity not later than <u>as indicated in the tender advertisement</u> before the meeting. N/A
ITT 7.5	The Procuring Entity's website where Minutes of the pre-Tender meeting and the pre-arranged pretender will be published is: N/A
ITT 9.1	For Clarification of Tender purposes, for obtaining further information and for purchasing tender documents, the Procuring Entity's address is:
	Head of Supply Chain Management
	MAJI HOUSE, 3RD FLOOR, NAIROBI COUNTY
	P.O.BOX 58187 – 00200 NAIROBI
	Email: ps@blueeconomy.go.ke
C. Preparat	ion of Tenders
ITT 11.1	The Tenderer shall submit the following additional documents in its Tender:
(h)	As listed under Section III-Evaluation and Qualification Criteria under the heading: <i>Preliminary Examination for Determination of Responsiveness</i>
ITT 13.1	Alternative Tenders <i>shall not</i> be considered.
ITT 13.2	Alternative times for completion <i>shall not be</i> permitted.
ITT 13.4	Alternative technical solutions shall be permitted for the following parts of the Works: <i>Not applicable</i>
ITT 14.5	The prices quoted by the Tenderer shall be: <i>Fixed</i>
ITT 15.2 (a)	Foreign currency requirements <i>not allowed</i> .
ITT 18.1	The Tender validity period shall be_126 days.

ITT 18.3	(a) The Number of days beyond the expiry of the initial tender validity period will be <u>30</u> days.	
	(b) The Tender price shall be adjusted by the following percentages of the tender price:	
	(i) By (Not applicable) % the local currency portion of the Contract price adjusted to reflect local inflation during the period of extension, and	
	(ii) By (Not applicable) % the foreign currency portion of the Contract price adjusted to reflect the international inflation during the period of extension.	
ITT 19.1	Tender shall provide a Tender Security. The type of Tender security the amount of <b>Ksh</b> 1,000,000.00	
ITT 20.1	In addition to the original of the Tender, the number of copies is: One (1No)	
ITT 20.3	The written confirmation of authorization to sign on behalf of the Tenderer shall consist of <i>proof of Power of Attorney</i>	
D. Submiss	sion and Opening of Tenders	
ITT 22.1	(A) For <u>Tender submission purposes</u> only, the Procuring Entity's address is:	
	STATE DEPARTMENT FOR BLUE ECONOMY AND FISHERIES.	
	Head of Supply Chain Management MAJI HOUSE, 3RD FLOOR, NAIROBI COUNTY	
	P.O.BOX 58187 – 00200 NAIROBI	
	Tenders <b>shall not submit</b> tenders electronically.	
ITT 25.1	The Tender opening shall take place at the time and the address for Opening of Tenders Provided below:	
	RAGATI ROAD	
	NHIF BUILDING, 14TH FLOOR BOARDROOM	
	Date and time of tender opening: (As indicated in tender advertisement)	
ITT 25.1	If Tenderers are allowed to submit Tenders electronically, they shall follow the electronic tender submission procedures specified below:  Not Applicable	
E. Evaluati	on, and Comparison of Tenders	
ITT 30.3	The adjustment shall be based on the <i>average</i> price of the item or component as quoted in other substantially responsive Tenders. If the price of the item or component cannot be derived from the price of other substantially responsive Tenders, the Procuring Entity shall use its best estimate.	
	The currency that shall be used for Tender evaluation and comparison purposes only to convert at the selling exchange rate all Tender prices expressed in various currencies into a single currency is: <i>Kenya Shillings</i>	
ITT 32	The source of exchange rate shall be: <b>The Central bank of Kenya</b> (mean rate)	
	The date for the exchange rate shall be: the deadline date for Submission of the Tenders.	
ITT 33.2	A margin of preference <i>shall not</i> apply.	

ITT 33.4	The invitation to tender is extended to the following group that qualify for Reservations <i>Not applicable</i>		
ITT 34.1	At this time, the Procuring Entity <i>does not intend to</i> execute certain specific parts of the Works by subcontractors selected in advance.		
ITT 34.2	Contractor's may propose subcontracting: Maximum percentage of subcontracting permitted is: 10 % of the total contract amount. Tenderers planning to subcontract more than 10% of total volume of work shall specify, in the Form of Tender, the activity (ies) or parts of the Works to be subcontracted along with complete details of the subcontractors and their qualification and experience.		
ITT 34.3	The parts of the Works for which the Procuring Entity permits Tenderers to propose Specialized Subcontractors are designated as follows:  1. Mechanical Installation Works		
	2. Electrical Installation Works		
	For the above-designated parts of the Works that may require Specialized Subcontractors, the relevant qualifications of the proposed Specialized Subcontractors will be added to the qualifications of the Tenderer for the purpose of evaluation.		
ITT 35.2 (e)	Additional requirements apply. These are detailed in the evaluation criteria in <b>Section III</b> , <b>Evaluation and Qualification Criteria</b>		
ITT 48.1	Other documents required in addition to the Performance Security are:  1. Program of Works / Progress Chart  2. Insurances (Contractors All Risk & WIBA)		
ITT 50	The procedures for making a Procurement-related Complaint are detailed in the "Notice of Intention to Award the Contract" herein and are also available from the PPRA Website <a href="www.ppra.go.ke">www.ppra.go.ke</a> or email <a href="mailto:complaints@ppra.go.ke">complaints@ppra.go.ke</a> .		
	If a Tenderer wishes to make a Procurement-related Complaint, the Tenderer should submit its complaint following these procedures, in writing (by the quickest means available, that is either by hand delivery or email to:		
	For the attention: PRINCIPAL SECRETARY		
	Procuring Entity: STATE DEPARTMENT FOR BLUE ECONOMY AND FISHERIES		
	Email address: ps@blueeconomy.go.ke		
	In summary, a Procurement-related Complaint may challenge any of the following (among others):		
	(i) the terms of the Tender Documents; and		
	(ii) the Procuring Entity's decision to award the contract.		

## SECTION III - EVALUATION AND QUALIFICATION CRITERIA

#### 1.0 GENERAL PROVISIONS

- This section contains the criteria that the Employer shall use to evaluate tender and qualify tenderers. No other factors, methods or criteria shall be used other than specified in this tender document. The Tenderer shall provide all the information requested in the forms included in Section IV, Tendering Forms. The Procuring Entity shall use the Standard Tender Evaluation Document for Goods and Works for evaluating Tenders.
- Wherever a Tenderer is required to state a monetary amount, Tenderers should indicate the Kenya Shilling equivalent using the rate of exchange determined as follows:
  - a) For construction turnover or financial data required for each year Exchange rate prevailing on the last day of the respective calendar year (in which the amounts for that year is to be converted) was originally established.
  - b) Value of single contract Exchange rate prevailing on the date of the contract signature.
  - (c) Exchange rates shall be taken from the publicly available source identified in the ITT 14.3. Any error in determining the exchange rates in the Tender may be corrected by the Procuring Entity.

#### 12 EVALUATION AND CONTRACT AWARD CRITERIA

The Procuring Entity shall use the criteria and methodologies listed in this Section to evaluate tenders and arrive at the Lowest Evaluated Tender. The tender that (i) meets the qualification criteria, (ii) has been determined to be substantially responsive to the Tender Documents, and (iii) is determined to have the Lowest Evaluated Tender price shall be selected for award of contract.

#### 2.0 PRELIMINARY EXAMINATION FOR DETERMINATION OF RESPONSIVENESS

## Preliminary examination for Determination of Responsiveness

The Procuring Entity will start by examining all tenders to ensure they meet in all respects the eligibility criteria and other mandatory requirements in the ITT, and that the tender is complete in all aspects in meeting the requirements provided for in the preliminary evaluation criteria outlined below. The Standard Tender Evaluation Report Document for Goods and Works for evaluating Tenders provides very clear guide on how to deal with review of these requirements. Tenders that do not pass the Preliminary Examination will be considered non-responsive and will not be considered further.

## PRELIMINARY EVALUATION

S/No	PRELIMINARY EVALUATION CRITERIA / MANDATORY REQUIREMENTS
MR1	Dully filled and signed form of tender prepared in accordance with ITT 12
MR2	Dully filled Schedules including priced Bill of Quantities, completed in accordance with ITT 12 and ITT 14;
MR3	Provide proof of registration with the National Construction Authority (NCA) category 1-3 under
	builders works with current annual contractors practicing license.
	Must submit <b>one original</b> copy of the Tender Document and <b>one copy</b> . Submission of Original and Copy (all
MR4	Volumes) in the format required by the procuring entity and all the tender document (all volumes) to be <b>TAPE</b>
	BOUND
MR5	Properly tape bound (perfect cover, hard cover or case bound), paginated, serialized tender document (each
	page of the tender submission must have a number and the numbers must be in chronological order). <b>For</b>
	pagination, Arabic Numerals shall be used, i.e. 1,2,3,4,5,6,7,8,9,10n (n being the last numerical page of
	the tender document)
MR6	Tender Security in accordance with ITT 19.1; of Bank Guarantee from a bank by Public Procurement Regulatory
	Authority (PPRA) or insurance company approved by Insurance Regulatory Authority (IRA) in the amount of
	<b>Kenya shillings 1,000,000.00.</b> The tender security shall be as per the form included in Section IV, Tender
	Forms.
MR7	Provide proof of power of attorney (of tender signatory if not director of the company/ partner, signed and
	stamped by Commissioner of Oaths)

MR8	Valid Copy of Certificate of Incorporation/ Registration. (Certified by a Commissioner of Oaths)		
MR9	Valid Current Tax Compliance Certificate		
MR10	Dully filled, signed and stamped Confidential Business Questionnaire		
MR11	Valid Copy of Current Single Business permit		
MR12	Submission of valid CR12 form showing the list of directors /shareholding (issued within the last 12months) or		
	National Identity Card(s) for Sole Proprietorship/ Partnership		
MR13	Letter of authority to seek references from the Tenderer's bankers.		
MR14	Must fill and submit the Certificate of Independent Tender Determination in the format provided		
MR15	Must fill and submit the Self-declaration form that the person/tenderer is not debarred in the matter of the Public		
	Procurement and Asset Disposal Act 2015 in the format provided - Form SD1.		
MR16	Must fill and submit the Self-declaration that the person/tenderer will not engage in any corrupt or fraudulent		
	practice in the format provided - Form SD2		
MR17	Must fill and submit Declaration and Commitment to The Code of Ethics in the format provided		
MR18	Submit certified copies of audited accounts (Signed by the company Director(s) and Auditors who are Certified		
	Public Accountants registered with Institute of Certified Public Accountants of Kenya (ICPAK)) for the last		
	three (3) years (2021,2022 and 2023) (Certified by a Commissioner of Oaths)		
MR19	Domestic Contractor's Agreement (witnessed by a notaries agent)- A duly signed and stamped Pre-Contract		
	Agreement not earlier than 3 months between the Main Contractor and the Electrical works, & Mechanical		
	Works Sub contractors stating that if the main contractor is awarded the contract, he shall work with the firms as		
	their domestic sub-contractors		
	(Not necessary if the Main Contractor is also registered for specialist works)		

**Note**: bidders who do not satisfy any of the above requirements shall be considered non-Responsive and their tenders will not be evaluated further.

Preliminary evaluation criteria for the proposed specialist works listed under ITT 34.3 to be as contained in the following Bills:

- Electrical Installation Works
- Mechanical Installation Works

## 30 TENDER EVALUATION (ITT 35)

In addition to the criteria listed in ITT 35.2 (a) - (d) the following criteria shall apply if permitted under ITT 35.2(e):

- a) Technical evaluation
- b) Financial evaluation
- c) Due diligence and recommendation for Award

**TECHNICAL EVALUATION – Qualification Form** 

tem No.	Qualification Subject	Qualification Requirement	Document To be Completed by Tenderer	For Procuring Entity's Use (Qualification met or Not Met)
	1. ELIGIBILITY		<u> </u>	<u> </u>
1.1	Nationality	Nationality in accordance with ITT 3.6	Forms ELI - 1.1 and 1.2, with attachments	
1.2	Tax Obligations for Kenyan Tenderers	Has produced a current tax clearance certificate or tax exemption certificate issued by Kenya Revenue Authority in accordance with ITT 3.14.	Attachment	
1.3	Conflict of Interest	No conflicts of interest in accordance with ITT 3.3	Form of Tender	
1.4	PPRA Eligibility	Not having been declared ineligible by the PPRA as described in ITT 3.7	Form of Tender	
1.5	State- owned Enterprise	Meets conditions of ITT 3.8	Forms ELI - 1.1 and 1.2, with attachments	
1.6	Goods, equipment and services to be supplied under the contract	To have their origin in any country that is not determined ineligible under ITT 4.1	Forms ELI - 1.1 and 1.2, with attachments	
	2. HISTORICAL CONTRACT	NON-PERFORMANCE	<u>I</u>	<u>I</u>
2.1	History of Non- Performing Contracts	Non-performance of a contract did not occur as a result of contractor default since 1 <sup>st</sup> January 2020.	Form CON-2	
2.2	Suspension Based on Execution of Tender/Proposal Securing Declaration by the Procuring Entity	Not under suspension based on-execution of a Tender/Proposal Securing Declaration pursuant to ITT 19.9	Form of Tender	
2.3	Pending Litigation	Tender's financial position and prospective long-term profitability still sound according to criteria established in 3.1 and assuming that all pending litigation will NOT be resolved against the Tenderer.	Form CON - 2	
2.4	Litigation History	No consistent history of court/arbitral award decisions against the tenderer since 1st January 2021	Form CON - 2; attach affidav signed and stamped by an adv	

<sup>1.</sup> Non performance, as decided by the Employer, shall include all contracts where (a) nonperformance was not challenged by the contractor, including through referral to the dispute resolution mechanism under the respective contract, and (b) contracts that were so challenged but fully settled against the contractor. Non performance shall not include contracts where Employers decision was overruled by the dispute resolution mechanism. Non performance must be based on all information on fully settled disputes or litigation, i.e. dispute or litigation that has been resolved in accordance with the dispute resolution mechanism under the respective contract and where all appeal instances available to the Bidder have been exhausted.

<sup>2.</sup> This requirement also applies to contracts executed by the Bidder as JV member.

Qualification form cont'd

Item No.	Qualification Subject	Qualification Requirement	Document To be Completed by Tenderer	For Procuring Entity's Use (Qualification met or Not Met)		
	3. FINANCIAL SITUATION	3. FINANCIAL SITUATION AND PERFORMACE				
3.1	Financial Capabilities	The Tenderer shall submit the audited balance sheets or, if not required by the laws of the Tenderer's country, other financial statements acceptable to the Procuring Entity, for the last three (3) years shall be submitted and must demonstrate the current soundness of the Tenderer's financial position and indicate its prospective long-term profitability.	Form FIN - 3.1, with attachments			
3.2	Average Annual Construction Turnover	The Tenderer shall demonstrate that it has a minimum average annual construction turnover of Kenya Shillings 90,000,000.00, equivalent calculated as total certified payments received for contracts in progress and/or completed within the last 3 years, divided by 3 years	Form FIN - 3.2 with attachments			
3.3	Financial Resources	The Tenderers shall demonstrate, to the satisfaction of the Procuring Entity, that it has adequate sources of finance, or has available, liquid assets, unencumbered real assets, lines of credit, and other financial means (independent of any contractual advance payment) to meet the cash flow requirements estimated as Kenya Shillings 10,000,000.00 for works the subject contract(s) net of the Tenderer's other commitments.	Form FIN - 3.3 with attachments			
3.4	Current Contract Commitments / Works in Progress	Tenderers and each member to a JV should provide information on their current commitments on all contracts that have been awarded, or for which a letter of intent or acceptance has been received, or for contracts approaching completion, but for which an unqualified, full completion certificate has yet to be issued.  (Tenderer to attach evidence such as copies of letter of award, Signed contract and copies of interim payment certificates)	Form FIN - 3.4 with attachments			

Qualification form Cont'd

Item No.	Qualification Subject	Qualification Requirement	Document To be Completed by Tenderer	For Procuring Entity's Use (Qualification met or Not Met)
	4. EXPERIENCE			
4.1	General Construction Experience	Experience under construction contracts in the role of prime contractor, JV member, sub-contractor, or management contractor for at least the last 3 years, starting 1st January 2021	4. Form EXP - 4.1 Experience	
4.2 (a)	Specific Construction & Contract Management Experience	A minimum number of 3 similar contracts <sup>1</sup> specified below that have been satisfactorily and substantially completed as a prime contractor, joint venture member, management contractor or sub-contractor between 1st January 2021 and tender submission deadline i.e.  Three (3) contracts, each of minimum value Kenya shillings 50,000,000.00 equivalent.	Form EXP 4.2(a)	
		Bidders shall attach copies of the following:  a) Letters of Award or, b) Signed Contract and Completion Certificate for the respective projects. or c) If project is ongoing it must be at least 80% complete. Bidder to attach copies of interim payment certificates		

- 1. The similarity shall be based on the physical size, complexity, methods/technology and/or other characteristics described in the Bills of Quantities and Drawings. Summation of number of small value contracts (less than the value specified under requirement) to meet the overall requirement will not be accepted.
- 2. Substantial completion shall be based on 80% or more works completed under the contract.
- 3. For contracts under which the Bidder participated as a joint venture member or sub-contractor, only the Bidder's share, by value, shall be considered to meet this requirement.
- 4. In the case of JV, the value of contracts completed by its members shall not be aggregated to determine whether the requirement of the minimum value of a single contract has been met. Instead, each contract performed by each member shall satisfy the minimum value of a single contract as required for single entity. In determining whether the JV meets the requirement of total number of contracts, only the number of contracts completed by all members each of value equal or more than the minimum value required shall be aggregated.

Qualification form Cont'd

Item No.	Qualification Subject	Qualification Requirement	Document To be Completed by Tenderer	For Procuring Entity's Use (Qualification met or Not Met)
	5. Equipment		1	1
5.1	5. Equipment  Contractors key equipment	Show evidence of ownership/access to essential construction machinery, equipment and plant.  Notes  If the equipment is owned, must provide CLEAR copies of logbook or proof of ownership.  If equipment is hired or leased Provide a commitment letter from the lessor of the equipment addressed to the PRINCIPAL SECRETARY—STATE DEPARTMENT FOR BLUE ECONOMY AND FISHERIES indicating that the lessor shall avail the equipment upon award of the tender and submit a copy of a written agreement to lease between lessee and lessor indicating list of equipment and their corresponding copies of log books or proof of ownership by lessor;  The equipment listed shall be available on site when required  a) Relevant Transport  - 2No Pick-ups - 2No Tippers/Lorry Trucks  b) Relevant Tools and Equipment  - 1no. Excavator  - 1no. Concrete Mixer - 1no. Hoist - 1no. Concrete Pump	Form EQU: Equipment	

Item No.	Qualification Subject	Qualification Requirement	Completed by Tenderer	For Procuring Entity's Use (Qualification met or Not Met)
1100	6. Key Personnel	1	compressed by Tentacres	(2)
6.1	Contractor's Representative and Key Personnel	<ol> <li>a) Project Manager         Minimum qualifications and technical experience</li> <li>Bachelor's degree in architecture, Quantity Surveying, or Construction Management.</li> <li>Registered Professional with the respective registration bodies Board of Registration of Architects and Quantity Surveyors (BORAQS) with a valid practicing license or a Construction Manager who is a professional member of Association of Construction Managers of Kenya (ACMK) and/or Association of Kenya (AAK)- Construction Project Managers Chapter and/or Institution of Construction Project Managers of Kenya (ICPMK) with current membership certificate.</li> <li>General Experience –15 years.</li> <li>Specific experience in Construction of building works – 10 years.</li> <li>Site Agent Minimum qualifications and technical experience</li> <li>Higher Dialogs in Publisher Construction are surjected.</li> </ol>	Form PER -1 & Form PER -2	
		<ol> <li>Higher Diploma in Building Construction or equivalent.</li> <li>Specific experience in Construction of building works – 8 years.</li> <li>Foreman         <ul> <li>Minimum qualifications and technical experience</li> </ul> </li> <li>Certificate- Building Construction, Electrical, or Mechanical</li> <li>Experience – 8 years</li> <li>Occupational Health and Safety Personnel         <ul> <li>Qualifications and technical experience</li> </ul> </li> <li>Certificate- Occupational Safety and Health</li> <li>Experience – 5 years</li> <li>Note: Certified copies national Identity Cards and certificates to be provided as evidence.</li> </ol>		

Note: Bidders who do not satisfy any of the above qualification requirements shall be considered non-Responsive and their tenders will not be evaluated further

#### **FINANCIAL EVALUATION**

Upon completion of the technical evaluation a detailed financial evaluation shall follow. The evaluation shall be in the following **three stages:** 

- a) Determination of Arithmetic errors
- b) Comparison of Rates; and
- c) Consistency of the Rates.

#### DUE DILIGENCE AND RECOMMENDATION FOR AWARD

Particulars of The Client, STATE DEPARTMENT FOR BLUE ECONOMY AND FISHERIES, may post qualification: inspect the premises and under due diligence to seek further clarification/confirmation if

inspect the premises and under due diligence to seek further clarification/confirmation if necessary, to confirm authenticity /compliance of any condition of the tender /qualifications of the tenderer in line with Section 83 of the Public Procurement and Asset

Disposal Act, 2015

Award Criteria: The firm achieving the lowest evaluated price will be awarded the contract in line with

Section 86 and Section 155(4) of the Public Procurement and Disposal Act,2015

## **SECTION IV - TENDERING FORMS**

## **QUALIFICATION FORMS**

## 1. FOREIGN TENDERERS 40%RULE

Pursuant to ITT 3.9, a foreign tenderer must complete this form to demonstrate that the tender fulfils this condition.

ITEM	Description of work item	Description of location of source	COST IN K.Shillings	Comments, If any	
A	LOCAL LABOR				
1					
2					
3					
4					
5					
В	SUB CONTRACTS FRO	OM LOCAL SOURCES			
1					
2					
3					
4					
5					
С	LOCAL MATERIALS				
1					
2					
3					
4					
5					
D	USE OF LOCAL PLAN	Γ AND EQUIPMENT			
1					
2					
3					
4					
5					
Е	ADD ANY OTHER ITEM				
1					
2					
3					
4					
5					
6					
	TOTAL COST OF LOCAL CONTENT				
	PERCENTAGE OF	CONTRACT PRICE			

#### 2. FORM EQU: EQUIPMENT

The Tenderer shall provide adequate information to demonstrate clearly that it has the capability to meet the requirements for the key equipment listed in Section III, Evaluation and Qualification Criteria. A separate Form shall be prepared for each item of equipment listed, or fo ralternative equipment proposed by the Tenderer.

Item of equipa	ment			
Equipment information	Name of manufacturer	Model and power rating		
	Capacity	Year of manufacture		
Current	Current location			
	Indicate source of the equipment  ☐ Owned ☐ Rented ☐ Leased	☐ Specially manufactured		
	Omit the following information for equipment owned by the Tenderer.			
Owner	Name of owner			
	Address of owner			
	Telephone	Contact name and title		
	Fax	Telex		
Agreements	Details of rental / lease / manufacture agreements specific to the project			

#### 3. <u>FORM PER -1</u>

#### **Contractor's Representative and Key Personnel Schedule**

Tenderers should provide the names and details of the suitably qualified Contractor's Representative and Key Personnel to perform the Contract. The data on their experience should be supplied using the Form PER-2 below for each candidate.

#### **Contractor' Representative and Key Personnel**

1.	Title of position: Contractor's Representative			
	Name of candidate:			
	Duration of	[insert the whole period (start and end dates) for which this position		
	appointment:	will be engaged]		
	Time	[insert the number of days/week/months/ that has been scheduled for		
	commitment: for	this position]		
	this position:			
1	Expected time	[insert the expected time schedule for this position (e.g. attach high		
	schedule for this	[level Gantt chart]		
	position:			
2.	Title of position: /	]		
	Name of candidate	:		
	Duration of	[insert the whole period (start and end dates) for which this position		
	appointment:	will be engaged]		
	Time	[insert the number of days/week/months/ that has been scheduled for		
	commitment: for	this position]		
	this position:	I J		
	Expected time	[insert the expected time schedule for this position (e.g. attach high		
	schedule for this	[level Gantt chart]		
	position:			
3.	Title of position: /			
	Name of candidate	:		
	Duration of	[insert the whole period (start and end dates) for which this position		
	appointment:	will be engaged]		
	Time	[insert the number of days/week/months/ that has been scheduled for		
	commitment: for	this position]		
	this position:			
	Expected time	[insert the expected time schedule for this position (e.g. attach high		
	schedule for this	level Gantt chart]		
	position:			
4.	Title of position: /			
	Name of candidate	;		
	<b>Duration of</b>	[insert the whole period (start and end dates) for which this position		
	appointment:	will be engaged]		
	Time	[insert the number of days/week/months/ that has been scheduled for		
	commitment: for	this position]		
	this position:			
	Expected time	[insert the expected time schedule for this position (e.g. attach high		
	schedule for this	level Gantt chart]		
-	position:	444.7		
5.	Title of position: [in sert title]			
	Name of candidate			
	Duration of	[insert the whole period (start and end dates) for which this position		
	appointment:	will be engaged]  [insert the number of development by that has been selected for		
	Time	[insert the number of days/week/months/ that has been scheduled for		
	commitment: for this position:	this position]		
	Expected time	[insert the expected time schedule for this position (e.g. attach high		
	schedule for this	[insert the expected time senedate for this position (e.g. diden high level Gantt chart]		
	position:			
	1-			

#### 4. **FORM PER - 2:**

Resume and Declaration - Contractor's Representative and Key Personnel.

Name of Tenderer					
Position[#1]:[ti	tle of position from Form PER-1]				
Personnel information	Name: Date of birth:				
	Address:	E-mail:			
	Professional qualifications:				
	Academic qualifications:				
	Language proficiency: [language and levels of speaking, reading and writing skills]				
Details	Address of Procuring Entity:				
	Telephone:	Contact (manager / personnel officer):			
	Fax:				
	Jobtitle:	Years with present Procuring Entity:			

Summarize professional experience in reverse chronological order. Indicate particular technical and managerial experience relevant to the project.

Project	Role	Duration of involvement	Relevant experience
[main project details]	[role and responsibilities on the project]	[time in role]	[describe the experience relevant to this position]

#### **Declaration**

I, the undersigned [insert either "Contractor's Representative" or "Key Personnel" as applicable], certify that to the best of my knowledge and belief, the information contained in this Form PER-2 correctly describes myself, my qualifications and myexperience.

I confirm that I am available as certified in the following table and throughout the expected time schedule for this position as provided in the Tender:

Commitment	Details
Commitment to duration of contract:	[insert period (start and end dates) for which this Contractor's Representative or Key Personnel is available to work on this contract]
Time commitment:	[insert period (start and end dates) for which this Contractor's Representative or Key Personnel is available to work on this contract]

I understand that any misrepresentation or omission in this Form may:

- a) be taken into consideration during Tender evaluation;
- b) result in my disqualification from participating in the Tender;
- c) result in my dismissal from the contract.

Name of Contractor's Representative or Key Personnel: [insert name]
Signature:
Date: (day month year):
Counter signature of authorized representative of the Tenderer:
Signature:
Date: (day month year):

## 5. TENDERERS QUALIFICATION WITHOUT PREQUALIFICATION

To establish its qualifications to perform the contract in accordance with Section III, Evaluation and Qualification Criteria the Tenderer shall provide the information requested in the corresponding Information Sheets included hereunder.

#### 51 FORM ELI -1.1

Tenderer Information Form
Date:
ITT No. andtitle:
Tenderer's name
In case of Joint Venture (JV), name of each member:
Tenderer's actual or intended country of registration:  [indicate country of Constitution]
Tenderer's actual or intended year of incorporation:
Tenderer's legal address [in country of registration]:
Tenderer's authorized representative information Name: Address: Telephone/Fax numbers: E-mail address:
1. Attached are copies of original documents of
<ul> <li>□ Articles of Incorporation (or equivalent documents of constitution or association), and/or documents of registration of the legal entity named above, in accordance with ITT 3.6</li> <li>□ In case of JV, letter of intent to form JV or JV agreement, in accordance with ITT 3.5</li> <li>□ In case of state-owned enterprise or institution, in accordance with ITT 3.8, documents establishing:         <ul> <li>Legal and financial autonomy</li> <li>Operation under commercial law</li> <li>Establishing that the Tenderer is not under the supervision of the Procuring Entity</li> </ul> </li> <li>Included are the organizational chart, a list of Board of Directors, and the beneficial ownership.</li> </ul>

## 52 FORM ELI -1.2

Tenderer's JV Information Form (to be completed for each member of Tenderer's JV)

Date:
ITT No. andtitle:
Tenderer's JV name:
JV member's name:
JV member's country of registration:
JV member's year of constitution:
JV member's legal address in country of constitution:
JV member's authorized representative information Name: Address: Telephone/Fax numbers: E-mailaddress:
<ol> <li>Attached are copies of original documents of</li> <li>□ Articles of Incorporation (or equivalent documents of constitution or association), and/or registration documents of the legal entity named above, in accordance with ITT 3.6.</li> <li>□ In case of a state-owned enterprise or institution, documents establishing legal and financial autonomy, operation in accordance with commercial law, and that they are not under the supervision of the Procuring Entity, in accordance with ITT 3.5.</li> </ol>
2. Included are the organizational chart, a list of Board of Directors, and the beneficial ownership.

## 53 **FORM CON –2**

## Historical Contract Non-Performance, Pending Litigation and Litigation History

renderer sr	vaine.	l	Date:	
JVMember	's Name	ITT No. andtitle:		
Non-Per	formed Contracts in	n accordance with Section III, Evaluation and Qualification C	Criteria	
		e did not occur since 1 <sup>st</sup> January <i>[insert year]</i> specified in Sect tion Criteria, Sub-Factor 2.1.	ion III,	
	act(s) not performe fication Criteria, red	d since 1 <sup>st</sup> January [insert year] specified in Section III, Evaluation and Evaluation of the section III, Evaluation and Evaluation of the section III, Evaluation of the section of t	uation and	
	act(s) withdrawn si ication Criteria, red	nce 1 <sup>st</sup> January <i>[insert year]</i> specified in Section III, Evaluation quirement 2.1	on and	
Year	Non- performed portion of contract	Contract Identification	Total Contract Amount (current value, currency, exchange rate and Kenya Shilling equivalent)	
[insert year]	[insert amount and percentage]	Contract Identification: [indicate complete contract name/ number, and any other identification] Name of Procuring Entity: [insert full name] Address of Procuring Entity: [insert street/city/country] Reason(s) for nonperformance: [indicate main reason(s)]	[insert amount]	
Pending Litigation, in accordance with Section III, Evaluation and Qualification Criteria				
Factor Pendir	2.3.	ccordance with Section III, Evaluation and Qualification Credance with Section III, Evaluation and Qualification Criteria,		

Year of dispute	Amount in disput (currency)	ce Contract Identification	Total Contract Amount (currency), Kenya Shilling Equivalent (exchange rate)
		Contract Identification:  Name of Procuring Entity:  Address of Procuring Entity:  Matter in dispute:  Party who initiated the dispute:  Status of dispute:	
		Contract Identification: Name of Procuring Entity: Address of Procuring Entity: Matter in dispute: Party who initiated the dispute: Status of dispute:	
Litigation H	listory in accordance with	h Section III, Evaluation and Qualification Criter	ia
Factor 2.  ☐ Litigation	4.	nce with Section III, Evaluation and Qualification with Section III, Evaluation and Qualification Crit	
Year of award	Outcome as percentage of Net Worth	Contract Identification	Total Contract Amount (currency), Kenya Shilling Equivalent (exchange rate)
[insert year]	[insert percentage]	Contract Identification: [indicate complete contract name, number, and any other identification]	[insert amount]
		Name of Procuring Entity: [insert full name] Address of Procuring Entity: [insert street/city/country]	
		Matter in dispute: [indicate main issues in dispute]	
		Party who initiated the dispute: [indicate "Procuring Entity" or "Contractor"] Reason(s) for Litigation and award decision [indicate main reason(s)]	

Include details relating to potential bid-rigging practices such as previous occasions where tenders were withdrawn, joint bids with competitors, subcontracting work to unsuccessful tenderers, etc.

#### 5.4 **FORM FIN – 3.1:**

<b>Financial Situation and Performance</b>
Tenderer's Name:
Date:
JV Member's Name
ITT No. and title:

#### **5.4.1. Financial Data**

Type of Financial information in	Historic information for previous				
(currency)	(amount in currency, currency, exchange rate*, USD equiva			SD equivalent)	
	Year1	Year2	Year 3	Year4	Year 5
Statement of Financial Position (	Information 1	from Balance S	Sheet)		
Total Assets (TA)					
Total Liabilities (TL)	/ /				
Total Equity/Net Worth (NW)					
Current Assets (CA)					
Current Liabilities (CL)			57		
Working Capital (WC)					
Information from Income Statem	nent				
Total Revenue (TR)					
Profits Before Taxes (PBT)					
Cash Flow Information	I		_1	1	
Cash Flow from Operating Activities					

<sup>\*</sup>Refer to ITT 15 for the exchange rate

#### 5A2 Sources of Finance

Specify sources of finance to meet the cash flow requirements on works currently in progress and for future contract commitments.

No.	Source of finance	Amount (Kenya Shilling equivalent)
1		
2		
3		

E 43	T70		-		4
543	Fina	กกาจไ		MIII	nonte
~~~	1 11141	пстат	···	<b>CUII</b>	

- a) reflect the financial situation of the Tenderer or incase of JV member, and not an affiliated entity (such as parent company or group member).
- b) Be independently audited or certified in accordance with local legislation.
- c) Be complete, including all notes to the financial statements.
- d) Correspond to accounting periods already completed and audited.

Attached are copies of financial statements for the	years required above; and
complying with the requirements.	

<sup>&</sup>lt;sup>1</sup>If the most recent set of financial statements is for a period earlier than 12 months from the date of Tender, the reason for this should be justified.

#### 5.5 FORM FIN - 3.2:

#### **Average Annual Construction Turnover**

Tenderer's Name:	
Date:	
JV Member's Name	
ITT No. and title:	

Annual turnover data (construction only)				
Year	Amount Currency	Exchange rate	Kenya Shilling equivalent	
[indicate year]	[insert amount and indicate currency]			
Average Annual Construction Turnover *				

<sup>\*</sup> See Section III, Evaluation and Qualification Criteria, Sub-Factor 3.2.

#### **5.6 FORMFIN-3.3**:

#### **Financial Resources**

Specify proposed sources of financing, such as liquid assets, unencumbered real assets, lines of credit, and other financia lmeans, net of current commitments, available to meet the total construction cash flow demands of the subject contractor contracts as specified in Section III, Evaluation and Qualification Criteria.

Fina	Financial Resources		
No.	Source of financing	Amount (Kenya Shilling equivalent)	
1			
2			
3			
4			

#### **5.7 FORMFIN-3.4:**

#### **Current Contract Commitments / Works in Progress**

Tenderers and each member to a JV should provide information on their current commitments on all contracts that have been awarded, or for which a letter of intent or acceptance has been received, or for contracts approaching completion, but for which an unqualified, full completion certificate has yet to be issued.

Cur	rent Contract Commit	ments			
No.	Name of Contract	Procuring Entity's Contact Address, Tel,	Valueof Outstanding Work [Current Kenya Shilling /month Equivalent]	Estimated Completion Date	Average Monthly Invoicing Over Last Six Months [Kenya Shilling /month)]
1					
2					
3					
4					
5					

#### 58 FORM EXP -4.1

**General Construction Experience** 

Tenderer'sName:	Date:

JVMember'sName_			ITT No. andtitle:	
Page	of	nages		

Starting Year	Ending Year	Contract Identification	Role of Tenderer
		Contract name:	
		Contract name:  Brief Description of the Works performed by the Tenderer:  Amount of contract:  Name of Procuring Entity:  Address:	
		Contract name:  Brief Description of the Works performed by the Tenderer:  Amount of contract:  Name of Procuring Entity:  Address:	

## 59 FORM EXP - 4.2(a)

## **Specific Construction and Contract Management Experience**

Tenderer's Name:  Date:  JV Member's Name  ITT No. and title:				
Similar Contract No.	Information	l		
Contract Identification				
Award date				
Completion date				
Role in Contract	Prime Contractor □	Member in JV □	Management Contractor  □	Sub- contractor
Total Contract Amount			Kenya Shilling	
If member in a JV or sub-contractor, specify participation in total Contract amount				
Procuring Entity's Name:				
Address: Telephone/fax number E-mail:				
Description of the similarity in accordance with Sub-Factor 4.2(a) of Section III:				
1 Amount				
Physical size of required works items				
3 Complexity				
4 Methods/Technology				
5 Construction rate for key activities				
6 Other Characteristics				

## 5.10 FORM EXP - 4.2 (b)

## Construction Experience in Key Activities

renderer's Name:					
Date:					
Sub-contractor's Name <sup>2</sup> (as per ITT 34):					
TT No. and title:		_			
All Sub-contractors for key activities must co Evaluation and Qualification Criteria, Sub-Fa		formatio	on in this	form as per IT	T 34 and Section
1. Key Activity No One:					
	Informatio	n			
Contract Identification					
Award date					
Completion date					
Role in Contract	Prime Contractor	Men JV	nber in	Management Contractor	Sub-contractor
Total Contract Amount		l.		Kenya Shillir	ıg
Quantity (Volume, number or rate of production, as applicable) performed under the contract per year or part of the year	Total quantithe contract	ty in		ercentage articipation	Actual Quantity Performed (i) x (ii)
Year1					
Year 2					
Year 3					
Year 4					
Procuring Entity's Name:					
Address: Telephone/fax number E-mail:					
Description of the key activities in accordance with Sub-Factor 4.2(b) of Section III:					
	1				
	1				

 $<sup>\</sup>overline{^2}$ If applicable

#### **OTHER FORMS**

#### 6. FORM OF TENDER

### (Amended and issued pursuant to PPRA CIRCULAR No. 02/2022)

#### INSTRUCTIONS TO TENDERERS

- i) All italicized text is to help the Tenderer in preparing this form.
- ii) The Tenderer must prepare this Form of Tender on stationery with its letterhead clearly showing the Tenderer's complete name and business address. Tenderers are reminded that this is a mandatory requirement.
- iii) Tenderer must complete and sign CERTIFICATE OF INDEPENDENT TENDER DETERMINATION and the SELF DECLARATION FORMS OF THE TENDERER as listed under (xxii) below.

Date	of this Tender submission:[insert date (as day, month and year) of Tender submission] Tender
Nam	e and Identification:[insert identification] Alternative
No.:	[insert identification No if this is a Tender for an alternative]
То:	[Insert complete name of Procuring Entity]
for	te of this Tender submission: [insert date (as day, month and year) of Tender submission] Request Tender No.: [insert identification] Name and description of Tender [Insert as per ITT) Alternative No.:  sert identification No if this is a Tender for an alternative]
To:	[insert complete name of Procuring Entity]
Dea	ar Sirs,
1.	In accordance with the Conditions of Contract, Specifications, Drawings and Bills of Quantities for the execution of the above named Works, we, the undersigned offer to construct and complete the Works and remedy any defects therein for the sum¹ of Kenya Shillings [[Amount in figures]
	The above amount includes foreign currency <sup>2</sup> amount (s) of [state figure or a percentage and currency] [figures][words]
2.	We undertake, if our tender is accepted, to commence the Works as soon as is reasonably possible after the receipt of the Architect notice to commence, and to complete the whole of the Works comprised in the Contract within the time stated in the Special Conditions of Contract.
3.	We agree to adhereby this tender until[Insert date], and it shall remain binding upon us and may be accepted at any time before that date.
4.	We understand that you are not bound to accept the lowest or any tender you may receive.
5.	We, the under signed, further declare that:  i) No reservations: We have examined and have no reservations to the tender document, including Addenda issuedinaccordance with ITT 28;
	ii) <u>Eligibility:</u> We meet the eligibility requirements and have no conflict of interest in accordance with ITT 3

and 4;

<sup>&</sup>lt;sup>1</sup> This sum should be carried forward from the Summary of the Bills of Quantities.

<sup>&</sup>lt;sup>2</sup> The percentage quoted above should not include provisional sums, and not more than two foreign currencies are allowed.

- iii) <u>Tender Securing Declaration</u>: We have not been suspended nor declared ineligible by the Procuring Entity based on execution of a Tender-Securing or Proposal-Securing Declaration in the Procuring Entity's Country in accordance with ITT 19.8;
- *iv)* Conformity: We offer to execute in conformity with the tendering documents and in accordance with the implementation and completion specified in the construction schedule, the following Works: [insert a brief description of the Works];
- v) <u>Tender Price:</u> The total price of our Tender, excluding any discounts offered in item 1 above is: [Insert one of the options below as appropriate]
- vi Option 1, incase of one lot: Total priceis: [insert the total price of the Tender in words and figures, indicating the various amounts and the respective currencies]; or

#### Option2, in case of multiple lots:

- (a) Total price of each lot [insert the total price of each lot in words and figures, indicating the various amounts and the respective currencies]; and
- (b) <u>Total price of all lots</u> (sum of all lots) [insert the total price of all lots in words and figures, indicating the various amounts and the respective currencies];
- vii) <u>Discounts:</u> The discounts offered and the methodology for their application are:
- viii) The discounts offered are: [Specify in detail each discount offered.]
- ix) The exact method of calculations to determine the net price after application of discounts is shown below: [Specify in detail the method that shall be used to apply the discounts];
- x) <u>Tender Validity Period</u>: Our Tender shall be valid for the period specified in TDS 18.1 (as amended, if applicable) from the date fixed for the Tender submission deadline specified in TDS 22.1 (as amended, if applicable), and it shall remain binding upon us and may be accepted at any time before the expiration of that period;
- xi) <u>Performance Security:</u> If our Tender is accepted, we commit to obtain Performance Security in accordance with the Tendering document;
- xii) One Tender Per Tender: Weare not submitting any other Tender(s) as an individual Tender, and we are not participating in any other Tender(s) as a Joint Venture member or as a sub-contractor, and meet the requirements of ITT 3.4, other than alternative Tenders submitted in accordance with ITT 13.3;
- xiii) <u>Suspension and Debarment</u>: We, along with any of our subcontractors, suppliers, Engineer, manufacturers, or service providers for any part of the contract, are not subject to, and not controlled by any entity or individual that is subject to, a temporary suspension or a debarment imposed by the Public Procurement Regulatory Authority or any other entity of the Government of Kenya, or any international organization.
- xiv) <u>State-owned enterprise or institution:</u> [select the appropriate option and delete the other] [We are not a state-owned enterprise or institution]/[We are a state-owned enterprise or institution but meet the requirements of ITT3.8];
- xv) Commissions, gratuities, fees: We have paid, or will pay the following commissions, gratuities, or fees with respect to the tender process or execution of the Contract: [insert complete name of each Recipient, its full address, the reason for which each commission or gratuity was paid and the amount and currency of each such commission or gratuity].

Name of Recipient	Address	Reason	Amount

(If none has been paid or is to be paid, indicate "none.")

- xvi) <u>Binding Contract:</u> We understand that this Tender, together with your written acceptance there of included in your Letter of Acceptance, shall constitute a binding contract between us, until a formal contract is prepared and executed;
- xvii) Not Bound to Accept: We understand that you are not bound to accept the lowest evaluated cost Tender, the Most Advantageous Tender or any other Tender that you may receive;
- xviii) <u>Fraud and Corruption:</u> We here by certify that we have taken steps to ensure that no personacting for us or on our behalf engages in any type of Fraud and Corruption; and
- xix) <u>Collusive practices:</u> We hereby certify and confirm that the tender is genuine, non-collusive and made with the intention of accepting the contract if awarded. To this effect we have signed the "Certificate of Independent Tender Determination" attached below.
- we undertake to adhere by the Code of Ethics for Persons Participating in Public Procurement and Asset Disposal, copy available from \_\_\_\_\_\_\_(specify website) during the procurement process and the execution of any resulting contract.
- xxi) **Beneficial Ownership Information:** We commit to provide to the procuring entity the Beneficial Ownership Information in conformity with the Beneficial Ownership Disclosure Form upon receipt of notification of intention to enter into a contract in the event we are the successful tenderer in this subject procurement proceeding.
- xxii) We, the Tenderer, have duly completed, signed and stamped the following Forms as part of our Tender:
  - a) Tenderer's Eligibility; Confidential Business Questionnaire to establish we are no tin any conflict to interest.
  - (b) Certificate of Independent Tender Determination to declare that we completed the tender without colluding with other tenderers.
  - (a) Self-Declaration of the Tenderer to declare that we will, if awarded a contract, not engage in any form of fraud and corruption.
  - (d) Declaration and commitment to the Code of Ethics for Persons Participating in Public Procurement and Asset Disposal.

Further, we confirm that we have read and understood the full content and scope of fraud and corruption as informed in "Appendix 1 - Fraud and Corruption" attached to the Form of Tender.

**Name of the Tenderer:** \*[insert complete name of person signing the Tender]

Name of the person duly authorized to sign the Tender on behalf of the Tenderer: \*\*[insert complete name of person duly authorized to sign the Tender]

**Title of the person signing the Tender**: [insert complete title of the person signing the Tender]

**Signature of the person named above**: [insert signature of person whose name and capacity are shown above]

Date signed [insert date of signing the content of	ng] day of [insert month], [insert year]	
Datesigned	day of	,

#### Notes

<sup>\*</sup> In the case of the Tender submitted by joint venture specify the name of the Joint Venture as Tenderer.

\*\*Person signing the Tender shall have the power of attorney given by the Tenderer to be attached with the Tender.

#### (a) TENDERER'S ELIGIBILITY-CONFIDENTIAL BUSINESS QUESTIONNAIRE

#### **Instruction to Tenderer**

Tender is instructed to complete the particulars required in this Form, *one form for each entity if Tender is a JV*. Tenderer is further reminded that it is an offence to give false information on this Form.

#### (a) Tenderer's details

	ITEM	DESCRIPTION
1	Name of the Procuring Entity	
2	Reference Number of the Tender	
3	Date and Time of Tender Opening	
4	Name of the Tenderer	
5	Full Address and Contact Details of the Tenderer.	<ol> <li>Country</li> <li>City</li> <li>Location</li> <li>Building</li> <li>Floor</li> <li>Postal Address</li> <li>Name and email of contact person.</li> </ol>
6	Current Trade License Registration Number and Expiring date	
7	Name, country and full address (postal and physical addresses, email, and telephone number) of Registering Body/Agency	
8	Description of Nature of Business	
9	Maximum value of business which the Tenderer handles.	
10	State if Tenders Company is listed in stock exchange, give name and full address (postal and physical addresses, email, and telephone number) of state which stock exchange	

#### **General and Specific Details**

<b>(b)</b>	<b>Sole Proprietor,</b> provide the followin	g details.			
Nam	e in full	Age			
Natio Citiz	onalityenship	Country of O	rigin		<u> </u>
CIUZ	ensinp				
(c)	Partnership, provide the following d				_
	Names of Partners	Nationality	Citizer	ıship	% Shares owned
1					
3					
3					
(d)	Registered Company, provide the formula.  I) Private or public Company		y		
	Nominal Kenya Shillings (Equivalent).  Issued Kenya Shillings (Equivalent).  iii) Give details of Directors as for				
	Names of Director	Nationality	Citizen	ship	% Shares owned
1				*	
2					
3					
(e)	i) Are there any person/persons ir interest or relationship in this fill If yes, provide details as follows:	nrm? Yes/No	(Name of Pro	· ·	who has/have an
	Names of Person	Designation in Procuring Enti		Interest or F Tenderer	Relationship with
1		1 Tocuring Enti	Ly	Tenderer	
2					
3					
				•	

#### (ii) Conflict of interest disclosure

	Type of Conflict	Disclosure YES ORNO	If YES provide details of the relationship with Tenderer
1	Tenderer is directly or indirectly controls, is controlled by or is under common control with another tenderer.		
2	Tenderer receives or has received any direct or indirect subsidy from another tenderer.		
3	Tenderer has the same legal representative as another tenderer		
4	Tender has a relationship with another tenderer, directly or through common third parties, that puts it in a position to influence the tender of another tenderer, or influence the decisions of the Procuring Entity regarding this tendering process.		
5	Any of the Tenderer's affiliates participated as a consultant in the preparation of the design or technical specifications of the works that are the subject of the tender.		
6	Tenderer would be providing goods, works, non-consulting services or consulting services during implementation of the contract Specified in this Tender Document.		
7	Tenderer has a close business or family relationship with a professional staff of the Procuring Entity who are directly or indirectly involved in the preparation of the Tender document or specifications of the Contract, and/or the Tender evaluation process of such contract.		
8	Tenderer has a close business or family relationship with a professional staff of the Procuring Entity who would be involved in the implementation or supervision of the such Contract.		
9	Has the conflict stemming from such relationship stated in item 7 and 8 above been resolved in a manner acceptable to the Procuring Entity throughout the tendering process and execution of the Contract.		

## Certification

(Signature)	(1	Date)	
Title or Designation	 		
Full Name			
submission.			

On behalf of the Tenderer, I certify that the information given above is complete, current and accurate as at the date of

#### b) <u>CERTIFICATE OF INDEPENDENT TENDER DETERMINATION</u>

I, t	he uı	ndersigned, in submitting the accompanying Letter of Tender to the	[N f Di Ei. t. 1 form		
res	pons	se to the request for tenders made by:	[Name and number of tender] in [Name of Tenderer] do hereby		
ma	ke tr	he following statements that I certify to be true and complete in every r	espect:		
Ice	rtify	, on behalf of	[Name of Tenderer]that:		
1.	I ha	ave read and I understand the contents of this Certificate;			
2.	I understand that the Tender will be disqualified if this Certificate is found not to be true and complete in every respect;				
3.		mthe authorized representative of the Tenderer with authority to sign then der on behalf of the Tenderer;	is Certificate, and to submit the		
4.		or the purposes of this Certificate and the Tender, I understand that the wallividual or organization, other than the Tenderer, whether or not affiliat			
	a) b)	Has been requested to submit a Tender in response to this request for could potentially submit a tender in response to this request for tende abilities or experience;			
5.	Th	neTenderer discloses that [check one of the following, as applicable]:			
	a)	The Tenderer has arrived at the Tender independently from, and with agreement or arrangement with, any competitor;	out consultation, communication,		
	b)	theTenderer has entered into consultations, communications, agreemed competitors regarding this request for tenders, and the Tenderer discomplete details thereof, including the names of the competitors and consultations, communications, agreements or arrangements;	scloses, in the attached document(s),		
6.		particular, without limiting the generality of paragraphs (5)(a) or(5)(b) ammunication, agreement or arrangement with any competitor regarding			
	<ul><li>a)</li><li>b)</li><li>c)</li><li>d)</li></ul>		the request for Tenders; except as		
7.	reg for	addition, there has been no consultation, communication, agreement garding the quality, quantity, specifications or delivery particulars of the r tenders relates, except as specifically authorized by the procuring rsuant toparagraph(5)(b) above;	works or services to which this request		
8.	ind Co	the terms of the Tender have not been, and will not be, knowingly directly, to any competitor, prior to the date and time of the official tender tender, whichevercomesfirst, unless otherwise required by aw or a graph (5)(b) above.	der opening, or of the awarding of the		
	me_ le				

[Name, title and signature of authorized agent of Tenderer and Date]

#### (c) SELF- DECLARATION FORMS

#### FORM SD1

# SELF DECLARATION THAT THE PERSON/TENDERER IS NOT DEBARRED IN THE MATTER OF THE PUBLIC PROCUREMENT AND ASSET DISPOSAL ACT 2015.

I,	, of Post Office Box being a resident of
1.	THAT I am the Company Secretary/ Chief Executive/Managing Director/Principal Officer/Direct or of
2.	THAT the aforesaid Bidder, its Directors and subcontractors have not been debarred from participating in procurement proceeding under Part IV of the Act.
3.	THAT what is deponed to here in above is true to the best of my knowledge, information and belief.
	(Title) (Signature) (Date)
	Bidder Official Stamp

## FORM SD2

# SELF DECLARATION THAT THE PERSON/TENDERER WILL NOT ENGAGE IN ANY CORRUPT OR FRAUDULENT PRACTICE.

• • •	
1.	THAT I am the Chief Executive/Managing Director/Principal Officer/Director of
2.	THAT theafore said Bidder, its servants and/oragents/subcontractorswillnotengageinanycorruptorfraudulent practice and has not been requested to pay any inducement to any member of the Board, Management, Staff and/or employees and/or agents of (insert name of the Procuring entity) which is the procuring entity.
3.	THAT the aforesaid Bidder, its servants and/or agents /subcontractors have not offered any inducement to any member of the Board, Management, Staff and/or employees and/or agents of
4.	THAT the aforesaid Bidder will not engage /has not engaged in any corrosive practice with other bidders participating in the subject tender
5.	THAT what is deponed to here in above is true to the best of my knowledge information and belief.
	(Title) (Signature) (Date)
	Bidder's Official Stamp

## DECLARATION AND COMMITMENT TO THE CODE OF ETHICS

I
Public Procurement & Asset Disposal Act, 2015, Regulations and the Code of Ethics for persons participating in Public Procurementand Asset Disposal and my responsibilities under the Code.
I do here by commit to abide by the provisions of the Code of Ethics for persons participating in Public Procuremen and Asset Disposal.
Name of Authorized signatory
Sign Position
Office address
E-mail
Name of the Firm/Company
Date
(Company Seal/ Rubber Stamp where applicable)
Witness
Name
Sign
Date

#### (d) APPENDIX 1 - FRAUD AND CORRUPTION

(Appendix 1 shall not be modified)

#### 1. Purpose

1.1 The Government of Kenya's Anti-Corruption and Economic Crime laws and their sanction's policies and procedures, Public Procurement and Asset Disposal Act (no. 33 of 2015) and its Regulation, and any other Kenya's Acts or Regulations related to Fraud and Corruption, and similar offences, shall apply with respect to Public Procurement Processes and Contracts that are governed by the laws of Kenya.

#### 2. Requirements

- 21 The Government of Kenya requires that all parties including Procuring Entities, Tenderers, (applicants/proposers), Consultants, Contractors and Suppliers; any Sub-contractors, Sub-consultants, Service providers or Suppliers; any Agents (whether declared or not); and any of their Personnel, involved and engaged in procurement under Kenya's Laws and Regulation, observe the highest standard of ethics during the procurement process, selection and contract execution of all contracts, and refrain from Fraud and Corruption and fully comply with Kenya's laws and Regulations as per paragraphs 1.1 above.
- 22 Kenya's public procurement and asset disposal act (no. 33 of 2015) under Section 66 describes rules to be followed and actions to be taken in dealing with Corrupt, Coercive, Obstructive, Collusive or Fraudulent practices, and Conflicts of Interest in procurement including consequences for offences committed. A few of the provisions noted below highlight Kenya's policy of no tolerance for such practices and behavior:
  - 1) A person to whom this Act applies shall not be involved in any corrupt, coercive, obstructive, collusive or fraudulent practice; or conflicts of interest in any procurement or as set disposal proceeding;
  - 2) A person referred to under subsection (1) who contravenes the provisions of that sub-section commits an offence;
  - 3) Without limiting the generality of the subsection (1) and (2), the person shall be:
    - a) disqualified from entering into a contract for a procurement or asset disposal proceeding; or
    - b) if a contract has already been entered into with the person, the contract shall be voidable;
  - 4) The voiding of a contract by the procuring entity under subsection (7) does not limit any legal remedy the procuring entity may have;
  - 5) An employee or agent of the procuring entity or a member of the Board or committee of the procuring entity whohas a conflict of interest with respect to a procurement:
    - a) Shall not take part in the procurement proceedings;
    - b) shall not, after a procurement contract has been entered in to, take part in any decision relating to the procurement or contract; and
    - c) shall not be a subcontract or for the tender to whom was awarded contract, or a member of the group of tenderers to whom the contract was awarded, but the subcontractor appointed shall meet all the requirements of this Act.
  - 6) An employee, agent or member described in subsection (1) who refrains from doing anything prohibited under that subsection, but for that subsection, would have been within his or her duties shall disclose the conflictofinteresttotheprocuringentity;
  - 7) If a person contravenes subsection (1) with respect to a conflict of interest described in subsection (5)(a) and the contract is awarded to the person or his relative or to another person in whom one of them had a direct or indirect pecuniary interest, the contract shall be terminated and all costs incurred by the public entity shall be made good by the awarding officer. Etc.
- 3. In compliance with Kenya's laws, regulations and policies mentioned above, the Procuring Entity:

- a) Defines broadly, for the purposes of the above provisions, the terms setf orth below as follows:
  - i) "corrupt practice" is the offering, giving, receiving, or soliciting, directly or indirectly, of anything of value to influence improperly the actions of another party;
  - ii) "fraudulent practice" is any act or omission, including is representation, that knowingly or recklessly misleads, or attempts to mislead, a party to obtain financial or other benefit or to avoid an obligation;
  - iii) "collusive practice" is an arrangement between two or more parties designed to achieve an improper purpose, including to influence improperly the actions of another party; "coercive practice" is impairing or harming, or threatening to impair or harm, directly or indirectly, any party or the property of the party to influence improperly the actions of a party;
  - iv) "obstructive practice" is:
    - Deliberately destroying, falsifying, altering, or concealing of evidence material to the
      investigation or making false statements to investigators in order to materially impede
      investigation by Public Procurement Regulatory Authority (PPRA) or any other appropriate
      authority appointed by Government of Kenya into allegations of a corrupt, fraudulent, coercive,
      or collusive practice; and/or threatening, harassing, or intimidating any party to prevent it from
      disclosing its knowledge of matters relevant to the investigation or from pursuing the
      investigation; or
    - acts intended to materially impede the exercise of the PPRA's or the appointed authority's inspection and audit rights provided for under paragraph 2.3 e. below.
- b) Defines more specifically, in accordance with the above procurement Act provisions set forth for fraudulent and collusive practices as follows:
  - "fraudulent practice" includes a misrepresentation of fact in order to influence a procurement or disposal processorthe exercise of a contract to the detriment of the procuring entity or the tenderer or the contractor, and includes collusive practices amongst tenderers prior to or after tender submission designed to establish tender prices at artificial non-competitive levels and to deprive the procuring entity of the benefits of free and open competition.
- c) Rejects a proposal for award of a contract if PPRA determines that the firm or individual recommended for award, any of its personnel, or its agents, or its sub-consultants, sub-contractors, service providers, suppliers and/ or their employees, has, directly or indirectly, engaged in corrupt, fraudulent, collusive, coercive, or obstructive practices in competing for the contract in question;
- d) Pursuant to the Kenya's above stated Acts and Regulations, may recommend to appropriate authority(ies) for sanctioning and debarment of a firm or individual, as applicable under the Acts and Regulations;
- Requires that a clause be included in Tender documents and Request for Proposal documents requiring(i) Tenderers (applicants/proposers), Consultants, Contractors, and Suppliers, and their Sub-contractors, Sub-consultants, Service providers, Suppliers, Agents personnel, permit the PPRA or any other appropriate authority appointed by Government of Kenya to inspect<sup>2</sup> all accounts, records and other documents relating to the procurement process, selection and/or contract execution, and to have them audited by auditors appointed by the PPRA or any other appropriate authority appointed by Government of Kenya; and
- f) Pursuant to Section 62 of the above Act, requires Applicants/Tenderers to submit along with their Applications/Tenders/Proposals a "Self-Declaration Form" as included in the procurement document declaring that they and all parties involved in the procurement process and contract execution have not engaged/will not engage in any corrupt or fraudulent practices.

<sup>&</sup>lt;sup>1</sup>For the avoidance of doubt, a party's in eligibility to be awarded a contract shall includee, without limitation, (i) applying for pre-qualification, expressing interest in a consultancy, and tendering, either directly or as a nominated sub-contractor, nominated consultant, nominated manufacturer or supplier, or nominated service provider, in respect of such contract, and (ii) entering into an addendum or amendment introducing a material modification to any existing contract.

<sup>&</sup>lt;sup>2</sup> Inspections in this context usually are investigative (i.e., forensic) in nature. They involve fact-finding activities undertaken by the Investigating Authority or persons appointed by the Procuring Entity to address specific matters related to investigations/audits, suc has evaluating the veracity of an allegation of possible Fraud and Corruption, through the appropriate mechanisms. Such activity includes but is not limited to: accessing and examining a firm's or individual's financial records and information, and making copies thereof as relevant; accessing and examining any other documents, data and information (whether in hard copyor electronic format) deemed relevant for th einvestigation/audit, and making copies there of as relevant; interviewing staff and other relevant individuals; performing physical inspections and site visits; and obtaining third party verification of information.

## 2. FORM OF TENDER SECURITY-DEMAND BANK GUARANTEE

Beneficiary:	
	quest forTenders No:
Da	te:
TE	NDER GUARANTEE No.:
Gu	arantor:
1.	We have been informed that(here inafter called "the Applicant") has submitted or will submit to the Beneficiary its Tender (here inafter called" the Tender") for the execution ofunder Request for Tenders No("the ITT").
2.	Furthermore, we understand that, according to the Beneficiary's conditions, Tenders must be supported by a Tender guarantee.
3.	At the request of the Applicant, we, as Guarantor, hereby irrevocably undertake to pay the Beneficiary any sum or sums not exceeding in total an amount of() upon receipt by us of the Beneficiary's complying demand, supported by the Beneficiary's statement, whether in the demand itself or a separate signed document accompanying or identifying the demand, stating that either the Applicant:
(a)	has withdrawn its Tender during the period of Tender validity set forth in the Applicant's Letter of Tender ("the Tender Validity Period"), or any extension thereto provided by the Applicant; or
b)	having been notified of the acceptance of its Tender by the Beneficiary during the Tender Validity Period or any extension there to provided by the Applicant, (i) has failed to execute the contract agreement, or (ii) has failed to furnish the Performance.
4.	This guarantee will expire: (a) if the Applicant is the successful Tenderer, upon our receipt of copies of the contract agreement signed by the Applicant and the Performance Security and, or (b) if the Applicant is not the successful Tenderer, upon the earlier of (i) our receipt of a copy of the Beneficiary's notification to the Applicant of the results of the Tendering process; or (ii) thirty days after the end of the Tender Validity Period.
5.	Consequently, any demand for payment under this guarantee must be received by us at the office indicated above onor before that date.
	[signature(s)]

## 4. FORM OF TENDER SECURITY (TENDER BOND)

	[TheSuretyshallfillin this Tender Bond Form in accordance with the instructions
	indicated.] BOND NO
1.	BY THIS BOND [name of tenderer] as Principal (hereinafter called "the Principal"), and [name, legal title, and address of surety], authorized to transact business in [name of country of Purchaser], as Surety (hereinafter called "the Surety"), are held and firmly bound unto [name of Purchaser] as Obligee (hereinafter called "the Purchaser") in the sum of [amount of Bond][amount in words], for the payment of which sum, well and truly to be made, we, the said Principal and Surety, bind ourselves, our successors and as signs, jointly and severally firmly by these presents.
2.	WHERE AS the Principal has submitted or will submit a written Tender to the Purchaser dated thedayof, 20, for the supply of [name of Contract] (herein after called the "Tender").
3.	NOW, THEREFORE, THE CONDITION OF THIS OBLIGATION is such that if the Principal:
	a) Has with drawn its Tender during the period of Tender validity set forth in the Principal's Letter of Tender ("the Tender Validity Period"), or any extension there to provided by the Principal; or
	b) Having been notified of the acceptance of its Tender by the Purchaser during the Tender Validity Period of any extension there to provided by the Principal;(i) failed to execute the Contract agreement; or (ii) hasfailedtofurnish the Performance Security, in accordance with the Instructions to tenderers ("ITT") of the Purchaser's Tendering document.
	then the Surety undertakes to immediately pay to the Purchaser up to the above amount upon receipt of the Purchaser's first written demand, without the Purchaser having to substantiate its demand, provided that in its demand the Purchaser shall state that the demand arises from the occurrence of any of the above events specifying which event (s) has occurred.
4.	The Surety here by agrees that its obligation will remain in full force and effect upto and including the date 30 days after the date of expiration of the Tender Validity Period set forth in the Principal's Letter of Tender or any extension thereto provided by the Principal.
5.	IN TESTIMONY WHEREOF, the Principal and the Surety have caused these presents to be executed in their respective names this day of20.
	Principal: Surety: Corporate Seal (where appropriate)
	(Signature) (Signature) (Printed name and title) (Printed name and title)

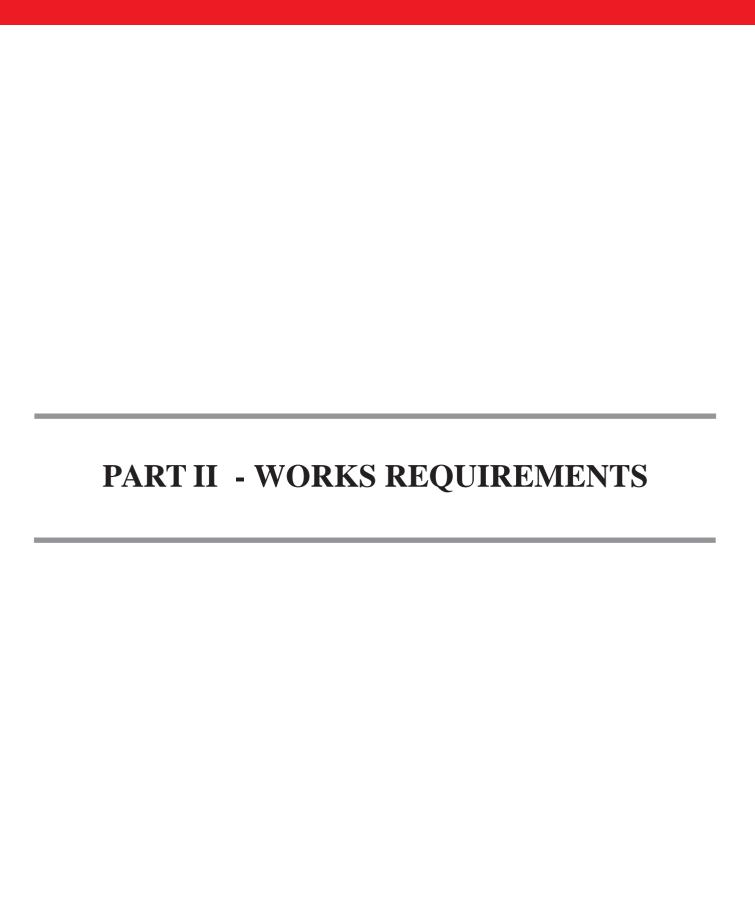
#### 4. FORM OF TENDER - SECURING DECLARATION

[T	Bidder shall complete this Form in accordance with the instructions indicated]	
Da		
Te	er No.:[insert number of tendering process]	
To	[insert complete name of Purchaser] I/We, the undersigned, declare that:	
1.	We understand that, according to your conditions, bids must be supported by a Tender-Securing Declaration.	
2.	We accept that I/we will automatically be suspended from being eligible for tendering in any contract with the Purchaser for the period of time of [insert number of months or years] starting on [insert date], if we are in breach of ourobligation(s) under the bid conditions, because we—(a) have withdrawn our tender during the period of ender validity specified by us in the Tendering Data Sheet; or (b) having been notified of the acceptance of our Bid by the Purchaser during the period of bid validity, (i) fail or refuse to execute the Contract, if required, of ii) fail or refuse to furnish the Performance Security, in accordance with the instructions to tenders.	h f r
3.	We understand that this Tender Securing Declaration shall expire if we are not the successful Tenderer(s), upon the earlier of:  Our receipt of a copy of your notification of the name of the successful Tenderer; or thirty days after the expiration of our Tender.	1
4.	We understand that if Iam /we are/ in a Joint Venture, the Tender Securing Declaration must be in the name of the Joint Venture that submits the bid, and the Joint Venture has not been legally constituted at the time of bidding the Tender Securing Declaration shall be in the names of all future partners as named in the letter of intent.	
Sig	ed:	
sol	proprietor, etc.)	
Na	e:	
bid	or and on behalf of: [insert complete name of Tenderer]	
Da	d on	

## 5. Appendix to Tender

## **Schedule of Currency requirements**

ry of currencies of the Tender for[insert name of Section of the Works]		
Amounts payable		
[To be entered by the Procuring Entity]		



# SECTION V - BILLS OF QUANTITIES

Bills of Quantities as annexed in the Tender Document

# **SECTION VI - SPECIFICATIONS**

The specifications shall be in accordance with Ministry of Works General Specifications 1976 edition together with any amendments issued thereto.

If there is any discrepancy between the Drawings, Bills of Quantities and the General Specifications, the Project manager shall give direction

# **SECTION VII - DRAWINGS**

DRAWING TITLE	DRAWING NO.
As issued by the Project Manager	



# SECTION VIII - GENERAL CONDITIONS OF CONTRACT (GCC)

#### **General Conditions of Contract**

\_\_\_\_\_\_

#### 1. GENERAL PROVISIONS

#### 1.1 Definitions

In this Contract, except where context otherwise requires, the following terms shall be interpreted as indicated below. Words indicating persons or parties include corporations and other legal entities, except where the context requires otherwise.

- "Accepted Contract Amount" means the amount accepted in the Letter of Acceptance for the execution and completion of the Works and the remedying of any defects.
- "Base Date" means a date 30 day prior to the submission of tenders.
- "Bill of Quantities" means the priced and completed Bill of Quantities forming part of the tender.
- "Completion Date" meansthedateofcompletionoftheWorksascertifiedbytheEngineer.
- "Contract Price" means the price defined in the contract and there after as adjusted in accordance with the provisions of the Contract.
- "Contract" means the agreement entered into between the Procuring Entity and the Contractor as recorded in the Agreement Form and signed by the parties including all attachments and appendices thereto and all documents incorporated by reference therein to execute, complete, and maintain the Works.
- "Contractor's Documents" means the calculations, computer programs and other software, progress reports, drawings, manuals, models and other documents of a technical nature (if any) supplied by the Contractor under the Contract.
- "Contractor's Equipment" means all apparatus, machinery, vehicles and other things required for the execution and completion of the Works and the remedying of any defects. However, Contractor's Equipment excludes Temporary Works, Procuring Entity's Equipment (if any), Plant, Materials and any other things intended to form or forming part of the Permanent Works.
- "Contractor's Personnel" means the Contractor's Representative and all personnel whom the Contractor utilizes on Site, who may include the staff, labor and other employees of the Contractor and of each Subcontractor; and any other personnel assisting the Contractor in the execution of the Works.
- "Contractor's Representative" means the person named by the Contractor in the Contractor appointed from time to time by the Contractor who acts on behalf of the Contractor.
- "Contractor" means the person(s) named as contractor in the Form of Tender accepted by the Procuring Entity.
- "Cost" means expenditure reasonably incurred (or to be incurred) by the Contractor, whether on or off the Site, including overhead and similar charges, but does not include profit.
- "Day" means a calendar day and "year" means 365 days.
- "Dayworks" means Work inputs subject to payment on a time basis for labour and the associated materials and plant.

- "Defect" means any part of the Works not completed in accordance with the Contract.
- "Defects Liability Certificate" means the certificate issued by Architect upon correction of defects by the Contractor.
- "Defects Liability Period" means the period named in the Special Conditions of Contract and calculated from the Completion Date, within which the contractor is liable for any defects that may develop in the handed over works.
- "Defects Notification Period" means the period for notifying defects in the Works or a Section (as the case may be) under Sub-Clause 11.1 [Completion of Outstanding Work and Remedying Defects], which extends over the days stated in the Special Conditions of Contract.
- "Drawings" means the drawings of the Works, as included in the Contract, and any additional and modified drawings issued by (or on behalf of) the Procuring Entity in accordance with the Contract.
- **"Final Payment Certificate"** means the payment certificate issued under Sub-Clause 14.13 [Issue of Final Payment Certificate].
- "Final Statement" means the statement defined in Sub-Clause 14.11 [Application for Final Payment Certificate].
- "Force Majeure" is defined in Clause19 [Force Majeure].
- **"Foreign Currency"** means a currency of another country (not Kenya) in which part (or all) of the Contract Price is payable, but not the Local Currency.
- "Goods" means Contractor's Equipment, Materials, Plant and Temporary Works, or any of them as appropriate.
- "Interim Payment Certificate" means a payment certificate issued under Clause 14 [Contract Price and Payment], other than the Final Payment Certificate.
- **"Laws"** means all national legislation, statutes, ordinances, and regulations and by-laws of any legally constituted public authority.
- "Letter of Acceptance" means the letter of formal acceptance of a tender, signed by Procuring Entity, including any annexed memoranda comprising agreements between and signed by both Parties.
- "Local Currency" means the currency of Kenya.
- "Materials" means things of all kinds (other than Plant) intended to form or forming part of the Permanent Works, including the supply-only materials (if any) to be supplied by the Contractor under the Contract.
- "Notice of Dissatisfaction" means the notice given by either Party to the other under Sub-Clause 20.3 indicating its dissatisfaction and intention to commence arbitration.
- **"Special Conditions of Contract"** means the pages completed by the Procuring Entity entitled Special Conditions of Contract which constitute Part A of the Special Conditions.
- "Party" means the Procuring Entity or the Contractor, as the context requires.
- "Payment Certificate" means a payment certificate issued under Clause 14 [Contract Price and Payment].
- "Performance Certificate" means the certificate issued under Sub-Clause 11.9 [Performance Certificate].
- "Performance Security" means the security (or securities, if any) under Sub-Clause 4.2 [Performance Security].
- "Permanent Works" means the permanent works to be executed by the Contractor under the Contract.
- **"Plant"** means the apparatus, machinery and other equipment intended to form or forming part of the Permanent Works, including vehicles purchased for the Procuring Entity and relating to the construction or operation of the Works.
- "Procuring Entity's Equipment" means the apparatus, machinery and vehicles (if any) made available by the

Procuring Entity for the use of the Contract or in the execution of the Works, as stated in the Specification; but does not include Plant which has not been taken over by the Procuring Entity.

- "Procuring Entity's Personnel" means the Engineer, the Engineer, the assistants and all other staff, labor and other employees of the Architect and of the Procuring Entity; and any other personnel notified to the Contractor, by the Procuring Entity or the Engineer, as Procuring Entity's Personnel.
- "Procuring Entity" means the Entity named in the Special Conditions of Contract.
- "Engineer" is the person named in the Appendix to Conditions of Contract (or any other competent person appointed by the Procuring Entity and notified to the Contractor, to act in replacement of the Engineer) who is responsible for supervising the execution of the Works and administering the Contract and shall be an "Architect" or a "Quantity Surveyor" registered under the Architects and Quantity Surveyors Act Cap 525 or an "Engineer" registered under Engineers Registration Act Cap 530.
- **"Engineer"** means the person appointed by the Procuring Entity to act as the Architect for the purposes of the Contract and named in the Special Conditions of Contract, or other person appointed from time to time by the Procuring Entity and notified to the Contractor
- **"Provisional Sum"** means a sum (if any) which is specified in the Contract as a provisional sum, for the execution of any part of the Works or for the supply of Plant, Materials or services under Sub-Clause 13.5 [Provisional Sums].
- "Retention Money" means the accumulated retention moneys which the Procuring Entity retains under Sub-Clause 14.3 [Application for Interim Payment Certificates] and pays under Sub-Clause 14.9 [Payment of Retention Money].
- "Schedules" means the document(s) entitled schedules, completed by the Contractor and submitted with the Form of Tender, as included in the Contract.
- "Section" means a part of the Works specified in the Special Conditions of Contract as a Section (if any)
- "Site Investigation Reports" are those reports that may be included in the tendering documents which a ref actual and interpretative about the surface and sub-surface condition sat the Site.
- "Site" means the places where the Permanent Works are to be executed, including storage and working areas, and to which Plant and Materials are to be delivered, and any other places as may be specified in the Contract as forming part of the Site.
- "Specification" means the document entitled specification, as included in the Contract, and any additions and modifications to the specification in accordance with the Contract. Such document specifies the Works.
- "Start Date" or "Commencement Date" is the latest date when the Contractor shall commence execution of the Works. It does not necessarily coincide with the Site possession date(s).
- "Statement" means a statement submitted by the Contractor as part of an application, under Clause 14 [Contract Price and Payment], for a payment certificate.
- "Subcontractor" means any person named in the Contract as a subcontractor, or any person appointed as a subcontractor, for a part of the Works.
- "Taking-Over Certificate" means a certificate issued under Clause 10 [Procuring Entity's Taking Over].
- "Temporary Works" means all temporary works of every kind (other than Contractor's Equipment) required on Site for the execution and completion of the Permanent Works and the remedying of any defects.
- "Temporary works" means works designed, constructed, installed, and removed by the Contractor which are needed for construction or installation of the Works.
- **"Tender"** means the Form of Tender and all other documents which the Contractor submitted with the Form of Tender, as included in the Contract.
- "Tests after Completion" means the tests (if any) which are specified in the Contract and which are carried out in

accordance with the Specification after the Works or a Section (as the case may be) are taken over by the Procuring Entity.

- "Testson Completion" means the tests which are specified in the Contractor agreed by both Parties or instructed as a Variation, and which are carried out under Clause 9 [Tests on Completion] before the Works or a Section (as the case may be) are taken over by the Procuring Entity.
- "Time for Completion" means the time for completing the Works or a Section (as the case may be) as stated in the Special Conditions of Contract (with any extension calculated from the Commencement Date.
- "Unforeseeable" means not reasonably foreseeable by an experienced contractor by the Base Date.
- "Variation" means any change to the Works, which is instructed or approved as a variation under Clause 13 [Variations and Adjustments].
- "Works" means the items the Procuring Entity requires the Contractor to undertake as defined in the Appendix to Conditions of Contract. "Works" may also mean the Permanent Works and the Temporary Works, or either of them as appropriate.

#### 1.2 Interpretation

In the Contract, except where the context requires otherwise:

- a) Words indicating one gender include all genders;
- b) words indicating the singular also include the plural and words indicating the plural also include the singular;
- c) provisions including the word "agree", "agreed" or "agreement" require the agreement to be recorded in writing;
- d) "written" or "in writing" means hand-written, type-written, printed or electronically made, and resulting in a permanent record; and

The marginal words and other headings shall not be taken into consideration in the interpretation of these Conditions.

#### 1.3 Communications

- 1.3.1 Wherever these Conditions provide for the giving or issuing of approvals, certificates, consents, determinations, notices, requests and discharges, these communications shall be:
  - a) In writing and delivered by hand (against receipt), sent by mail or courier, or transmitted using any of the agreed systems of electronic transmission as stated in the Special Conditions of Contract; and
  - b) delivered, sent, or transmitted to the address for the recipient's communications as stated in the Special Conditions of Contract. However:
    - i) if the recipient gives notice of another address, communications shall thereafter be delivered accordingly; and
    - ii) if the recipient has not stated otherwise when requesting an approval or consent, it may be sent to the address from which the request was issued.
- 1.32 Approvals, certificates, consents and determinations shall not be unreasonably withheld or delayed. When a certificate is issued to a Party, the certifier shall send a copy to the other Party. When a notice is issued to a Party, by the other Party or the Engineer, a copy shall be sent to the Architect or the other Party, as the case may be.

# 1.4 Law and Language

- **1.41** The Contract shall be governed by the laws of **Kenya**.
- 1.4.2 The ruling language of the Contract shall be English.

# 1.5 Priority of Documents

The documents forming the Contract are to be taken as mutually explanatory of one another. For the purposes of interpretation, the priority of the documents shall be in accordance with the following sequence:

- a) The Contract Agreement,
- b) The Letter of Acceptance,
- c) The Special Conditions Part A,
- d) the Special Conditions Part B
- e) the General Conditions of Contract
- f) the Form of Tender,
- g) the Specifications and Bills of Quantities
- h) the Drawings, and
- i) the Schedules and any other documents forming part of the Contract.

If an ambiguity or discrepancy is found in the documents, the Architect shall issue any necessary clarification or instruction.

#### 1.6 Contract Agreement

The Parties shall enter into a Contract Agreement within 14 days after the Contractor receives the Contract Agreement, unless the Special Conditions establish otherwise. The Contract Agreement shall be based upon the formannexed to the Special Conditions. The costs of stamp duties and similar charges (if any) imposed by law in connection with entry into the Contract Agreement shall be borne by the Procuring Entity.

## 1.7 Assignment

The Contractor shall not assign the whole or any part of the Contract or any benefit or interest in or under the Contract. However, the contractor:

- a) May as sign the whole or any part with the prior consent of the Procuring Entity, and
- b) may, as security in favor of a bank or financial institution, assign its right to moneys due, or to become due, under the Contract.

# 1.8 Care and Supply of Documents

- 1.8.1 The Specifications and Drawings shall be in the custody and care of the Procuring Entity. Unless otherwise stated in the Contract, two copies of the Contract and of each subsequent Drawings and Bills of Quantities shall be supplied to the Contractor, who may make or request further copies at the cost of the Contractor.
- 1.8.2 Each of the Contractor's Documents shall be in the custody and care of the Contractor, unless and until taken over bythe Procuring Entity. Unless otherwise stated in the Contract, the Contractor shall supply to the Architect two copies of each of the Contractor's Documents.
- 1.8.3 The Contractor shall keep, on the Site, a copy of the Contract, publications named in the Specification, the Contractor's Documents (if any), the Drawings and Variations and other communications given under the Contract. The Procuring Entity's Personnel shall have the right of access to all these documents at all reasonable times.
- 1.84 If a Party becomes aware of an error or defect in a document which was prepared for use in executing the Works, the Party shall promptly give notice to the other Party of such error or defect.

# 1.9 Timely provision of Drawings or Instructions

- 1.9.1 The Contractor shall give notice to the Architect whenever the Works are likely to be delayed or disrupted if any necessary drawing or instruction is not issued to the Contractor within a particular time, which shall be reasonable. The notice shall include details of the necessary drawing or instruction, details of why and by when it should be issued, and the nature and amount of the delay or disruption likely to be suffered if it is late.
- 1.92 If the Contractor suffers delay and/or incurs Cost as a result of a failure of the Architect to issue the notified drawing or instruction within a time which is reasonable and is specified in the notice with supporting details, the Contractor shall give a further notice to the Architect and shall be entitled subject to Sub-Clause 20.1 [Contractor's Claims] to:
  - a) an extension of time for any such delay, if completion is or will be delayed, under Sub-Clause 8.4 [Extension of Time for Completion], and

- b) payment of any other associated costs accrued, which shall be included in the Contract Price.
- 1.93 After receiving this further notice, the Architect shall proceed in accordance with Sub-Clause 3.5 [Determinations] to agree or determine these matters.
- However, if and to the extent that the Architect failure was caused by any error or delay by the Contractor, including an error in, or delay in the submission of, any of the Contractor's Documents, the Contractor shall not be entitled to such extension of time, or costs accrued.

## 1.10 Procuring Entity's Use of Contractor's Documents

- 1.10.1 As agreed between the Parties, the Contractor shall retain the copyright and other intellectual property rights in the Contractor's Documents and other design documents made by (or on behalf of) the Contractor.
- 1.10.2 The Contractor shall be deemed (by signing the Contract) to give to the Procuring Entity a non-terminable transferable non-exclusive royalty-free license to copy, use and communicate the Contractor's Documents, including making and using modifications of them. This license shall:
  - a) apply throughout the actual or intended working life (whichever is longer) of the relevant parts of the Works,
  - b) entitle any person in proper possession of the relevant part of the Works to copy, use and communicate the Contractor's Documents for the purposes of completing, operating, maintaining, altering, adjusting, repairing and demolishing the Works, and
  - c) in the case of Contractor's Documents which are in the form of computer programs and other software, permit their use on any computer on the Site and other places as envisaged by the Contract, including replacements of any computers supplied by the Contractor.
- 1.103 The Contractor's Documents and other design documents made by (or on behalf of) the Contractor shall not, without the Contractor's consent, be used, copied or communicated to a third party by (or on behalf of) the Procuring Entity for purposes other than those permitted under Sub-Clause 1.10.2.

## 1.11 Contractor's Use of Procuring Entity's Documents

As agreed between the Parties, the Procuring Entity shall retain the copyright and other intellectual property rights in the Specification, the Drawings and other documents made by (or on behalf of) the Procuring Entity. The Contractor may, at his cost, copy, use, and obtain communication of these documents for the purposes of the Contract. They shall not, without the Procuring Entity's consent, be copied, used or communicated to a third party by the Contractor, except as necessary for the purposes of the Contract.

### 1.12 Confidential Details

- 1.12.1 The Contractor's and the Procuring Entity's Personnel shall ensure confidentiality at all times. The confidentiality shall survive termination or completion of the contract. They shall disclose all such confidential and other information as may be reasonably required in order to verify compliance with the Contract and allow its proper implementation.
- 1.122 The Contractor's and the Procuring Entity's Personnel shall also treat the details of the Contract as private and confidential, except to the extent necessary to carry out their respective obligations under the Contract or to comply with applicable Laws. Each of them shall not publish or disclose any particulars of the Works prepared by the other Party without the previous agreement of the other Party. However, the Contractor shall be permitted to disclose any publicly available information, or information otherwise required to establish his qualifications to compete for other projects.

## 1.13 Compliance with Laws

The Contractor shall, in performing the Contract, comply with applicable Laws. Unless otherwise stated in the Special Conditions of Contract:

a) The Procuring Entity shall have obtained (or shall obtain) the planning, zoning, building permit or similar permission for the Permanent Works, and any other permissions described in the Specifications as having been (or to be) obtained by the Procuring Entity; and the Procuring Entity shall indemnify and hold the Contractor harmless against and from the consequences of any failure to do so; and

b) the Contractor shall give all notices, pay all taxes, duties and fees, and obtain all permits, licenses and approvals, as required by the Laws in relation to the execution and completion of the Works and the remedying of any defects; and the Contractor shall indemnify and hold the Procuring Entity harmless against and from the consequences of any failure to do so, unless the Contractor is impeded to accomplish these actions and shows evidence of its diligence.

#### 1.14 Joint and Several Liability

If the Contractor constitutes (under applicable Laws) a joint venture, consortium or other unincorporated grouping of two or more persons:

- a) These persons shall be deemed to be jointly and severally liable to the Procuring Entity for the performance of the Contract;
- b) these persons shall notify the Procuring Entity of their leader who shall have authority to bind the Contractor and each of these persons; and
- c) the Contractor shall not alter its composition or legal status without the prior consent of the Procuring Entity.

#### 1.15 Inspections and Audit by the Procuring Entity

Pursuant to paragraph 2.2(e). of Appendix B to the General Conditions, the Contractor shall permit and shall cause its subcontractors and sub-consultants to permit, the Public Procurement Regulatory Authority, Procuring Entity and/or persons appointed or designated by the Government of Kenya to inspect the Site and/or the accounts and records relating to the procurement process, selection and/or contract execution, and to have such accounts and records audited by auditors appointed by the Procuring Entity if requested by the Procuring Entity. The Contractor's and its Subcontractors' and sub-consultants' attention is drawn to Sub-Clause 15.6 (Fraud and Corruption) which provides, inter alia, that acts intended to materially impede the exercise ofthe Procuring Entity's inspection and audit rights constitute a prohibited practice subject to contract termination (as well as to a determination of in eligibility pursuant to the Procuring Entity's prevailing sanctions procedures).

#### 2 THE PROCURING ENTITY

# 2.1 Right of Access to the Site

- 21.1 The Procuring Entity shall give the Contractor right of access to, and possession of, all parts of the Site within the time (or times) stated in the **Special Conditions of Contract.** The right and possession may not be exclusive to the Contractor. If, under the Contract, the Procuring Entity is required to give (to the Contractor) possession of any foundation, structure, plant or means of access, the Procuring Entity shall do so in the time and manner stated in the Specification. However, the Procuring Entity may withhold any such right or possession until the Performance Security has been received.
- If no such time is stated in the Special Conditions of Contract, the Procuring Entity shall give the Contractor right of access to, and possession of, the Site within such times as required to enable the Contractor to proceed without disruption in accordance with the programme submitted under Sub-Clause 8.3 [Programme].
- 213 If the Contractor suffers delay and/or incurs Cost as a result of a failure by the Procuring Entity to give any such right or possession within such time, the Contractor shall give notice to the Architect and shall be entitled subject to Sub-Clause 20.1 [Contractor's Claims] to:
  - a) an extension of time for any such delay, if completion is or will be delayed, under Sub-Clause 8.4 [Extension of Time for Completion], and
  - b) payment of any such Cost-plus profit, which shall be included in the Contract Price.
- 2.1.4 After receiving this notice, the Architect shall proceed in accordance with Sub-Clause 3.5 [Determinations] to agree or determine these matters.
- However, if and to the extent that the Procuring Entity's failure was caused by any error or delay by the Contractor, including an error in, or delay in the submission of, any of the Contractor's Documents, the Contractor shall not be entitled to such extension of time, Cost or profit.

## 22 Permits, Licenses or Approvals

- The Procuring Entity shall provide, at the request of the Contractor, such reasonable assistance as to allow the Contractor to obtain properly:
  - a) Copies of the Laws of Kenya which are relevant to the Contract but are not readily available, and
  - b) any permits, licenses or approvals required by the Laws of Kenya:
    - i) which the Contractor is required to obtain under Sub-Clause 1.13 [Compliance with Laws],
    - ii) for the delivery of Goods, including clearance through customs, and
    - iii) for the export of Contractor's Equipment when it is removed from the Site.

#### 23 Procuring Entity's Personnel

The Procuring Entity shall be responsible for ensuring that the Procuring Entity's Personnel and the Procuring Entity's other contractors on the Site:

- a) co-operate with the Contractor's efforts under Sub-Clause 4.6 [Co-operation], and
- b) take actions similar to those which the Contractor is required to take under sub-paragraphs (a), (b) and (c) of Sub-Clause 4.8 [Safety Procedures] and under Sub-Clause 4.18 [Protection of the Environment].

#### **24** Procuring Entity's Financial Arrangements

The Procuring Entity shall make and maintain all necessary financial arrangements which will enable the Procuring Entity to pay the Contract Price punctually (as estimated at that time) in accordance with Clause14 [Contract Price and Payment].

#### 3 THE ENGINEER

# 3.1 Architect Duties and Authority

- 3.1.1 The Procuring Entity shall appoint the Architect who shall carry out the duties as signed to him in the Contract. The Architect staff shall include suitably qualified Assistants and other professionals who are competent to carry out these duties. The Architect Name and Address shall be provided in the **Special Conditions of Contract.**
- 3.12 The Architect shall have no authority to amend the Contract.
- 3.13 The Architect May exercise the authority attributable to the Architect as specified in or necessarily to be implied from the Contract. If the Architectis required to obtain the approval of the Procuring Entity before exercising a specified authority, the requirements shall be as stated in the Special Conditions of Contract. The Procuring Entity shall promptly inform the Contractor of any change to the authority attributed to the Engineer.
- 3.14 However, whenever the Architect exercises a specified authority for which the Procuring Entity's approvalis required, then (for the purposes of the Contract) the contractor shall require the Architect toprovideevidence of such approval before complying with the instruction.
- 3.15 Except as otherwise stated in these Conditions:
  - a) Whenever carrying out duties or exercising authority, specified in or implied by the Contract, the Architect shallbedeemedtoactfortheProcuring Entity;
  - b) the Architect has no authority to relieve either Party of any duties, obligations or responsibilities under the Contract;
  - any approval, check, certificate, consent, examination, inspection, instruction, notice, proposal, request, test, or similar act by the Architect (including absence of disapproval) shall not relieve the Contractor from any responsibility he has under the Contract, including responsibility for errors, omissions, discrepancies and non-compliances; and
  - d) any act by the Architect in response to a Contractor's request shall be notified in writing to the Contractor within 14 days of receipt.

#### 3.1.6 The following provisions shall apply:

The Architect shall obtain the specific approval of the Procuring Entity before taking action under thefollowing Sub-Clauses of these Conditions:

- a) Sub-Clause 4.12: agreeing or determining an extension of time and/or additional cost.
- b) Sub-Clause 13.1: instructing a Variation, except;
  - i) In an emergency situation as determined by the Engineer, or
  - ii) If such a Variation would increase the Accepted Contract Amount by less than the percentage specified in the **Special Conditions of Contract.**
- c) Sub-Clause 13.3: Approving a proposal for Variation submitted by the Contractor in accordance with Sub Clause 13.1 or 13.2.
- d) Sub-Clause 13.4: Specifying the amount payable in each of the applicable three currencies.
- 3.1.7 Not withstanding the obligation, as set out above, to obtain approval, if, in the opinion of the Engineer, an emergency occurs affecting the safety of life or of the Works or of adjoining property, he may, without relieving the Contractor of any of his duties and responsibility under the Contract, instruct the Contractor to execute all such work or to do all such things as may, in the opinion of the Engineer, be necessary to abate or reduce the risk. The Contractor shall forth with comply, despite the absence of approval of the Procuring Entity, with any such instruction of the Engineer. The Architect shall determine an addition to the Contract Price, in respect of such instruction, in accordance with Clause 13 and shall notify the Contractor accordingly, with a copy to the Procuring Entity.

# 3.2 Delegation by the Engineer

- 32.1 The Architect may from time to time assign duties and delegate authority to assistants and may also revoke such assignment or delegation. These assistants may include a resident Engineer, and/or independent inspectors appointed to inspect and/ or test items of Plant and/or Materials. The assignment, delegation or revocation shall be in writing and shall not take effect until copies have been received by both Parties. However, unless otherwise agreed by both Parties, the Architect shall not delegate the authority to determine any matter in accordance with Sub-Clause 3.5 [Determinations].
- Each assistant, to whom duties have been assigned or authority has been delegated, shall only be authorized to issue instructions to the Contractor to the extent defined by the delegation. Any approval, check, certificate, consent, examination, inspection, instruction, notice, proposal, request, test, or similar act by an assistant, in accordance with the delegation, shall have the same effect as though the act had been an act of the Engineer. However:
  - a) Any failure to disapprove any work, Plant or Materials shall not constitute approval, and shall therefore not prejudice the right of the Architect to reject the work, Plant or Materials;
  - b) If the Contractor questions any determination or instruction of an assistant, the Contractor may refer the matter to the Engineer, who shall promptly confirm, reverse or vary the determination or instruction.

## 33 Instructions of the Engineer

- 33.1 The Architect may issue to the Contractor (at anytime) instructions and additional or modified Drawings which may benecessary for the execution of the Works and the remedying of any defects, all in accordance with the Contract. The Contractor shall only take instructions from the Engineer, or from an assistant to whom the appropriate authority has been delegated under Clause 3.2.1.
- The Contractor shall comply with the instructions given by the Architect or delegated assistant, on any matter related to the Contract. Whenever practicable, their instructions shall be given in writing. If the Architec tor a delegated assistant:
  - a) Gives an oral instruction,
  - b) receives a written confirmation of the instruction, from (or on behalf of) the Contractor, within two working days after giving the instruction, and

c) does not reply by issuing a written rejection and/or instruction within two working days after receiving the confirmation,

Then the confirmation shall constitute the written instruction of the Architect or delegated assistant (as the case may be).

# 3.4 Replacement of the Engineer

If the Procuring Entity intends to replace the Engineer, the Procuring Entity shall, in not less than 21 days before the intended ateo freplacement, give notice to the Contractor of the name, address and relevant experience of the intended person to replace the Engineer.

#### 35 Determinations

- 35.1 Whenever these Conditions provide that the Architect shall proceed in accordance with this Sub-Clause 3.5 to agreeor determine any matter, the Architect shall consult with each Party in an endeavor to reach agreement. If agreement is not achieved, the Architect shall make a fair determination in accordance with the Contract, taking due regard of all relevant circumstances.
- 3.5.1 The Architect shall give notice to both Parties of each agree mentor determination, with supporting particulars, within 30 days from the receipt of the corresponding claim or request except when otherwise specified. Each Party shall give effect to each agreement or determination unless and until revised under Clause 20 [Claims, Disputes and Arbitration].

#### 4 THE CONTRACTOR

# 4.1 Contractor's General Obligations

- 4.1.1 The Contractor shall design (to the extent specified in the Contract), execute and complete the Works in accordance with the Contract and with the Architect instructions, ands hall remedy any defects in the Works.
- 4.1.2 The Contractor shall provide the Plant and Contractor's Documents specified in the Contract, and all Contractor's Personnel, Goods, consumables and other things and services, whether of a temporary or permanent nature, required in and for this design, execution, completion and remedying of defects.
- 4.13 All equipment, material, and services to be incorporated in or required for the Works shall have their origin in any eligible source country.
- 4.14 The Contractor shall be responsible for the adequacy, stability and safety of all Site operations and of all methods of construction. Except to the extent specified in the Contract, the Contractor (i) shall be responsible for all Contractor's Documents, Temporary Works, and such design of each item of Plant and Materials as is required for the item to be in accordance with the Contract, and (ii) shall not otherwise be responsible for the designor specification of the Permanent Works.
- 4.15 The Contractor shall, whenever required by the Engineer, submit details of the arrangements and methods which the Contractor proposes to adopt for the execution of the Works. No significant alteration to these arrangements and methods shall be made without this having previously been notified to the Engineer.
- 4.1.6 If the Contract specifies that the Contractor shall design any part of the Permanent Works, then unless otherwise stated in the Special Conditions:
  - a) The Contractor shall submit to the Architect the Contractor's Documents for this part in accordance with the procedures specified in the Contract;
  - b) these Contractor's Documents shall be in accordance with the Specification and Drawings, shall be written in the language for communications defined in Sub-Clause 1.4 [Law and Language], and shall include additional information required by the Architect to add to the Drawings for co-ordination of each Party's designs;
  - c) the Contractor shall be responsible for this part and it shall, when the Works are completed, befit for such purposes for which the part is intended as are specified in the Contract; and
  - d) prior to the commencement of the Tests on Completion, the Contractor shall submit to the Architectthe "as-built" documents and, if applicable, operation and maintenance manuals in accordance with the

Specification and in sufficient detail for the Procuring Entity to operate, maintain, dismantle, reassemble, adjust and repair this part of the Works. Such part shall not be considered to be completed for the purposes of taking-over under Sub-Clause 10.1 [Taking Over of the Works and Sections] until these documents and manuals have been submitted to the Engineer.

#### 42 Performance Security

- 421 The Contractor shall obtain (at his cost) a Performance Security for proper performance, in the amount stated in the **Special Conditions of Contract** and denominated in the currency (ies) of the Contract or in a freely convertible currency acceptable to the Procuring Entity. If an amount is not stated in the Special Conditions of Contract, this Sub-Clause shall not apply.
- The Contractor shall deliver the Performance Security to the Procuring Entity within 30 days after receiving the Notification of Award and shall send a copy to the Engineer. The Performance Security shall be issued by a reputable bank selected by the Contractor and shall be in the form annexed to the Special Conditions, as stipulated by the Procuring Entity in the Special Conditions of Contract, or in another form approved by the Procuring Entity.
- The Contractor shall ensure that the Performance Security is valid and enforceable until the Contractor has executed and completed the Works and remedied any defects. If the terms of the Performance Security specify its expiry date, and the Contractor has not become entitled to receive the Performance Certificate by the date 30 days prior to the expiry date, the Contractor shall extend the validity of the Performance Security until the Works have been completed and any defects have been remedied.
- The Procuring Entity shall not make a claim under the Performance Security, except for amounts to which the Procuring Entity is entitled under the Contract.
- The Procuring Entity shall indemnify and hold the Contractor harmless against and from all damages, losses and expenses (including legal fees and expenses) resulting from a claim under the Performance Security to the extent to which the Procuring Entity was not entitled to make the claim.
- 42.6 The Procuring Entity shall return the Performance Security to the Contractor within 14 days after receiving a copy of the Taking-Over Certificate.
- Without limitation to the provisions of the rest of this Sub-Clause, whenever the Architect determines an addition or a reduction to the Contract Price as a result of a change in cost and/ or legislation, or as a result of a Variation, amounting to more than 25 percent of the portion of the Contract Price payable in a specific currency, the Contractor shall at the Architect request promptly increase, or may decrease, as the case may be, the value of the Performance Security in that currency by an equal percentage.

#### 43 Contractor's Representative

- 43.1 The Contractor shall appoint the Contractor's Representative and shall give him all authority necessary to act on the Contractor's behalf under the Contract. The Contractor's Representative's Name and Address shall be provided in the **Special Conditions of Contract.**
- Unless the Contractor's Representative **is named in the Contract**, the Contractor shall, prior to the Commencement Date, submit to the Architect for consent the name and particulars of the person the Contractor proposes to appoint as Contractor's Representative. If consent is with held or subsequently revoked in terms of Sub-Clause 6.9 [Contractor's Personnel], or if the appointed person fails to act as Contractor's Representative, the Contractor shall similarly submit the name and particulars of an other suitable person for such appointment.
- The Contractor shall not, without the prior consent of the Engineer, revoke the appointment of the Contractor's Representative or appoint are placement.
- 43.4 The whole time of the Contractor's Representative shall be given to directing the Contractor's performance of the Contract. If the Contractor's Representative is to be temporarily absent from the Site during the execution of the Works, a suitable replacement person shall be appointed, subject to the Architect prior consent, and the Architect shall be notified accordingly.
- The Contractor's Representative shall, on behalf of the Contractor, receive instructions under Sub-Clause 3.3 [Instructions of the Engineer].

- 43.6 The Contractor's Representative may delegate any powers, functions and authority to any competent person, and may at any time revoke the delegation. Any delegation or revocation shall not take effect until the Architect has received prior notice signed by the Contractor's Representative, naming the person and specifying the powers, functions and authority being delegated or revoked.
- 43.7 The Contractor's Representative shall be fluent in the language for communications defined in Sub-Clause 1.4 [Law and Language]. If the Contractor's Representative's delegates are not fluent in the said language, the Contractor shall make competent interpreter savailable during all working hours in a number deemed sufficient by the Engineer.

#### 4.4 Sub-contractors

- 4.4.1 The Contractor shall not subcontract the whole of the Works. The contractor may however subcontract the works as provided in Clause 34.2.
- The Contractor shall be responsible for the acts or defaults of any Subcontractor, his agents or employees, as if theyweret heacts or defaults of the Contractor. Unless otherwise stated in the Special Conditions:
  - a) The Contractor shall not be required to obtain consent to suppliers solely of Materials, or to a subcontract for which the Subcontractor is named in the Contract;
  - b) The prior consent of the Procuring Entity shall be obtained to other proposed Subcontractors;
  - c) the Contractor shall give the Procuring Entity not less than 14 days' notice of the intended date of the commencement of each Subcontractor's work, and of the commencement of such work on the Site; and
  - d) each subcontract shall include provisions which would entitle the Procuring Entity to require the subcontract to be assigned to the Procuring Entity under Sub-Clause 4.5 [Assignment of Benefit of Subcontract] (if or when applicable) or in the event of termination under Sub-Clause 15.2 [Termination by Procuring Entity].
- The Contractor shall ensure that the requirements imposed on the Contractor by Sub-Clause 1.12 [Confidential Details] apply equally to each Subcontractor.
- 4.4.4 Wher epracticable, the Contractor shall give fair and reasonable opportunity for contractors from Kenya to be appointed as Subcontractors.

## 45 Assignment of Benefit of Subcontract

If a Subcontractor's obligations extend beyond the expiry date of the relevant Defects Notification Period and the Engineer, prior to this date, instructs the Contractor to assign the benefit of such obligations to the Procuring Entity, then the Contractor shall do so. Unless otherwise stated in the assignment, the Contractor shall have no liability to the Procuring Entity for the work carried out by the Subcontractor after the assignment takes effect.

#### 4.6 Co-operation

- 4.6.1 The Contractor shall, as specified in the Contract or as instructed by the Engineer, allow appropriate opportunities for carrying out work to:
  - a) The Procuring Entity's Personnel,
  - b) Any other contractors employed by the Procuring Entity, and
  - c) The personnel of any legally constituted public authorities, who may be employed in the execution on or near the Site of any work not included in the Contract.
- Any such instruction shall constitute a Variation if and to the extent that it cause sthe Contractor to suffer delays and/ortoincur Unforeseeable Cost. Services for these personnel and other contractors may include the use of Contractor's Equipment, Temporary Works or access arrangements which are the responsibility of the Contractor.
- 463 If, under the Contract, the Procuring Entity is required to give to the Contractor possession of any foundation, structure, plant or means of access in accordance with Contractor's Documents, the Contractor shall submit such documents to the Architect in the time and manner stated in the Specification.

### 4.7 Setting Out of the Works

- 4.7.1 The Contractor shall set out the Works in relation to original points, lines and levels of reference specified in the Contractor notified by the Engineer. The Contractor shall be responsible for the correct positioning of all parts of the Works, and shall rectify any error in the positions, levels, dimensions or alignment of the Works.
- 4.72 The Procuring Entity shall be responsible for any errors in these specified or notified items of reference, but the Contractor shall use reasonable efforts to verify their accuracy before they are used.
- 4.73 If the Contractor suffers delay and/or incurs Cost from executing work which was necessitated by an errorin these items of reference, and an experienced contractor could not reasonably have discovered such error and avoided this delay and/ or Cost, the Contractor shall give notice to the Architect and shall be entitled subject to Sub-Clause 20.1 [Contractor's Claims] to:
  - a) an extension of time for any such delay, if completion is or will be delayed, under Sub-Clause 8.4 [Extension of Time for Completion], and
  - b) payment of any such costs accrued, which shall be included in the Contract Price.
- 4.7.4 After receiving this notice, the Architect shall proceed in accordance with Sub-Clause 3.5 [Determinations] to agree or determine (i) whether and (if so) to what extent the error could not reasonably have been discovered, and (ii) the matters described in sub-paragraphs (a) and (b) above related to thise.

# 4.8 Safety Procedures

The Contractor shall:

- a) Comply with all applicable safety regulations,
- b) Takec are for the safety of all persons entitled to be on the Site,
- c) Use reasonable efforts to keep the Site and Works clear of unnecessary obstruction so as to avoid danger to these persons,
- d) provide fencing, lighting, guarding and watching of the Works until completion and taking over under Clause 10 [Procuring Entity's Taking Over], and
- e) provide any Temporary Works (including roadways, footways, guards and fences) which may be necessary, because of the execution of the Works, for the use and protection of the public and of owners and occupiers of adjacent land.

# 49 Quality Assurance

- 49.1 The Contractor shall institute a quality assurance system to demonstrate compliance with the requirements of the Contract. The system shall be in accordance with the details stated in the Contract. The Architect shall be entitled a audit any aspect of the system.
- Details of all procedures and compliance documents shall be submitted to the Architectf or information before each design and execution stage is commenced. When any document of a technical nature is issued to the Engineer, evidence of the prior approval by the Contractor itself shall be apparent on the document itself.

Compliance with the quality assurance system shall not relieve the Contractor of any of his duties, obligations or responsibilities under the Contract.

## 4.10 Site Data

- 4.10.1 The Procuring Entity shall have made available to the Contractor for his information, prior to the Base Date, all relevant data in the Procuring Entity's possession on sub-surface and hydrological conditions at the Site, including environmental aspects. The Procuring Entity shall similarly make available to the Contractor all such data which come into the Procuring Entity's possession after the Base Date. The Contractor shall be responsible for interpreting all such data.
- 4.102 To the extent which was practicable (taking account of cost and time), the Contractor shall be deemed to have obtained all necessary information as to risks, contingencies and other circumstances which may influence or affect the Tender or Works. To the same extent, the Contractor shall be deemed to have inspected and examined

the Site, its surroundings, the above data and other available information, and to have been satisfied before submitting the Tender as to all relevant matters, including (without limitation):

- a) The form and nature of the Site, including sub-surface conditions,
- b) the hydrological and climatic conditions,
- c) the extent and nature of the work and Goods necessary for the execution and completion of the Works and the remedying of any defects,
- d) the Laws, procedures and labour practices of Kenya, and
- e) the Contractor's requirements for access, accommodation, facilities, personnel, power, transport, water and other services.

#### 4.11 Sufficiency of the Accepted Contract Amount

- 4.11.1 TheContractor shall be deemed to:
  - a) Have satisfied itself as to the correctness and sufficiency of the Accepted Contract Amount, and
  - b) have based the Accepted Contract Amount on the data, interpretations, necessary information, inspections, examinations and satisfaction as to all relevant matters referred to in Sub-Clause 4.10 [Site Data].
- 4.112 Unless otherwise stated in the Contract, the Accepted Contract Amount covers all the Contractor's obligations under the Contract (including those under Provisional Sums, if any) and all things necessary for the proper execution and completion of the Works and the remedying of any defects.

#### 4.12 Unforeseeable Physical Conditions

- 4.12.1 In this Sub-Clause, "physical conditions" means natural physical conditions and man-made and other physical obstructions and pollutants, which the Contractor encounters at the Site when executing the Works, including sub-surface and hydrological conditions but excluding climatic conditions.
- 4.12.2 If the Contractor encounters adverse physical conditions which he considers to have been Unforeseeable, the Contractor shall give notice to the Architect as soon as practicable.
- 4.123 This notice shall describe the physical conditions, so that they can be inspected by the Architect and shall set out the reasons why the Contractor considers them to be Unforeseeable. The Contractor shall continue executing the Works, using such proper and reasonable measures as are appropriate for the physical conditions, and shall comply with any instructions which the Architect may give. If an instruction constitutes a Variation, Clause 13 [Variations and Adjustments] shall apply.
- 4.12.4 If and to the extent that the Contractor encounters physical conditions which are Unforeseeable, gives such a notice, and suffers delay and/or incurs Cost due to these conditions, the Contractor shall be entitled subject to notice under Sub-Clause 20.1 [Contractor's Claims] to:
  - a) an extension of time for any such delay, if completion is or will be delayed, under Sub-Clause 8.4 [Extension of Time for Completion], and
  - b) payment of any such Cost, which shall be included in the Contract Price.
- 4.125 Upon receiving such notice and inspecting and/or investigating these physical conditions, the Architect shall proceed in accordance with Sub-Clause 3.5 [Determinations] to agree or determine (i) whether and (if so) to what extent these physical conditions were Unforeseeable, and (ii) the matters described in sub-paragraphs (a) and (b) above related to this extent.
- 4.126 However, before additional Cost is finally agreed or determined under sub-paragraph (ii), the Architect may also review whether other physical conditions in similar parts of the Works (if any) were more favorable than could reasonably have been foreseen when the Contractor submitted the Tender. If and to the extent that these more favorable conditions were encountered, the Architect may proceed in accordance with Sub-Clause 3.5

[Determinations] to agree or determine the reductions in Cost which were due to these conditions, which may be included (as deductions) in the Contract Price and Payment Certificates. However, the net effect of all adjustments under sub-paragraph (b) and all these reductions, for all the physical conditions encountered in similar parts of the Works, shall not result in a net reduction in the Contract Price.

4.12.7 The Architect shall take account of any evidence of the physical conditions foreseen by the Contractorwhen submitting the Tender, which shall be made available by the Contractor, but shall not be bound by the Contractor's interpretation of any such evidence.

# 4.13 Rights of Way and Facilities

Unless otherwise specified in the Contract the Procuring Entity shall provide effective access to and possession of the Site including special and/or temporary rights-of-way which are necessary for the Works. The Contractor shall obtain, at his risk and cost, any additional rights of way or facilities out side the Site which he may require for the purposes of the Works.

#### 4.14 Avoidance of Interference

- 4.14.1 The Contractor shall not interfere unnecessarily or improperly with:
  - a) The convenience of the public, or
  - b) The access to and use and occupation of all roads and foot paths, irrespective of whether they are public or in the possession of the Procuring Entity or of others.
- 4.14.2 The Contractor shall indemnify and hold the Procuring Entity harmless against and from all damages, losses and expenses (including legal fees and expenses) resulting from any such unnecessary or improper interference.

#### 4.15 Access Route

- 4.15.1 The Contractor shall be deemed to have been satisfied as to the suitability and availability of access routes to the Site at Base Date. The Contractor shall use reasonable efforts to prevent any road or bridge from being damaged by the Contractor's traffic or by the Contractor's Personnel. These efforts shall include the proper use of appropriate vehicles and routes.
- 4.15.2 Except as otherwise stated in these Conditions:
  - a) The Contractor shall (as be tween the Parties) be responsible for any maintenance which may be required for his use of access routes;
  - b) the Contractor shall provide all necessary signs or directions along access routes, and shall obtain any permission which may be required from the relevant authorities for his use of routes, signs and directions:
  - c) the Procuring Entity shall not be responsible for any claims which may arise from the use or otherwise of any access route;
  - d) the Procuring Entity does not guarantee the suitability or a vailability of particular access routes; and
  - e) Costs due to non-suitability or non-availability, for the use required by the Contractor, of access routes shall be borne by the Contractor.

#### 4.16 Transport of Goods

Unless otherwise stated in the Special Conditions:

- a) the Contractor shall give the Architect not less than 21 days' notice of the date on which any Plant or a major item of other Goods will be delivered to the Site;
- b) the Contractor shall be responsible for packing, loading, transporting, receiving, unloading, storing and protecting all Goods and other things required for the Works; and
- c) the Contractor shall indemnify and hold the Procuring Entity harmless against and from all damages, losses and expenses (including legal fees and expenses) resulting from thetransport of Goods and shall negotiate and pay all claims arising from their transport.

# 4.17 Contractor's Equipment

The Contractor shall be responsible for all Contractor's Equipment. When brought on to the Site, Contractor's Equipment shall be deemed to be exclusively intended for the execution of the Works. The Contractor shall not remove from the Site any major items of Contractor's Equipment without the consent of the Engineer. However, consent shall not be required for vehicles transporting Goods or Contractor's Personnel off Site.

#### **4.18** Protection of the Environment

- 4.18.1 The contractor shall comply with the applicable environmental laws, regulations and policies.
- 4.182 The Contractor shall take all reasonable steps to protect the environment (both on and off the Site) and to limit damage and nuisance to people and property resulting from pollution, noise and other results of his operations.
- 4.183 The Contractors hall ensure that emissions, surfaced is charges and effluent from the Contractor's activities shall not exceed the values stated in the Specification or prescribed by applicable Laws.

## 4.19 Electricity, Water and Gas

- 4.19.1 The Contractor shall, except as stated below, be responsible for the provision of all power, water and other services he may require for his construction activities and to the extent defined in the Specifications, for the tests
- 4.192 The Contractor shall be entitled to use for the purposes of the Works such supplies of electricity, water, gas, and other services as may be available on the Site and of which details and prices are given in the Specifications. The Contractor shall, at his risk and cost, provide any apparatus necessary for his use of these services and for measuring the quantities consumed.
- 4.193 The quantities consumed and the amounts due (at these prices) for such services shall be agreed or determined by the Architect in accordance with Sub-Clause 2.5 [Procuring Entity's Claims] and Sub-Clause 3.5 [Determinations]. The Contractor shall pay these amounts to the Procuring Entity.

#### 4.20 Procuring Entity's Equipment and Free-Issue Materials

- 4.20.1 The Procuring Entity shall make the Procuring Entity's Equipment (if any) available for the use of the Contractor in the execution of the Works in accordance with the details, arrangements and prices stated in the Specification. Unless otherwise stated in the Specification:
  - a) The Procuring Entity shall be responsible for the Procuring Entity's Equipment, except that
  - b) the Contractor shall be responsible for each item of Procuring Entity's Equipment whilst any of the Contractor's Personnel is operating it, driving it, directing it or in possession or control of it.
- 420.1 The appropriate quantities and the amounts due (at such stated prices) for the use of Procuring Entity's Equipment shall be agreed or determined by the Architect in accordance with Sub-Clause 2.5 [Procuring Entity's Claims] and Sub-Clause 3.5 [Determinations]. The Contractor shall pay these amounts to the Procuring Entity.
- 4202 The Procuring Entity shall supply, free of charge, the "free-issue materials" (if any) in accordance with the details stated in the Specification. The Procuring Entity shall, at his risk and cost, provide these materials at the time and place specified in the Contract. The Contractor shall then visually inspect them and shall promptly give notice to the Architect of any shortage, defect or default in these materials. Unless otherwise agreed by both Parties, the Procuring Entity shall immediately rectify the notified shortage, defector default.
- 4203 After this visual inspection, the free-issue materials shall come under the care, custody and control of the Contractor. The Contractor's obligations of inspection, care, custody and control shall not relieve the Procuring Entity of liability for any shortage, defect or default not apparent from a visual inspection.

# 4.21 Progress Reports

- 4.21.1 Unless otherwise stated in the Special Conditions, monthly progress reports shall be prepared by the Contractor and submitted to the Architect in six copies. The first report shall cover the period up to the end of the first calendar month following the Commencement Date. Reports shall be submitted monthly thereafter, each within 7 days after the last day of the period to which it relates.
- 4212 Reporting shall continue until the Contractor has completed all work which is known to be outstanding at the completion date stated in the Taking-Over Certificate for the Works. Each report shall include:
  - a) charts and detailed descriptions of progress, including each stage of design (if any), Contractor's Documents, procurement, manufacture, delivery to Site, construction, erection and testing; and including these stages for work by each nominated Subcontractor (as defined in Clause 5 [NominatedSubcontractors]),
  - b) photographs showing the status of manufacture and of progress on the Site;
  - c) for the manufacture of each main item of Plant and Materials, the name of the manufacturer, manufacture location, percentage progress, and the actual or expected dates of:
    - i) commencement of manufacture,
    - ii) Contractor's inspections,
    - iii) tests, and
    - iv) shipment and arrival at the Site;
  - d) the details described in Sub-Clause 6.10 [Records of Contractor's Personnel and Equipment];
  - e) copies of quality assurance documents, test results and certificates of Materials;
  - f) list of notices given under Sub-Clause 2.5 [Procuring Entity's Claims] and notices given under Sub-Clause 20.1 [Contractor's Claims];
  - g) safety statistics, including details of any hazardous incidents and activities relating to environmental aspects and public relations; and
  - h) comparison so factual and planned progress, with details of any events or circumstances which may jeopardize the completion in accordance with the Contract, and the measures being (or to be) adopted to overcome delays.

#### 4.22 Security of the Site

Unless otherwise stated in the Special Conditions:

- a) The Contractor shall be responsible for keeping unauthorized persons off the Site, and
- b) authorized persons shall be limited to the Contractor's Personnel and the Procuring Entity's Personnel; and to any other personnel notified to the Contractor, by the Procuring Entity or the Engineer, as authorized personnel of the Procuring Entity's other contractors on the Site.

#### 4.23 Contractor's Operations on Site

- 423.1 The Contractor shall confine his operations to the Site, and to any additional areas which may be obtained by the Contractor and agreed by the Architect as additional working areas. The Contractor shall take all necessary precautions to keep Contractor's Equipment and Contractor's Personnel within the Site and these additional areas, and to keep them off adjacentl and.
- During the execution of the Works, the Contractor shall keep the Site free from all unnecessary obstruction and shall store or dispose of any Contractor's Equipment or surplus materials. The Contractor shall clear away and remove from the Site any wreckage, rubbish and Temporary Works which are no longer required.
- 4233 Upon the issue of a Taking-Over Certificate, the Contractor shall clear away and remove, from that part of the Site and Works to which the Taking-Over Certificate refers, all Contractor's Equipment, surplus material, wreckage, rubbish and Temporary Works. The Contractor shall leave that part of the Site and the Works in a clean and safe condition. However, the Contractor may retain on Site, during the Defects Notification Period, such Goods as are required for the Contractor to fulfil obligations under the Contract.

#### 4.24 Fossils

- 424.1 All fossils, coins, articles of value or antiquity, and structures and other remains or items of geological or archaeological interest found on the Site shall be placed under the care and authority of the Procuring Entity. The Contractor shall take reasonable precautions to prevent Contractor's Personnel or other persons from removing or damaging any of these findings.
- The Contractor shall, upon discovery of any such finding, promptly give notice to the Engineer, who shall issue instructions for dealing with it. If the Contractor suffers delay and/or incurs Cost from complying with the instructions, the Contractor shall give a further notice to the Architect and shall be entitled subject to Sub-Clause 20.1 [Contractor's Claims] to:
  - a) an extension of time for any such delay, if completion is or will be delayed, under Sub-Clause 8.4 [Extension of Time for Completion], and
  - b) payment of any such Cost, which shall be included in the Contract Price.

    After receiving this further notice, the Architect shall proceed in accordance with Sub-Clause 3.5

    [Determinations] to agree or determine these matters.

#### 5. NOMINATED SUBCONTRACTORS

#### 5.1 Definition of "nominated Sub contractor."

In this Contract, "nominated Subcontractor" means a Subcontractor:

- a) Who is nominated by the Procuring Entity, or
- b) Contractor has nominated as a Subcontractor subject to Sub-Clause 5.2 [Objection to Notification].

# 52 Objection to Nomination

The Contractor shall not be under any obligation to employ a nominated Subcontractor against whom the Contractor raises reasonable objection by notice to the Procuring Entity as soon as practicable, with supporting particulars. An objection shall be deemed reasonable if it arises from (among other things) any of the following matters, unless the Procuring Entity agrees in writing to indemnify the Contractor against and from the consequences of the matter:

- a) there are reasons to believe that the Subcontractor does not have sufficient competence, resources or financial strength;
- b) the nominated Subcontractor does not accept to indemnify the Contractor against and from any negligence or misuse of Goods by the nominated Subcontractor, his agents and employees; or
- c) the nominated Subcontractor does not accept to enter into a subcontract which specifies that, for the subcontracted work (including design, if any), the nominated Subcontractor shall:
  - i) undertake to the Contractor such obligations and liabilities as will enable the Contractor to discharge hisobligations and liabilities under the Contract;
  - ii) indemnify the Contractor against and from all obligations and liabilities arising under or in connection with the Contract and from the consequences of any failure by the Subcontractor to perform these obligations or to fulfil these liabilities, and
  - iii) be paid only if and when the Contractor has received from the Procuring Entity payments for sums due under the Subcontract referred to under Sub-Clause 5.3 [Payment to nominated Subcontractors].

# **53** Payments to nominated Subcontractors

The Contractor shall pay to the nominated Subcontractor the amounts shown on the nominated Subcontractor's invoices approved by the Contractor which the Architect certifies to be due in accordance with the subcontract. These amounts plus other charges shall be included in the Contract Price in accordance with sub-paragraph (b) of Sub-Clause 13.5 [Provisional Sums], except as stated in Sub-Clause 5.4 [Evidence of Payments].

## **54** Evidence of Payments

5.4.1 Before issuing a Payment Certificate which includes an amount payable to a nominated Subcontractor, the Architect may request the Contractor to supply reasonable evidence that the nominated Subcontractor has received all amounts due in accordance with previous Payment Certificates, less applicable deductions for retention or otherwise. Unless the Contractor:

- (a) Submits this reasonable evidence to the Engineer, or
- (b) i) Satisfies the Architect in writing that the Contractor is reasonably entitled to withhold or refuse to pay these amounts, and
  - ii) Submits to the Architect reasonable evidence that the nominated Subcontractor has been notified of the Contractor's entitlement, then the Procuring Entity may (at his sole discretion) pay, direct to the nominated Subcontractor, part or all of such amounts previously certified (less applicable deductions) as are due to the nominated Subcontractor and for which the Contractor has failed to submit the evidence described in sub-paragraphs (a) or (b) above. The Contractor shall then repay, to the Procuring Entity, the amount which the nominated Subcontractor was directly paid by the Procuring Entity.

#### 6 STAFF AND LABOR

# **6.1** Engagement of Staff and Labor

Except as otherwise stated in the Specification, the Contractor shall make arrangements for the engagement of all staff and labor, local or otherwise, and for their payment, feeding, transport, and, when appropriate, housing. The Contractor is encouraged, to the extent practicable and reasonable, to employ staff and labor with appropriate qualifications and experience from sources within Kenya.

## 6.2 Rates of Wages and Conditions of Labor

- The Contractor shall pay rates of wages, and observe conditions of labor, which are not lower than those established for the trade or industry where the work is carried out. If no established rates or conditions are applicable, the Contractor shall pay rates of wages and observe conditions which are not lower than the general level of wages and conditions observed locally by Procuring Entity's whose trade or industry is similar to that of the Contractor.
- The Contractor shall inform the Contractor's Personnel about their liability to pay personal income taxes in Kenya in respect of such of their salaries, wages, allowances and any benefits as are subject to tax under the Laws of Kenya for the time being in force, and the Contractor shall perform such duties in regard to such deductions there of as may be imposed on him by such Laws.

#### 63 Persons in the Service of Procuring Entity

The Contractor shall not recruit, or attempt to recruit, staff and labour from amongst the Procuring Entity's Personnel.

## 6.4 Labor Laws

The Contractor shall comply with all the relevant labour Laws applicable to the Contractor's Personnel, including Laws relating to their employment, employment of children, health, safety, welfare, immigration and emigration, and shall allow them all their legal rights. The Contractor shall require his employees to obey all applicable Laws, including those concerning safety at work.

# 65 Working Hours

No work shall be carried out on the Site on locally recognized days of rest, or outside the normal working hours stated in the **Special Conditions of Contract**, unless:

- a) Otherwise stated in the Contract.
- b) The Architect gives consent, or
- c) The work is unavoidable, or necessary for the protection of life or property or for the safety of the Works, in which case the Contractor shall immediately advise the Engineer, provided that work done outside the normal working hours shall be considered and paid for as overtime.

#### 6.6 Facilities for Staff and Labor

Except as otherwise stated in the Specification, the Contractor shall provide and maintain all necessary accommodation and welfare facilities on site for the Contractor's Personnel. The Contractor shall also provide facilities for the Procuring Entity's Personnel as stated in the Specifications. The Contractor shall not permit any of the Contractor's Personnel to maintain any temporary or permanent living quarters within the structures forming part of the Permanent Works.

# 6.7 Health and Safety

- 67.1 The Contractor shall at all times take all reasonable precautions to maintain the health and safety of the Contractor's Personnel. In collaboration with loca lhealth authorities, the Contractor shall ensure that medical staff, first aid facilities, sick bay and ambulance service are available at all times at the Site and at any accommodation for Contractor's and Procuring Entity's Personnel, and that suitable arrangements are made for all necessary welfare and hygiene requirements and for the prevention of epidemics.
- The Contractor shall appoint an accident prevention officer at the Site, responsible for maintaining safety and protection against accidents. This person shall be qualified for this responsibility and shall have the authority to issue instructions and take protective measures to prevent accidents. Throughout the execution of the Works, the Contractor shall provide what ever is required by this person to exercise this responsibility and authority.
- 6.73 The Contractor shall send, to the Engineer, details of any accident as soon as practicable after its occurrence. The Contractor shall maintain records and make reports concerning health, safety and welfare of persons, and damage to property, as the Architect may reasonably require.
- 6.7.4 The Contractor shall conduct an awareness programme on HIV and other sexually transmitted diseases via an approved service provider and shall undertake such other measures taken to reduce the risk of the transfer of these diseases between and among the Contractor's Personnel and the local community, to promote early diagnosis and to assist affected individuals.

## 68 Contractor's Superintendence

- 68.1 Throughout the execution of the Works, and as long thereafter as is necessary to fulfil the Contractor's obligations, the Contractor shall provide all necessary super intendence to plan, arrange, direct, manage, inspect and test the work.
- Superintendence shall be given by a sufficient number of persons having adequate knowledge of the language for communications (defined in Sub-Clause 1.4 [Law and Language]) and of the operations to be carried out (including the methods and techniques required, the hazards likely to be encountered and methods of preventing accidents), for the satisfactory and safe execution of the Works.

#### 69 Contractor's Personnel

- 69.1 The Contractor's Personnel shall be appropriately qualified, skilled and experienced in their respective trades or occupations. The Contractors Key personnel shall be named in the Special Conditions of Contract. The Architect may require the Contractor to remove (or cause to be removed) any person employed on the Site or Works, including the Contractor's Representative if applicable, who:
  - a) Persists in any misconduct or lack of care,
  - b) Carries out duties in competently or negligently,
  - c) fails to conform with any provisions of the Contract,
  - d) persists in any conduct which is prejudicial to safety, health, or the protection of the environment, or
  - e) based on reasonable evidence, is determined to have engaged in Fraud and Corruption during the execution of the Works.
- 692 If appropriate, the Contractor shall then appoint (or cause to be appointed) a suitable replacement person.

#### 6.10 Records of Contractor's Personnel and Equipment

The Contractor shall submit, to the Engineer, details showing the number of each class of Contractor's Personnel and of each type of Contractor's Equipment on the Site. Details shall be submitted each calendar month, in a form approved by the Engineer, until the Contractor has completed all work which is known to be outstanding at the completion date stated in the Taking-Over Certificate for the Works.

## 6.11 Disorderly Conduct

The Contractor shall at all times take all reasonable precautions to prevent any unlawful, riotous or disorderly conduct by or amongst the Contractor's Personnel, and to preserve peace and protection of persons and property on and near the Site.

### 6.12 Foreign Personnel

- 6.12.1 The Contractor shall not employ foreign personnel unless the contractor demonstrates that there are no Kenyans with the required skills.
- 6.12.2 The Contractor shall be responsible for the return of any foreign personnel to the place where they were recruited or to their domicile. In the event of the death in Kenya of any of these personnel or members of their families, the Contractor shall similarly be responsible for making the appropriate arrangements for their return or burial.

# 6.13 Supply of Water

The Contractor shall, having regard to local conditions, provide on the Site an adequate supply of drinking and other water for the use of the Contractor's Personnel.

#### 6.14 Measures against Insect and Pest Nuisance

The Contractor shall a tall times take the necessary precautions to protect the Contractor's Personnel employed on the Site from insect and pest nuisance, and to reduce the danger to their health. The Contractor shall comply with all the regulations of the local health authorities, including use of appropriate insecticide.

### 6.15 Alcoholic Liquor or Drugs

The Contractor shall not, otherwise than in accordance with the Laws of Kenya, onsite, import, sell, give, barter or otherwise dispose of any alcoholic liquor or drugs, or permit or allow importation, sale, gift, barter or disposal there of by Contractor's Personnel.

# 6.16 Prohibition of Forced or Compulsory Labour

The Contractor shall not employ forced labor, which consists of any work or service, not voluntarily performed, that is exacted from an individual under threat of force or penalty, and includes any kind of involuntary or compulsory labor, such as indentured labor, bonded labor or similar labor-contracting arrangements.

#### 6.17 Prohibition of Harmful Child Labor

The Contractor shall not employ children in a manner that is economically exploitative, or is likely to be hazardous, or to interfere with, the child's education, or to be harmful to the child's health or physical, mental, spiritual, moral, or social development. Where the relevant labour laws of Kenya have provisions for employment of minors, the Contractor shall follow those laws applicable to the Contractor. Children below the age of 18 years shall not be employed in dangerous work.

## 6.18 Employment Records of Workers

The Contractor shall keep complete and accurate records of the employment of labour at the Site. The records shall include the names, ages, genders, hours worked and wages paid to all workers. These records shall be summarized on a monthly basis and submitted to the Engineer. These records shall be included in the details to be submitted by the Contractor under Sub-Clause 6.10 [Records of Contractor's Personnel and Equipment].

## 6.19 Workers' Organizations

The Contractor shall comply with the relevant labor laws that recognize workers' rights to form and to join workers' organizations of their choosing without interference.

#### 620 Non-Discrimination and Equal Opportunity

The Contractor shall base the labour employment on the principle of equal opportunity and fair treatment and shall not discriminate with respect to aspects of the employment relationship, including recruitment and hiring, compensation (including wages and benefits), working conditions and terms of employment, access to training, promotion, termination of employ mentor retirement, and discipline.

#### 7. PLANT, MATERIALS AND WORKMANSHIP

## **7.1** Manner of Execution

The Contractor shall carry out the manufacture/assemble of plant, the production and manufacture of Materials, and all other execution of the Works:

- a) In the manner (if any) specified in the Contract,
- b) in a proper workman like and careful manner, in accordance with recognized good practice, and
- c) with properly equipped facilities and non-hazardous Materials, except as otherwise specified in the Contract.

#### **7.2** Samples

The Contractor shall submit the following samples of Materials, and relevant information, to the Architect for consent prior to using the Material sin or for the Works:

- a) manufacturer's standard samples of Materials and samples specified in the Contract, all at the Contractor's cost, and
- b) additional samples instructed by the Architect as a Variation.

Each sample shall be labeled as to origin and intended use in the Works.

# 73 Inspection

- 73.1 The Procuring Entity's Personnel shall at all reasonable times:
  - a) Have full access to all parts of the Site and to all places from which natural Materials are being obtained, and
  - b) during production, manufacture and construction (at the Site and elsewhere), be entitled to examine, inspect, measure and test the materials and workmanship, and to check the progress of manufacture of Plant and production and manufacture of Materials.
- The Contractor shall give the Procuring Entity's Personnel full opportunity to carry out these activities, including providing access, facilities, permissions and safety equipment. No such activity shall relieve the Contractor from any obligation or responsibility.
- 733 The Contractor shall give notice to the Architect whenever any work is ready and before it is covered up, put out of sight, or packaged for storage or transport. The Architect shall then either carry out the examination, inspection, measurement or testing without unreasonable delay, or promptly give notice to the Contractor that the Architect does not require to do so. If the Contractor fails to give the notice, he shall, if and when required by the Engineer, uncover the work and there after reinstate and make good, all at the Contractor's cost.

## 7.4 Testing

- 7.4.1 This Sub-Clause shall apply to all tests specified in the Contract.
- Except as otherwise specified in the Contract, the Contractor shall provide all apparatus, assistance, documents and other information, electricity, equipment, fuel, consumables, instruments, labor, materials, and suitably qualified and experienced staff, as are necessary to carry out the specified tests efficiently. The Contractor shall agree, with the Engineer, the time and placef ort he specified testing of any Plant, Materials and other parts of the Works.
- 7.43 The Architect may, under Clause 13 [Variations and Adjustments], vary the location or details of specified tests, or instruct the Contractor to carry out additional tests. If these varied or additional tests show that the tested Plant, Materials or workmanship is not in accordance with the Contract, the cost of carrying out this Variation shall be borne by the Contractor, not withstanding other provisions of the Contract.
- 7.4.4 The Architect shall give the Contractor not less than 24 hours' notice of the Architect intention to attend the tests. If the Architect does not attend at the time and place agreed, the Contractor may proceed with the tests, unless otherwise instructed by the Engineer, and the tests shall then be deemed to have been made in the Architect presence.

- 7.45 If the Contractor suffers delay and/ or incurs Cost from complying with these instructions or as a result of a delay for which the Procuring Entity is responsible, the Contractor shall give notice to the Architect and shall be entitled subject to Sub-Clause 20.1 [Contractor's Claims] to:
  - a) an extension of time for any such delay, if completion is or will be delayed, under Sub-Clause 8.4 [Extension of Time for Completion], and
  - b) payment of any such Cost-plus profit, which shall be included in the Contract Price.
- 7.4.6 After receiving this notice, the Architect shall proceed in accordance with Sub-Clause 3.5 [Determinations] to agree or determine these matters.
- 7.4.7 The Contractor shall promptly forward to the Architect duly certified reports of the tests. When the specified tests have be enpassed, the Architect shall endorse the Contractor's test certificate, or issue a certificate to him, to that effect. If the Architect has not attended the tests, he shall be deemed to have accepted the readings as accurate.

## 7.5 Rejection

- 75.1 If, as a result of an examination, inspection, measurement or testing, any Plant, Materials or workmanship is found to be defective or otherwise not in accordance with the Contract, the Architect may reject the Plant, Materials or workmanship by giving notice to the Contractor, with reasons. The Contractor shall then promptly make good the defect and ensure that the rejected item complies with the Contract.
- 752 If the Architect requires this Plant, Materials or workmanship to be retested, the tests shall be repeated under the same terms and conditions. If the rejection and retesting cause the Procuring Entity to incur additional costs, the Contractor shall subject to Sub-Clause 2.5 [Procuring Entity's Claims] pay these costs to the Procuring Entity.

#### 7.6 Remedial Work

- 7.6.1 Not withstanding any previous test or certification, the Architect may instruct the Contractorto:
  - a) Remove from the Site and replace any Plant or Materials which is not in accordance with the Contract,
  - b) remove and re-execute any other work which is not in accordance with the Contract, and
  - c) execute any work which is urgently required for the safety of the Works, whether because of an accident, unforeseen able event or otherwise.
- 7.62 The Contractor shall comply with the instruction within a reasonable time, which shall be the time (if any) specified in the instruction, or immediately if urgency is specified under sub-paragraph (c).
- 7.63 If the Contractor fails to comply with the instruction, the Procuring Entity shall be entitled to employ and pay other persons to carry out the work. Except to the extent that the Contractor would have been entitled to payment for the work, the Contractor shall subject to Sub-Clause 2.5 [Procuring Entity's Claims] pay to the Procuring Entity all costs arising from this failure.
- 7.64 If the contractor repeatedly delivers defective work, the Procuring Entity may consider termination in accordance with Clause 15.

#### 7.7 Ownership of Plant and Materials

Except as otherwise provided in the Contract, each item of Plant and Materials shall become the property of the Procuring Entity at whichever is the earlier of the following times, free from liens and other encumbrances:

- a) When it is in corporated in the Works;
- b) when the Contractor is paid the corresponding value of the Plant and Materials under Sub-Clause 8.10 [Payment for Plant and Materials in Event of Suspension].

#### 7.8 Royalties

Unless otherwise stated in the Specification, the Contractor shall pay all royalties, rents and other payments for:

- a) Natural materials obtained from outside the Site, and
- b) the disposal of material from demolitions and excavations and of other surplus material (whether natural orman-made), except to the extent that disposal are as within the Site are specified in the Contract.

#### **8** COMMENCEMENT, DELAYS AND SUSPENSION

#### 8.1 Commencement of Works

- 8.1.1 Except as otherwise specified in the Special Conditions of Contract, the Commencement Date shall be the date at which the following precedent condition shave all been fulfilled and the Architect notification recording the agreement of both Parties on such fulfilment and instructing to commence the Work is received by the Contractor:
  - a) Signature of the Contract Agreement by both Parties, and if required, approval of the Contract by relevant authorities of Kenya;
  - b) except if otherwise specified in the Special Conditions of Contract, effective access to and possession of the Site given to the Contractor together with such permission(s) under (a) of Sub-Clause 1.13 [Compliance with Laws] as required for the commencement of the Works.
  - c) Receipt by the Contractor of the Advance Payment under Sub-Clause 14.2 [Advance Payment] provided that the corresponding bank guarantee has been delivered by the Contractor.
- 8.12 If the said Architect instruction is not received by the Contractor within 180 days from his receipt of the Letter of Acceptance, the Contractor shall be entitled to terminate the Contract under Sub-Clause 1 6.2 [Termination Contractor].
- 8.13 The Contractor shall commence the execution of the Works as soon as is reasonably practicable after the Commencement Date and shall then proceed with the Works with due expedition and without delay.

# **82** Time for Completion

The Contractor shall complete the whole of the Works, and each Section (if any), within the Time for Completion for the Works or Section (as the case may be), including:

- a) Achieving the passing of the Testson Completion, and
- b) completing all work which is stated in the Contract as being required for the Works or Section to be considered to be completed for the purposes of taking-over under Sub-Clause 10.1 [Taking Over of the Works and Sections].

## 83 Programme

- 83.1 The Contractor shall submit a detailed time programme to the Architect within 1 4 days after receiving the notice under Sub-Clause 8.1 [Commencement of Works]. The Contractor shall also submit a revised programme whenever the previous programme is inconsistent with actual progress or with the Contractor's obligations. Each programme shall include:
  - a) The order in which the Contractor intends to carry out the Works, including the anticipated timing of each stage of design (if any), Contractor's Documents, procurement, manufacture of Plant, delivery to Site, construction, erection and testing,
  - b) each of these stages for work by each nominated Subcontractor (as defined in Clause 5 [Nominated Subcontractors]).
  - c) the sequence and timing of inspections and tests specified in the Contract, and
  - d) a supporting report which includes:
    - i) a general description of the methods which the Contractor intends to adopt, and of the major stages, in the execution of the Works, and
    - details showing the Contractor's reasonable estimate of the number of each class of Contractor's Personnel and of each type of Contractor's Equipment, required on the Site for each major stage.
- Unless the Engineer, within 14 days after receiving a programme, gives notice to the Contractor stating the extent to which it does not comply with the Contract, the Contractor shall proceed in accordance with the programme, subject to his other obligations under the Contract. The Procuring Entity's Personnel shall be entitled to rely upon the programme when planning their activities.
- 833 The Contractor shall promptly give notice to the Architect of specific probable future events or circumstances which may adversely affect the work, increase the Contract Price or delay the execution of the Works.

If, at anytime, the Architect gives notice to the Contractor that a programme fails (to the extent stated) to comply with the Contractor to be consistent with actual progress and the Contractor's stated intentions, the Contractor shall submit a revised programme to the Architect in accordance with this Sub-Clause.

## **8.4** Extension of Time for Completion

- The Contractor shall be entitled subject to Sub-Clause 20.1 [Contractor's Claims] to an extension of the Time for Completion if and to the extent that completion for the purposes of Sub-Clause 10.1 [Taking Over of the Works and Sections] is or will be delayed by any of the following causes:
  - a) a Variation (unless an adjustment to the Time for Completion has been agreed under Sub-Clause 13.3 [Variation Procedure]) or other substantial change in the quantity of an item of work included in the Contract,
  - b) a cause of delay giving an entitlement to extension of time under a Sub-Clause of these Conditions,
  - c) exceptionally adverse climatic conditions,
  - d) Unforeseeable shortages in the availability of personnel or Goods caused by epidemic or governmental actions, or
  - e) any delay, impediment or prevention caused by or attributable to the Procuring Entity, the Procuring Entity's Personnel, or the Procuring Entity's other contractors.
- If the Contractor considers itself to be entitled to an extension of the Time for Completion, the Contractor shall give notice to the Architect in accordance with Sub-Clause 20.1 [Contractor's Claims]. When determining each extension of time under Sub-Clause 20.1, the Architect shall review previous determinations and may increase, but shall not decrease, the total extension of time.

### 8.5 Delays Caused by Authorities

If the following conditions apply, namely:

- a) The Contractor has diligently followed the procedures laid down by the relevant legally constituted public authorities in Kenya,
- b) These authorities delay or disrupt the Contractor's work, and
- c) the delay or disruption was Unforeseeable, then this delay or disruption will be considered as a cause of delay under sub-paragraph (b) of Sub-Clause 8.4 [Extension of Time for Completion].

# 8.6 Rate of Progress

- 8.6.1 If, at anytime:
  - a) Actual progress is too slow to complete within the Time for Completion, and/or
  - b) Progress has fallen (or will fall) behind the current programme under Sub-Clause 8.3 [Programme], other than as a result of a cause listed in Sub-Clause 8.4 [Extension of Time for Completion], then the Architect may instruct the Contractor to submit, under Sub-Clause 8.3 [Programme], a revised programme and supporting report describing the revised methods which the Contractor proposes to adopt in order to expedite progress and complete within the Time for Completion.
- Unless the Architect notifies otherwise, the Contractor shall adopt these revised methods, which mayrequire increases in the working hours and/or in the numbers of Contractor's Personnel and/or Goods, at the risk and cost of the Contractor. If these revised methods cause the Procuring Entity to incur additional costs, the Contractor shall subject to notice under Sub-Clause 2.5 [Procuring Entity's Claims] pay these costs to the Procuring Entity, in addition to delay damages (if any) under Sub-Clause 8.7 below.
- Additional costs of revised methods including acceleration measures, instructed by the Architect to reduce delays resulting from causes listed under Sub-Clause 8.4 [Extension of Time for Completion] shall be paid by the Procuring Entity, without generating, however, any other additional payment benefit to the Contractor.

# 8.7 Delay Damages

87.1 If the Contractor fails to comply with Sub-Clause 8.2 [Time for Completion], the Contractor shall subject to notice under Sub-Clause 2.5 [Procuring Entity's Claims] pay delay damages to the Procuring Entity for this default. These delay damages shall be the sum stated in the **Special Conditions of Contract**, which shall be paid for everyday which shall elapse between the relevant Time for Completion and the date stated in the

Taking-Over Certificate. However, the total amount due under this Sub-Clause shall not exceed the maximum amount of delay damages (if any) stated in the Special Conditions of Contract.

These delay damages shall be the only damages due from the Contractor for such default, other than in the event of termination under Sub-Clause 15.2 [Termination by Procuring Entity] prior to completion of the Works. These damages shall not relieve the Contractor from his obligation to complete the Works, or from any other duties, obligations or responsibilities which he may have under the Contract.

#### 8.8 Suspension of Work

- 88.1 The Architect may at anytime instruct the Contractor to suspend progress of part or all of the Works. During such suspension, the Contractor shall protect, store and secure such part or the Works a gainst any deterioration, loss or damage.
- The Architect may also notify the cause for the suspension. If and to the extent that the cause is notified and is the responsibility of the Contractor, the following Sub-Clauses 8.9, 8.10 and 8.11 shall not apply.

# 8.9 Consequences of Suspension

- 89.1 If the Contractor suffers delay and/or incurs Cost from complying with the Architect instructions under Sub-Clause 8.8 [Suspension of Work] and/or from resuming the work, the Contractor shall give notice to the Architect and shall be entitled subject to Sub-Clause 20.1 [Contractor's Claims] to:
  - a) an extension of time for any such delay, if completion is or will be delayed, under Sub-Clause 8.4 [Extension of Time for Completion], and
  - b) Payment of any such Cost, which shall be included in the Contract Price.
- After receiving this notice, the Architect shall proceed in accordance with Sub-Clause 3.5 [Determinations] to agree or determine these matters.
- The Contractor shall not be entitled to an extension of time for, or to payment of the Cost incurred in, making good the consequences of the Contractor's faulty design, workmanship or materials, or of the Contractor's failure to protect, store or secure in accordance with Sub-Clause 8.8 [Suspension of Work].

## 8.10 Payment for Plant and Materials in Event of Suspension

The Contractor shall be entitled to payment of the value (as at the date of suspension) of Plant and/ or Materials which have not been delivered to Site, if:

- a) The work on Plant or delivery of Plant and/or Materials has been suspended for more than 30 days, and
- b) the Contractor has marked the Plant and/or Materials as the Procuring Entity's property in accordance with the Architect instructions.

## 8.11 Prolonged Suspension

If the suspension under Sub-Clause 8.8 [Suspension of Work] has continued for more than 84 days, the Contractor may request the Architect permission to proceed. If the Architect does not give permission within 30 days after being requested to do so, the Contractor may, by giving notice to the Engineer, treat the suspension as an omission under Clause 13 [Variations and Adjustments] of the affected part of the Works. If the suspension affects the whole of the Works, the Contractor may give notice of termination under Sub-Clause 16.2 [Termination by Contractor].

#### 8.12 Resumption of Work

After the permission or instruction to proceed is given, the Contractor and the Architect shall jointly examine the Works and the Plant and Materials affected by the suspension. The Contractor shall make good any deterioration or defect in or loss of the Works or Plant or Materials, which has occurred during the suspension after receiving from the Architect an instruction to this effect under Clause 13 [Variations and Adjustments].

#### 9. TESTS ON COMPLETION

#### 9.1 Contractor's Obligations

- 9.1.1 The Contractor shall carry out the Tests on Completion in accordance with this Clause and Sub-Clause 7.4 [Testing], after providing the documents in accordance with sub-paragraph (d) of Sub-Clause 4.1 [Contractor's General Obligations].
- 9.12 The Contractor shall give to the Architect not less than 21 days' notice of the date after which the Contractor will be ready to carry out each of the Tests on Completion. Unless otherwise agreed, Tests on Completion shall be carried out within 14 days after this date, on such day or days as the Architect shall instruct.
- 9.13 In considering the results of the Tests on Completion, the Architect shall make allowances for the effect of any use of the Works by the Procuring Entity on the performance or other characteristics of the Works. As soon as the Works, or a Section, have passed any Tests on Completion, the Contractor shall submit a certified report of the resultsof these Tests to the Engineer.

### 9.2 Delayed Tests

- 92.1 If the Tests on Completion are being unduly delayed by the Procuring Entity, Sub-Clause 7.4 [Testing] (fifth paragraph) and/ or Sub-Clause 10.3 [Interference with Tests on Completion] shall be applicable.
- 922 If the Tests on Completion are being unduly delayed by the Contractor, the Architect may by notice require the Contractor to carry out the Tests within 21 days after receiving the notice. The Contractor shall carry out the Testson such day or days within that period as the Contractor may fix and of which he shall give notice to the Engineer.
- 923 If the Contractor fails to carryout the Tests on Completion within the period of 21 days, the Procuring Entity's Personnel may proceed with the Test sat the risk and cost of the Contractor. The Tests on Completion shall then be deemed to have been carried out in the presence of the Contractor and the results of the Tests shall be accepted asaccurate.

#### 93 Retesting of related works

If the Works, or a Section, fail to pass the Tests on Completion, Sub-Clause 7.5 [Rejection] shall apply, and the Architect or the Contractor may require the failed Tests, and Tests on Completion on any related work, to be repeated under the same terms and conditions.

#### 9.4 Failure to Pass Tests on Completion

- 9.4.1 If the Works, or a Section, fail to pass the Tests on Completion repeated under Sub-Clause 9.3 [Retesting], the Architect shall be entitled to:
  - a) Order further repetition of Tests on Completion under Sub-Clause 9.3; or
  - b) if the failure deprives the Procuring Entity of substantially the whole benefit of the Works or Section, reject the Works or Section (as the case may be), in which event the Procuring Entity shall have the same remedies as are provided in sub-paragraph (c) of Sub-Clause 1 1.4 [Failure to Remedy Defects].

## 10. PROCURING ENTITY'S TAKING OVER

# 10.1 Taking Over of the Works and Sections

- 10.1.1 Except as stated in Sub-Clause 9.4 [Failure to Pass Tests on Completion], the Works shall be taken over by the Procuring Entity when (i) the Works have been completed in accordance with the Contract, including the matters described in Sub-Clause 8.2 [Time for Completion] and except as allowed in sub-paragraph (a) below, and (ii) a Taking-Over Certificate for the Works has been issued, or is deemed to have been issued in accordance with this Sub-Clause.
- 10.12 The Contractor may apply by notice to the Architect for a Taking-Over Certificate not earlier than 14 days before the Works will, in the Contractor's opinion, be complete and ready for taking over. If the Works are divided into Sections, the Contract or may similarly apply for a Taking-Over Certificate for each Section.

- 10.13 The Architect shall, within 30 days after receiving the Contractor's application:
  - a) Issue the Taking-Over Certificate to the Contract or, stating the date on which the Works or Section were completed in accordance with the Contract, except for any minor out standing work and defects which will not substantially affect the use of the Works or Section for their intended purpose (either until or whilst this work is completed and these defects are remedied); or
  - b) reject the application, giving reasons and specifying the work required to be done by the Contractor to enable the Taking-Over Certificate to be issued. The Contractor shall then complete this work before issuing a further notice undert his Sub-Clause.
- 10.14 If the Architect fails either to issue the Taking-Over Certificate or to reject the Contractor's application within the period of 30 days, and if the Works or Section (as the case may be) are substantially in accordance with the Contract, the Taking-Over Certificate shall be deemed to have been issued on thel ast day of that period.

#### 10.2 Taking Over of Parts of the Works

- 102.1 The Architect may, at the sole discretion of the Procuring Entity, issue a Taking-Over Certificate for any part of the Permanent Works.
- 10.22 The Procuring Entity shall not use any part of the Works (other than as a temporary measure which is either specified in the Contract or agreed by both Parties) unless and until the Architect has issued a Taking-Over Certificate for this part. However, if the Procuring Entity does use any part of the Works before the Taking-Over Certificate is issued:
  - a) The part which is used shall be deemed to have been taken over as from the date on which it is used,
  - b) the Contractor shall cease to be liable for the care of such part as from this date, when responsibility shall pass to the Procuring Entity, and
  - c) if requested by the Contractor, the Architect shall issue a Taking-Over Certificate for this part.
- 1023 After the Architect has issued a Taking-Over Certificate for a part of the Works, the Contractor shall be given the earliest opportunity to take such steps as may be necessary to carry out any outstanding Tests on Completion. The Contractor shall carry out these Tests on Completion as soon as practicable before the expiry date of the relevant Defects Notification Period.
- If the Contractor incurs Cost as a result of the Procuring Entity taking over and/or using a part of the Works, other than such use as is specified in the Contractor agreed by the Contractor, the Contractor shall (i) give notice to the Architect and (ii) be entitled subject to Sub-Clause 20.1 [Contractor's Claims] to payment of any such accrued costs, which shall be included in the Contract Price. After receiving this notice, the Architect shall proceed in accordance with Sub-Clause 3.5 [Determinations] to agree or determine this accrued cost.
- If a Taking-Over Certificate has been issued for a part of the Works (other than a Section), the delay damages there after for completion of the remainder of the Works shall be reduced. Similarly, the delay damages for the remainder of the Section (if any) in which this part is included shall also be reduced. For any period of delay after the date stated in this Taking-Over Certificate, the proportional reduction in these delay damages shall be calculated as the proportion which the value of the part so certified bears to the value of the Works or Section (as the case may be) as a whole. The Architect shall proceed in accordance with Sub-Clause 3.5 [Determinations] to agree or determine these proportions. The provisions of this paragraph shall only apply to the daily rate of delay damages under Sub-Clause 8.7 [Delay Damages] and shall not affect the maximum amount of these damages.

#### 10.3 Interference with Tests on Completion

- 103.1 If the Contractor is prevented, for more than 14 days, from carrying out the Tests on Completion by a cause for which the Procuring Entity is responsible, the Procuring Entity shall be deemed to have taken over the Works or Section (as the case may be) on the date when the Tests on Completion would otherwise have been completed.
- 10.32 The Architect shall then issue a Taking-Over Certificate accordingly, and the Contractor shall carry out the Tests on Completion as soon as practicable, before the expiry date of the Defects Notification Period. The Architect shall require the Tests on Completion to be carried out by giving 14 days' notice and in accordance with the relevant provisions of the Contract.

- 1033 If the Contractor suffers delay and/or incurs Cost as a result of this delay in carrying out the Tests on Completion, the Contractor shall give notice to the Architect and shall be entitled subject to Sub-Clause 20.1 [Contractor's Claims] to:
  - a) an extension of time for any such delay, if completion is or will be delayed, under Sub-Clause 8.4 [Extension of Time for Completion], and
  - b) payment of any such accrued costs, which shall be included in the Contract Price.
- 1034 After receiving this notice, the Architect shall proceed in accordance with Sub-Clause 3.5 [Determinations] to agree or determine these matters.

## 104 Surfaces Requiring Reinstatement

Except as otherwise stated in a Taking-Over Certificate, a certificate for a Section or part of the Works shall not be deemed to certify completion of any ground or other surfaces requiring reinstatement.

#### 11. DEFECTS LIABILITY

## 11.1 Completion of Outstanding Work and Remedying Defects

- 11.1.1 In order that the Works and Contractor's Documents, and each Section, shall be in the condition required by the Contract (fair wear and tear excepted) by the expiry date of the relevant Defects Notification Period or as soon as practicable there after, the Contractor shall:
  - a) complete any work which is outstanding on the date stated in a Taking-Over Certificate, within such reasonable time as is instructed by the Engineer, and
  - b) execute all work required to remedy defects or damage, as may be notified by (or on behalf of) the Procuring Entity on or before the expiry date of the Defects Notification Period for the Works or Section (as the case may be).
- 11.12 If a defect appears or damage occurs, the Contractor shall be notified accordingly by the Engineer.

#### 11.2 Cost of Remedying Defects

- All work referred to in sub-paragraph (b) of Sub-Clause 11.1 [Completion of Outstanding Work and Remedying Defects] shall be executed at the risk and cost of the Contractor, if and to the extent that the work is attributable to:
  - a) Any design for which the Contractor is responsible,
  - b) Plant, Materials or workmanship not being in accordance with the Contract, or
  - c) Failure by the Contractor to comply with any other obligation.
- If and to the extent that such work is attributable to any other cause, the Contractor shall be notified promptly by (or on behalf of) the Procuring Entity, and Sub-Clause 13.3 [Variation Procedure] shall apply.

#### 113 Extension of Defects Notification Period

- 113.1 The Procuring Entity shall be entitled subject to Sub-Clause 2.5 [Procuring Entity's Claims] to an extension of the Defects Notification Period for the Works or a Section if and to the extent that the Works, Section or a major item of Plant (as the case may be, and after taking over) cannot be used for the purposes for which they are intended by reason of a defect or by reason of damage attributable to the Contractor. However, a Defects Notification Period shall not be extended by more than two years.
- If delivery and/ or erection of Plant and/ or Materials was suspended under Sub-Clause 8.8 [Suspension of Work] or Sub-Clause 16.1 [Contractor's Entitlement to Suspend Work], the Contractor's obligations under this Clause shall not apply to any defectsor damage occurring more than two years after the Defects Notification Period for the Plant and/ or Materials would otherwise have expired.

#### 114 Failure to Remedy Defects

114.1 If the Contractor fails to remedy any defect or damage within a reasonable time, a date may be fixed by the Engineer, on or by which the defect or damage is to be remedied. The Contractor shall be given reasonable notice of this date.

- 11.42 If the Contractor fails to remedy the defect or damage by this notified date and this remedial work was to be executed at the cost of the Contractor under Sub-Clause 11.2 [Costo f Remedying Defects], the Procuring Entity may (at his option):
  - (a) Carry out the work itself or by others, in a reasonable manner and at the Contractor's cost, but the Contractor shall have no responsibility for this work; and the Contractor shall subject to Sub-Clause 2.5 [Procuring Entity's Claims] pay to the Procuring Entity the costs reasonably incurred by the Procuring Entity in remedying the defect or damage;
  - (b) Require the Architect to agree or determine a reasonable reduction in the Contract Price in accordance with Sub-Clause 3.5 [Determinations]; or
  - (c) if the defect or damage deprives the Procuring Entity of substantially the whole benefit of the Works or any major part of the Works, terminate the Contractas a whole, or in respect of such major part which cannot be put to the intended use. Without prejudice to any other rights, under the Contractor otherwise, the Procuring Entity shall then be entitled to recover all sums paid for the Works or for such part (as the case may be), plus financing costs and the cost of dismantling the same, clearing the Site and returning Plant and Materials to the Contractor.

#### 11.5 Removal of Defective Work

If the defector damage cannot be remedied expeditiously on the Site and the Procuring Entity gives consent, the Contractor may remove from the Site for the purposes of repair such items of Plant as are defective or damaged. This consent may require the Contractor to increase the amount of the Performance Security by the full replacement cost of these items, or to provide other appropriate security.

#### 11.6 Further Tests

- 11.6.1 If the work of remedying of any defector damage may affect the performance of the Works, the Architect may require the repetition of any of the tests described in the Contract. The requirement shall be made by notice within 14 days after the defect or damage is remedied.
- These tests shall be carried out in accordance with the terms applicable to the previous tests, except that they shall be carried out at the risk and cost of the Party liable, under Sub-Clause 11.2 [Cost of Remedying Defects], for the cost of the remedial work.

#### 11.7 Right of Access

Unti Ithe Completion Certificate has been issued, the Contractor shall have such right of access to the Works as is reasonably required in order to comply with this Clause, except as may be inconsistent with the Procuring Entity's reasonable security restrictions.

#### 118 Contractor to Search

The Contractor shall, if required by the Engineer, search for the cause of any defecton parts of the works that have already accepted, under the direction of the Engineer. Unless the defect is to be remedied at the cost of the Contractor under Sub-Clause 11.2 [Cost of Remedying Defects], the Cost of the search plus profit shall be agreed or determined by the Architect in accordance with Sub-Clause 3.5 [Determinations] and shall be included in the Contract Price.

## 11.9 Completion Certificate

- 119.1 Performance of the Contractor's obligations shall not be considered to have been completed until the Architect has issued the Completion Certificate to the Contractor, stating the date on which the Contractor completed his obligations under the Contract.
- The Architect shall issue the Completion Certificate within 30days after the latest of the expiry dates of the Defects Liability Period, or as soon there after as the Contractor has supplied all the Contractor's Documents and completed and tested all the Works, including remedying any defects. A copy of the Completionn Certificate shall be issued to the Procuring Entity.
- 1193 Only the Completion Certificate shall be deemed to constitute acceptance of the Works.

#### 11.10 Unfulfilled Obligations

After the Completion Certificate has been issued, each Party shall remain liable for the fulfilment of any obligation which remains unperformed at that time. For the purposes of determining the nature and extent of unperformed obligations, the Contract shall be deemed to remain in force.

#### 11.11 Clearance of Site

- 11.11.1 Upon receiving the Completion Certificate, the Contractor shall remove any remaining Contractor's Equipment, surplus material, wreckage, rubbish and Temporary Works from the Site.
- 11.112 If all these items have not been removed within 30 days after receipt by the Contractor of the Completion Certificate, the Procuring Entity may sell or otherwise dispose of any remaining items. The Procuring Entity shall be entitled to be paid the costs incurred in connection with, or attributable to, such sale or disposal and restoring the Site.
- 11.113 Any balance of the moneys from the sale shall be paid to the Contractor. If these moneys are less than the Procuring Entity's costs, the Contractor shall pay the outstanding balance to the Procuring Entity.

## 12 MEASUREMENT AN DEVALUATION

#### 12.1 Works to be Measured

- 12.1.1 The Works shall be measured, and valued for payment, in accordance with this Clause. The Contractor shall show in each application under Sub-Clauses 14.3 [Application for Interim Payment Certificates], 14.10 [Statement on Completion] and 14.11 [Application for Final Payment Certificate] the quantities and other particulars detailing the amounts which he considers to be entitled under the Contract.
- Whenever the Architect requires any part of the Works to be measured, reasonable notice shall be given to the Contractor's Representative, who shall:
  - a) promptly either attend or send another qualified representative to assist the Architect in making the measurement, and
  - b) supply any particulars requested by the Engineer.
- 12.13 If the Contractor fails to attend or send a representative, the measurement made by the Architect shall be accepted as accurate.
- 12.14 Except as otherwise stated in the Contract, wherever any Permanent Works are to be measured from records, these shall be prepared by the Engineer. The Contractor shall, as and when requested, attend to examine and agreet her ecords with the Engineer, and shall sign the same when agreed. If the Contractor does not attend, the records shall be accepted as accurate.
- 12.15 If the Contractor examines and disagrees the records, and/ or does not sign them as agreed, then the Contractor shall give notice to the Architect of the respects in which the records are asserted to be inaccurate. After receiving this notice, the Architect shall review the records and either confirm or vary them and certify the paymentofthe undisputed part. If the Contractor does not so give notice to the Architect within 14 days after being requested to examine the records, they shall be accepted as accurate.

#### 12.2 Method of Measurement

Except as otherwise stated in the Contract:

- a) Measurement shall be made of the net actual quantity of each item of the Permanent Works, and
- b) the method of measurement shall be in accordance with the Bill of Quantities or other applicable Schedules.

#### 123 Evaluation

Except as otherwise stated in the Contract, the Architect shall proceed in accordance with Sub-Clause 3.5 [Determinations] to agree or determine the value of work done by evaluating each item of work, applying the measurement agreed or determined in accordance with the above Sub-Clauses 12.1 and 12.2 and the appropriate rate or price for the item.

- For each item of work, the appropriate rate or price for the item shall be the rate or price specified for such item in the Contractor, if there is no such item, specified for similar work.
- Any item of work included in the Bill of Quantities for which no rate or price was specified shall be considered as included in other rates and prices in the Bill of Quantities and will not be paid for separately.
- However, for a new item of work, a new rate or price shall be appropriate for such item of work if:
  - a) The work is instructed under Clause 13 [Variations and Adjustments],
  - b) no rate or price is specified in the Contract for this item, and
  - c) no specified rate or price is appropriate because the item of work is not of similar character, or is not executed under similar conditions, as any item in the Contract.
- Each new rate or price shall be derived from any relevant rates or prices in the Contract. If no rates or prices are relevant for the new item of work, it shall be derived from the reasonable Cost of executing such work, prevailing market rates, together with profit, taking account of any other relevant matters.
- 123.6 Until such time as an appropriate rate or price is agreed or determined, the Architect shall determine a provisional rate or price for the purposes of Interim Payment Certificates as soon as the concerned work commences.
- 123.7 Where the contract price is different from the corrected tender price, in order to ensure the contractor is not paid less or more relative to the contract price (*which would be the tender price*), payment valuation certificates and variation orders on omissions and additions valued based on rates in the Bill of Quantities or schedule of rates in the Tender, will be adjusted by a <u>plus or minus</u> percentage. The percentage already worked out during tender evaluation is worked out as follows: (*corrected tender price tender price*)/ *tender price X* 100.

#### 124 Omissions

Whenever the omission of any work forms part (or all) of a Variation, the value of which has not been agreed, if:

- a) The Contractor will incur (or has incurred) cost which, if the work had not been omitted, would have been deemed to be covered by a sum forming part of the Accepted Contract Amount;
- b) The omission of the work will result (or has resulted) in this sum not forming part of the Contract Price; and
- c) this cost is not deemed to be included in the evaluation of any substituted work; then the Contractor shall give notice to the Architect accordingly, with supporting particulars. Upon receiving this notice, the Architect shall proceed in accordance with Sub-Clause 3.5 [Determinations] to agree or determine this cost, which shall be included in the Contract Price.

#### 13. VARIATIONS AND ADJUSTMENTS

## 131. Right to Vary

- 13.1.1 Variations may be initiated by the Architect at any time prior to issuing the Taking-Over Certificate for the Works, either by an instruction or by a request for the Contractor to submit a proposal. No Variation instructed by the Architect under this Clause shall in any way vitiate or in validate the Contract.
- 13.12 The Contractor shall execute and be bound by each Variation, unless the Contractor promptly gives notice to the Architect stating (with supporting particulars) that (i) the Contractor cannot readily obtain the Goods required for the Variation, or (ii) such Variation triggers a substantial change in the sequence or progress of the Works. Upon receiving this notice, the Architect shall cancel, confirm or vary the instruction.
- 13.13 Each Variation may include:
  - a) changes to the quantities of any item of work included in the Contract (however, such changes do not necessarily constitute a Variation),
  - b) changes to the quality and otherc haracteristics of any item of work,
  - c) changes to the levels, positions and/or dimensions of any part of the Works,
  - d) omission of any work unless it is to be carried out by others,
  - e) any additional work, Plant, Materials or services necessary for the Permanent Works, including any associated Tests on Completion, boreholes and other testing and exploratory work, or
  - f) changes to the sequence or timing of the execution of the Works.

13.14 The Contractor shall not make any alteration and/or modification of the Permanent Works, unless and until the Architect instructs after obtaining approval of the Procuring Entity.

#### 132. Variation Order Procedure

- Priortoany Variation Order under Sub-Clause 13.1.4 the Architect shall notify the Contractor of the nature and form of such variation. As soon as possible after having received such notice, the Contractor shall submit to the Engineer:
  - a) A description of work, if any, to be performed and a programme for its execution, and
  - b) the Contractor's proposals for any necessary modifications to the Programme according to Sub-Clause 8.3 or to any of the Contractor's obligations under the Contract, and
  - c) the Contractor's proposals for adjustment to the Contract Price.

Following the receipt of the Contractor's submission the Architect shall, after due consultation with the Employer and the Contractor, decide as soon as possible whether or not the variation shall be carried out. If the Architect decides that the variation shall be carried out, he shall issue a Variation Order clearly identified as such in accordance with the Contractor's submission or as modified by agreement.

If the Architect and the Contractor are unable to agree the adjustment of the Contract Price, the provisions of Sub-Clause 13.2.2 shall apply.

## 1322 Disagreement on Adjustment of the Contract Price

If the Contractor and the Architecture unable to agree on the adjustment of the Contract Price, the adjustment shall be determined in accordance with the rates specified in the Bills of Quantities or Schedule of Daywork Prices. If the rates contained in the Bills of Quantities or Dayworks Prices are not directly applicable to the specific work in question, suitable rates shall be established by the Architect reflecting the level of pricing in the Dayworks Prices. Where rates are not contained in the said Prices, the amount shall be such as is in all the circumstances reasonable, reflecting a market price. Due account shall be taken of any over-or underrecovery of overheads by the Contractor in consequence of the variation. The Contractor shall also be entitled to be paid:

- a) The cost of any partial execution of the Work srendered useless by any such variation,
- b) The cost of making necessary alterations to Plant already manufactured or in the course of manufacture or of any work done that has to be altered in consequence of such a variation,
- c) any additional costs incurred by the Contractor by the disruption of the progress of the Works as detailed in the Programme, and
- d) the net effect of the Contractor's financec osts, including interest, caused by the variation.

The Architect shall on this basis determine the rates or prices to enable on-account payment to be included in certificates of payment.

# 1323 Contractor to Proceed

On receipt of a Variation Order, the Contractor shall forth with proceed to carry out the variation and be bound to these Conditions in so doing as if such variation was stated in the Contract. The work shall not be delayed pending the granting of an extension of the Time for Completion or an adjustment to the Contract Price under Sub-Clause31.3.

#### 133 Value Engineering

- 13.3.1 TheContractor may, at anytime, submit to the Architect written proposal which (in the Contractor's opinion) will, if adopted, (i) accelerate completion, (ii) reduce the cost to the Procuring Entity of executing, maintaining or operating the Works, (iii) improve the efficiency or value to the Procuring Entity of the completed Works, or
  - (iv) otherwise be of benefit to the Procuring Entity.
- 13.3.2 The proposal shall be prepared at the cost of the Contractor and shall include the items listed in Sub-Clause 13.3 [Variation Procedure].
- 1323 If a proposal, which is approved by the Engineer, includes a change in the design of part of the Permanent Works, then unless otherwise agreed by both Parties:
  - a) The Contractor shall design this part,

- b) sub-paragraphs (a) to (d) of Sub-Clause 4.1 [Contractor's General Obligations] shall apply, and
- c) if this change results in a reduction in the contract value of this part, the Architect shall proceed in accordance with Sub-Clause 3.5 [Determinations] to agree or determine a fee, which shall be included in the Contract Price. This fee shall behalf (50%) of the difference between the following amounts:
  - such reduction in contract value, resulting from the change, excluding adjustments under Sub-Clause 13.8 [Adjustments for Changes in Legislation] and Sub-Clause 13.8 [Adjustments for Changes in Cost], and
  - ii) the reduction (if any) in the value to the Procuring Entity of the varied works, taking account of any improvement in quality, anticipated life or operational efficiencies.
- 13.3.4 However, if the amount established in item 13.2.3 (c) (i) is less than amount established in item 13.2.3 (c) (ii), there shall not be a fee. However, if the if the amount established in item 13.2.3 (c) (i) is more than amount established in item 13.2.3 (c) (ii), it shall result in a price variation to the Procuring Entity.

# 134 Variation Procedure for Value Engineering proposal

- 134.1 If the Architect requests a proposal, prior to instructing a Variation, the Contractor shall respond in writinga s soon as practicable, either by giving reasons why he cannot comply (if this is the case) or by submitting:
  - a) A description of the proposed work to be performed and a programme for its execution,
  - b) the Contractor's proposal for any necessary modifications to the programme according to Sub-Clause 8.3 [Programme] and to the Time for Completion, and
  - c) the Contractor's proposal for evaluation of the Variation.
- 13.4.2 The Architect shall, as soon as practicable after receiving such proposal (under Sub-Clause 13.2 [Value Project Engineering] or otherwise), respond with approval, disapproval or comments. The Contractor shall not delay any work whilst a waiting a response.
- Each instruction to execute a Variation, with any requirements for the recording of Costs, shall be issued by the Architect to the Contractor, who shall acknowledge receipt.
- Each Variation shall be evaluated in accordance with Clause 12 [Measurement and Evaluation], unless the Architect instructs or approves otherwise in accordance with this Clause.

## 135 Payment in Applicable Currencies

If the Contract provides for payment of the Contract Price in more than one currency, then whenever an adjustment is agreed, approved or determined as stated above, the amount payable in each of the applicable currencies shall be specified. For this purpose, reference shall be made to the actual or expected currency proportions of the Cost of the varied work, and to the proportions of various currencies specified for payment of the Contract Price.

#### 136 Provisional Sums

- 13.6.1 Each Provisional Sum shall only be used, in whole or inpart, in accordance with the Architect instructions, and the Contract Price shall be adjusted accordingly. The total sum paid to the Contractor shall include only such amounts, for the work, supplies or services to which the Provisional Sum relates, as the Architect shall have instructed. For each Provisional Sum, the Architect May instruct:
  - a) Work to be executed (including Plant, Materials or services to be supplied) by the Contractor and valued under Sub-Clause 13.3 [Variation Procedure]; and/or
  - b) Plant, Materials or services to be purchased by the Contractor, from a nominated Subcontractor (as defined in Clause 5 [Nominated Subcontractors]) or otherwise; and for which there shall be included in the Contract Price:
    - i) The actual amounts paid (or due to be paid) by the Contractor, and
    - ii) a sum for overhead charges and profit, calculated as a percentage of these actual amounts by applying the relevant percentage rate (if any) stated in the appropriate Schedule. If there is no such rate, the percentage rate stated in **the Special Conditions of Contract** shall be applied.
- 13.62 The Contractor shall, when required by the Engineer, produce quotations, invoices, vouchers and accounts or receipts in substantiation.

## 137 Dayworks

- 13.7.1 For work of a minor or incidental nature, the Architect may instruct that a Variation shall be executed on a daywork basis. The work shall then be valued in accordance with the Daywork Schedule included in the Contract, and the following procedure shall apply. If a Daywork Schedule is not included in the Contract, this Sub-Clause shall not apply.
- Before ordering Goods for the work, the Contractor shall submit quotations to the Engineer. When applying for payment, the Contractor shall submit invoices, vouchers and accounts or receipts for any Goods.
- 13.73 Except for any items for which the Daywork Schedule specifies that payment is not due, the Contractor shall delive reach day to the Architect accurate statements induplicate which shall include the following details of the resources used in executing the previous day's work:
  - a) The names, occupations and time of Contractor's Personnel,
  - b) the identification, type and time of Contractor's Equipment and Temporary Works, and
  - c) the quantities and types of Plant and Materials used.
- One copy of each statement will, if correct, or when agreed, be signed by the Architect and returned to the Contractor. The Contractor shall then submit priced statements of these resources to the Engineer, prior to their inclusion in the next Statement under Sub-Clause 14.3 [Application for Interim Payment Certificates].

## 138 Adjustments for Changes in Legislation

- 13.8.1 The Contract Price shall be adjusted to take account of any increase or decrease in Cost resulting from a change in the Laws of Kenya (including the introduction of new Laws and the repeal or modification of existing Laws) or in the judicial or official governmental interpretation of such Laws, made after the Base Date, which affect the Contractor in the performance of obligations under the Contract.
- 13.82 If the Contractor suffers (or will suffer) delay and/or incurs (or will incur) additional Cost as a result of these changes in the Laws or in such interpretations, made after the Base Date, the Contractor shall give notice to the Architect and shall be entitled subject to Sub-Clause 20.1 [Contractor's Claims] to:
  - a) an extension of time for any such delay, if completion is or will be delayed, under Sub-Clause 8.4 [Extension of Time for Completion], and
  - b) payment of any such Cost, which shall be included in the Contract Price.
- 13.83 After receiving this notice, the Architect shall proceed in accordance with Sub-Clause 3.5 [Determinations] to agree or determine these matters.
- Not withstanding the foregoing, the Contractor shall not be entitled to an extension of time if the relevant delay has already been taken into account in the determination of a previous extension of time and such Cost shall not be separately paid if the same shall already have been taken into account in the indexing of any inputs to the table of adjustment data in accordance with the provisions of Sub-Clause 13.8 [Adjustments for Changes in Cost].

## 139 Adjustments for Changes in Cost

- 139.1 In this Sub-Clause, "table of adjustment data" means the completed table of adjustment data for local and foreign currencies included in the Schedules. If there is no such table of adjustment data, this Sub-Clause shall not apply.
- 1392 If this Sub-Clause applies, the amounts payable to the Contractor shall be adjusted for rises or falls in the cost of labor, Goods and other inputs to the Works, by the addition or deduction of the amounts determined by the formulae prescribed in this Sub-Clause. To the extent that full compensation for any rise or fall in Costs is not covered by the provisions of this or other Clauses, the Accepted Contract Amount shall be deemed to have included amounts to cover the contingency of other rises and falls in costs.
- 1393 The adjustment to be applied to the amount otherwise payable to the Contractor, as valued in accordance with the appropriate Schedule and certified in Payment Certificates, shall be determined from formulae for each of the currencies in which the Contract Price is payable. No adjustment is to be applied to work valued on the basis of Cost or current prices. The formulae shall be of the following general type:

## **Price Adjustment Formula**

Prices shall be adjusted for fluctuations in the cost of inputs only if **provided for in the SCC.** If so provided, the amounts certified in each payment certificate, before deducting for Advance Payment, shall be adjusted by applying the respective price adjustment factor to the payment amounts due in each currency. A separate formula of the type specified below applies:

#### P = A + B Im/Io

where:

**P** is the adjustment factor for the portion of the Contract Price payable.

**A** and **B** are coefficients **specified in the SCC**, representing then on adjustable and adjustable portions, respectively, of the Contract Price payable and

**Im** is the index prevailing at the end of the month being invoiced and **Io**c is the index prevailing 30 days before Bid opening for inputs payable.

**NOTE:** The sum of the two coefficients A and B should be 1 (one) in the formula for each currency. Normally, both coefficients shall be the same in the formulae for all currencies, since coefficient A, for the non adjustable portion of the payments, is a very approximate figure (usually 0.15) to take account of fixed cost elements or other nonadjustable components. The sum of the adjustments for each currency are added to the Contract Price.

- 139.4 The cost indices or reference prices stated in the table of adjustment data shall be used. If their source is in doubt, itshall be determined by the Engineer. Forth is purpose, reference shall be made to the values of the indices at stated dates (quoted in the fourth and fifth columns respectively of the table) for the purposes of clarification of the source; although these dates (and thus these values) may not correspond to the base cost indices.
- Incases where the "currency of index" is not the relevant currency of payment, each index shall be converted into the relevant currency of payment at the selling rate, established by the Central Bank of Kenya, of this relevant currency on the above date for which the index is required to be applicable.
- Until such time as each current cost index is available, the Architect shall determine a provisional index for the issue of Interim Payment Certificates. When a current cost index is available, the adjustment shall be recalculated accordingly.
- 13.9.7 If the Contractor fails to complete the Works within the Time for Completion, adjustment of prices there after shall be made using either (i) each index or price applicable on the date 49 days prior to the expiry of the Time for Completion of the Works, or (ii) the current index or price, whichever is more favorable to the Procuring Entity.
- The weightings (coefficients) for each of the factors of cost stated in the table(s) of adjustment data shall only be adjusted if they have been rendered unreasonable, unbalanced or in applicable, as a result of Variations.

#### 14. CONTRACT PRICE AND PAYMENT

#### 14.1 The Contract Price

- 14.1.1 Unless otherwise stated in the Special Conditions:
  - a) The value of the payment certificate shall be agreed or determined under Sub-Clause 12.3 [Evaluation] and be subject to adjustments in accordance with the Contract;
  - b) the Contractor shall pay all taxes, duties and fees required to be paid by him under the Contract, and the Contract Price shall not be adjusted for any of these costs except as stated in Sub-Clause 13.7 [Adjustments for Changes in Legislation];
  - c) any quantities which may be set out in the Bill of Quantities or other Schedule are estimated quantities and are not to be taken as the actual and correct quantities:

- i) of the Works which the Contractor is required to execute, or
- ii) for the purposes of Clause 12 [Measurement and Evaluation]; and
- d) the Contractor shall submit to the Engineer, within 30 days after the Commencement Date, a proposed breakdown of each lump sum price in the Schedules. The Architect may take account of the break down when preparing Payment Certificates but shall not be bound by it.
- 14.12 Notwithstanding the provisions of subparagraph (b), Contractor's Equipment, including essential spare parts there for, imported by the Contractor for the sole purpose of executing the Contract shall not be exempt from the payment of import duties and taxes upon importation.

## 14.2 Advance Payment

- 14.2.1 The Procuring Entity shall make an advance payment, as an interest-free loan for mobilization and cashflow support, when the Contractor submits a guarantee in accordance with this Clause. The total advance payment, the number and timing of instalments (if more than one), and the applicable currencies and proportions, shall be as stated in the **Special Conditions of Contract.**
- Unless and until the Procuring Entity receives this guarantee, or if the total advance payment is not stated in the Special Conditions of Contract, this Sub-Clause shall not apply.
- 14.23 The Architect shall deliver to the Procuring Entity and to the Contractor an Interim Payment Certificate for the advance payment or its first instalment after receiving a Statement (under Sub-Clause 14.3 [Application for Interim Payment Certificates]) and after the Procuring Entity receives (i) the Performance Security in accordance with Sub-Clause 4.2 [Performance Security] and (ii) a guarantee in amounts and currencies equal to the a dvance payment. This guarantee shall be issued by a reputable bank or financial institutions elected by the Contractor and shall be in the form annexed to the Special Conditions or in another form approved by the Procuring Entity.
- The Contractor shall ensure that the guarantee is valid and enforceable until the advance payment has been repaid, but its amount shall be progressively reduced by the amount repaid by the Contractor as indicated in the Payment Certificates. If the terms of the guarantee specify its expiry date, and the advance payment has not been repaid by the date 30 days prior to the expiry date, the Contractor shall extend the validity of the guarantee until the advance payment has been repaid.
- Unless stated otherwise in **the Special Conditions of Contract**, the advance payment shall be repaid through percentage deductions from the interim payments determined by the Architect in accordance with Sub-Clause 14.6 [Issue of Interim Payment Certificates], as follows:
  - a) Deductions shall commence in the next interim Payment Certificate following that in which the total of all certified interim payments (excluding the advance payment and deductions and repayments of retention) exceeds 30 percent (30%) of the Accepted Contract Amount less Provisional Sums; and
  - b) deductions shall be made at the amortization rate stated in the **Special Conditions of Contract** of the amount of each Interim Payment Certificate (excluding the advance payment and deductions for its repayments as well as deductions for retention money) in the currencies and proportions of the advance payment until such time as the advance payment has been repaid; provided that the advance payment shall be completely repaid prior to the time when 90 percent (90%) of the Accepted Contract Amount less Provisional Sums has been certified for payment.
- 14.2.6 If the advance payment has not been repaid prior to the issue of the Taking-Over Certificate for the Works or prior to termination under Clause 15 [Termination by Procuring Entity], Clause 16 [Suspension and Termination by Contractor] or Clause 19 [Force Majeure] (as thec ase may be), the whole of the balance then outstanding shall immediately become due and in case of termination under Clause 15 [Termination by Procuring Entity], except for Sub-Clause 14.2.7 [Procuring Entity's Entitlement to Termination for Convenience], payable by the Contractor to the Procuring Entity.

## **143** Application for Interim Payment Certificates

- 143.1 The Contractor shall submit a Statement (in number of copies indicated in the **Special Conditions of Contract**) to the Architect after the end of each month, in a form approved by the Engineer, showing in detail the amounts to which the Contractor considers itself to be entitled, together with supporting documents which shall include the report on the progress during this month in accordance with Sub-Clause4.21 [Progress Reports].
- 14.32 The Statement shall include the following items, as applicable, which shall be expressed in the various currencies in which the Contract Price is payable, in the sequence listed:
  - a) the estimated contract value of the Works executed and the Contractor's Documents produced up to the end of the month (including Variations but excluding items described in sub-paragraphs (b) to (g) below);
  - b) any amounts to be added and deducted for changes in legislation and changes in cost, in accordance with Sub-Clause 13.7 [Adjustments for Changes in Legislation] and Sub-Clause 13.8 [Adjustments for Changes in Cost];
  - c) any amount to be deducted for retention, calculated by applying the percentage of retention stated in the Special Conditions of Contract to the total of the above amounts, until the amount so retained by the Procuring Entity reaches the limit of Retention Money (if any) stated in the Special Conditions of Contract;
  - d) any amounts to be added for the advance payment and (if more than one instalment) and to be deducted for its repayments in accordance with Sub-Clause 14.2 [Advance Payment];
  - e) any amounts to be added and deducted for Plant and Materials in accordance with Sub-Clause 14.5 [Plant and Materials intended for the Works];
  - f) any other additions or deductions which may have become due under the Contractor otherwise, including those under Clause 20 [Claims, Disputes and Arbitration]; and
  - g) the deduction of amounts certified in all previous Payment Certificates.

#### 144 Schedule of Payments

- 14.4.1 I fthe Contract includes a schedule of payments specifying the instalments in which the Contract Price will be paid, then unless otherwise stated in this schedule:
  - a) The instalments quoted in this schedule of payments shall be the estimated contract values for the purposes of sub-paragraph (a) of Sub-Clause 14.3 [Application for Interim Payment Certificates];
  - b) Sub-Clause 14.5 [Plant and Materials intended for the Works] shall not apply; and
  - c) If these instalments are not defined by reference to the actual progress achieved in executing the Works, and if actual progress is found to be less or more than that on which this schedule of payments was based, then the Architect may proceed in accordance with Sub-Clause 3.5 [Determinations] to agree or determine revised instalments, which shall take account of the extent to which progress is less or more than that on which the instalments were previously based.
- 14.4.2 If the Contract does not include a schedule of payments, the Contractor shall submit non-binding estimates of the payments which he expects to become due during each quarterly period. The first estimate shall be submitted within 42 days after the Commencement Date. Revised estimates shall be submitted at quarterly intervals, until the Taking-Over Certificate has been issued for the Works.

#### 14.5 Plant and Materials intended for the Works

- 145.1 If this Sub-Clause applies, Interim Payment Certificates shall include, under sub-paragraph (e) of Sub-Clause 14.3, (i) an amount for Plant and Materials which have been sent to the Site for incorporation in the Permanent Works, and (ii) a reduction when the contract value of such Plant and Materials is included as part of the Permanent Works under sub-paragraph (a) of Sub-Clause 14.3 [Application for Interim Payment Certificates].
- 1452 If the lists referred to in sub-paragraphs (b)(i) or (c)(i) below are not included in the Schedules, this Sub-Clause shall not apply.

- 1453 The Architect shall determine and certify each addition if the following conditions are satisfied:
  - a) The Contractor has:
    - i) kept satisfactory records (including the orders, receipts, Costs and use of Plant and Materials) which are available for inspection, and
    - (ii) submitted statement of the Cost of acquiring and delivering the Plant and Materials to the Site, supported by satisfactory evidence;

and either:

- b) the relevant Plant and Materials:
  - i) are those listed in the Schedules for payment when shipped,
  - ii) have been shipped to Kenya, enroute to the Site, in accordance with the Contract; and
  - iii) are described in a clean shipped bill of lading or other evidence of shipment, which has been submitted to the Architect together with evidence of payment of freight and insurance, any other documents reasonably required, and a bank guarantee in a form and issued by an entity approved by the Procuring Entity in amounts and currencies equal to the amount due under this Sub-Clause: this guarantee may be in a similar form to the form referred to in Sub-Clause14.2 [Advance Payment] and shall be valid until the Plant and Materials are properly stored on Site and protected against loss, damage or deterioration; or
- c) the relevant Plant and Materials:
  - i) are those listed in the Schedules for payment when delivered to the Site, and
  - ii) have been delivered to and are properly stored on the Site, are protected against loss, damage or deterioration and appear to be in accordance with the Contract.
- 145.4 The additional amount to be certified shall be the equivalent of eighty percent (80%) of the Architect determination of the cost of the Plant and Materials (including delivery to Site), taking account of the documents mentioned in this Sub-Clause and of the contract value of the Plant and Materials.
- 1455 The currencies for this additional amount shall be the same as those in which payment will become due when the contract value is included under sub-paragraph (a) of Sub-Clause 14.3 [Application for Interim Payment Certificates]. At that time, the Payment Certificate shall include the applicable reduction which shall be equivalent to, and in the same currencies and proportions as, this additional amount for the relevant Plant and Materials.

## 14.6 Issue of Interim Payment Certificates

- No amount will be certified or paid until the Procuring Entity has received and approved the Performance Security. Thereafter, the Architect shall, within 30 days after receiving a Statement and supporting documents, deliver to the Procuring Entity and to the Contractor an Interim Payment Certificate which shall state the amount which the Architect fairly determines to be due, with all supporting particulars for any reduction or withholding made by the Architect on the Statemen tif any.
- However, prior to issuing the Taking-Over Certificate for the Works, the Architect shall not be bound to issue an Interim Payment Certificate in an amount which would (after retention and other deductions) be less than the minimum amount of Interim Payment Certificates (if any) stated **in the Special Conditions of Contract**. In this event, the Architect shall give notice to the Contractor accordingly.
- 14.63 An Interim Payment Certificate shall not be withheld for any other reason, although:
  - a) if anything supplied or work done by the Contractor is not in accordance with the Contract, the cost of rectification or replacement may be withheld until rectification or replacement has been completed; and/or
  - b) if the Contractor was or is failing to perform any work or obligation in accordance with the Contract, and had been so notified by the Engineer, the value of this work or obligation may be withheld until the work or obligation has been performed.
- 14.6.4 The Architect may in any Payment Certificate make any correction or modification that should properly be made to any previous Payment Certificate. A Payment Certificate shall not be deemed to indicate the Architect acceptance, approval, consent or satisfaction.

#### 14.7 Payment

- 14.7.1 The Procuring Entity shall pay to the Contractor:
  - a) The advance payment shall be paid within 60 days after signing of the contract by both parties or within 60 days after receiving the documents in accordance with Sub-Clause 4.2 [Performance Security] and Sub-Clause 14.2 [Advance Payment], which ever is later;
  - b) The amount certified in each Interim Payment Certificate within 60 days after the Architect Issues Interim Payment Certificate; and
  - c) the amount certified in the Final Payment Certificate within 60 days after the Procuring Entity Issues Interim Payment Certificate; or after determination of any disputed amount shown in the Final Statement in accordance with Sub-Clause 16.2 [Terminationby Contractor].
- 14.72 Payment of the amount due in each currency shall be made into the bank account, nominated by the Contractor, in the payment country (forth is currency) specified in the Contract.

## 14.8 Delayed Payment

- 14.8.1 If the Contractor does not receive payment in accordance with Sub-Clause 14.7 [Payment], the Contractor shall be entitled to receive financing charges (simple interest) monthly on the amount unpaid during the period of delay. This period shall be deemed to commence on the date for payment specified in Sub-Clause 14.7 [Payment], irrespective (in the case of its sub-paragraph (b) of the date on which any Interim Payment Certificate is is sub-paragraph.
- 14.82 These financing charges shall be calculated at the annual rate of three percentage points above the mean rate of the Central Bank in Kenya of the currency of payment, or if not available, the inter bank offered rate, and shall be paid in such currency.
- 14.8.3 The Contractor shall be entitled to this payment without formal notice and certification, and without prejudice to any other right or remedy.

#### 14.9 Payment of Retention Money

- When the Taking-Over Certificate has been issued for the Works, the first half of the Retention Money shall be certified by the Architect for payment to the Contractor. If a Taking-Over Certificate is issued for a Section or part of the Works, a proportion of the Retention Money shall be certified and paid. This proportion shall behalf (50%) of the proportion calculated by dividing the estimated contract value of the Section or part, by the estimated final Contract Price.
- 14.9.2 Promptly after the latest of the expiry dates of the Defects Liability Periods, the outstanding balance of the Retention Money shall be certified by the Architect for payment to the Contractor. If a Taking-Over Certificate was issued for a Section, a proportion of the second half of the Retention Money shall be certified and paid promptly after the expiry date of the Defects Notification Period for the Section. This proportion shall behalf (50%) of the proportion calculated by dividing the estimated contract value of the Section by the estimated final Contract Price.
- However, if any work remains to be executed under Clause 11 [Defects Liability], the Architects hall be entitled to withhold certification of the estimated cost of this work until it has been executed.
- When calculating these proportions, no account shall be taken of any adjustments under Sub-Clause 13.7 [Adjustments for Changes in Legislation] and Sub-Clause 13.8 [Adjustments for Changes in Cost].
- 14.9.5 Unless otherwise stated in the Special Conditions, when the Taking-Over Certificate has been issued for the Works and the first half of the Retention Money has been certified for payment by the Engineer, the Contractor shall be entitled to substitute a Retention Money Security guarantee, in the form annexed to the Special Conditions or in another form approved by the Procuring Entity and issued by a reputable bank or financial institution selected by the Contractor, for the second half of the Retention Money.

14.9.6 The Procuring Entity shall return the Retention Money Security guarantee to the Contractor within 14 days after receiving a copy of the Completion Certificate.

#### 14.10 Statement at Completion

- 14.10.1 Within 84 days after receiving the Taking-Over Certificate for the Works, the Contractor shall submit to the Architect three copies of a Statement at completion with supporting documents, in accordance with Sub-Clause 14.3 [Application for Interim Payment Certificates], showing:
  - a) the value of all work done in accordance with the Contract up to the date stated in the Taking-Over Certificate for the Works.
  - b) any further sums which the Contractor considers to be due, and
  - c) an estimate of any other amounts which the Contractor considers will become due to him under the Contract. Estimated amounts shall be shown separately in this Statement at completion.
- 14.10.2 The Architect shall then certify in accordance with Sub-Clause 14.6 [Issue of Interim Payment Certificates].

## 14.11 Application for Final Payment Certificate

- 14.11.1 Within 60 days after receiving the Completion Certificate, the Contractor shall submit, to the Engineer, six copies of a draft final statement with supporting documents showing in detail in a form approved by the Engineer:
  - a) The value of all work done in accordance with the Contract, and
  - b) Any further sums which the Contractor considers to be due to him under the Contractor otherwise.
- 14.11.2 If the Architect disagrees with or cannot verify any part of the draft final statement, the Contractor shall submit such further information as the Architect may reasonably require within 30 days from receipt of said draft and shall make such changes in the draft as may be agreed between them. The Contractor shall then prepare and submit to the Architect the final statement as agreed. This agreed statement is referred to in these Conditions as the "Final Statement".
- 14.11.3 However, if, following discussions between the Architect and the Contractor and any changes to the draft final statement which are agreed, it be comes evident that a dispute exists, the Architect shall deliver to the Procuring Entity (with a copy to the Contractor) an Interim Payment Certificate for the agreed parts of the draft final statement. Thereafter, if the dispute is finally resolved under Sub-Clause 20.4 [Obtaining Dispute Board's Decision] or Sub-Clause 20.5 [Amicable Settlement], the Contractor shall then prepare and submit to the Procuring Entity (with a copy to the Engineer) a Final Statement.

#### 14.12 Discharge

When submitting the Final Statement, the Contractor shall submit a discharge which confirms that the total of the Final Statement represents full and final settlement of all moneys due to the Contractor under or in connection with the Contract. This discharge may state that it becomes effective when the Contractor has received the Performance Security and the out standing balance of this total, in which event the discharge shall be effective on such date.

#### **14.13** Issue of Final Payment Certificate

- 14.13.1 Within 30days after receiving the Final Statement and discharge in accordance with Sub-Clause 14.11 [Application for Final Payment Certificate] and Sub-Clause 14.12 [Discharge], the Architect shall deliver, to the Procuring Entity and to the Contractor, the Final Payment Certificate which shall state:
  - a) The amount which he fairly determines is finally due, and
  - b) After giving credit to the Procuring Entity for all amounts previously paid by the Procuring Entity and for all sums to which the Procuring Entity is entitled, the balance (if any) due from the Procuring Entity to the Contractor or from the Contractor to the Procuring Entity, as the case may be.
- 14.13.2 If the Contractor has not applied for a Final Payment Certificate in accordance with Sub-Clause 14.11 [Application for Final Payment Certificate] and Sub-Clause 14.12 [Discharge], the Architect shall request the Contractor to do so. If the Contractor fails to submit an application within a period of 30 days, the Architect shall issue the Final Payment Certificate for such amount as he fairly determines to be due.

#### 14.14 Cessation of Procuring Entity's Liability

- 14.14.1 The Procuring Entity shall not be liable to the Contractor for any matter or thing under or in connection with the Contract or execution of the Works, except to the extent that the Contractor shall have included an amount expressly for it:
  - a) in the Final Statement and also,
  - b) (except for matters or things arising after the issue of the Taking-Over Certificate for the Works) in the Statement at completion described in Sub-Clause 14.10 [Statement at Completion].
- 14.14.2 However, this Sub-Clause shall not limit the Procuring Entity's liability under his in demnification obligations, or the Procuring Entity's liability in any case of fraud, deliberate default or reckless misconduct by the Procuring Entity.

#### 14.15 Currencies of Payment

The Contract Price shall be paid in the currency or currencies named in the Schedule of Payment Currencies. If more than one currency is so named, payments shall be made as follows:

- a) If the Accepted Contract Amount was expressed in Local Currency only:
  - the proportions or amounts of the Local and Foreign Currencies, and the fixed rates of exchange to be used for calculating the payments, shall be as stated in the Schedule of Payment Currencies, except as otherwise agreed by both Parties;
  - ii) payments and deductions under Sub-Clause 13.5 [Provisional Sums] and Sub-Clause 13.7 [Adjustments for Changes in Legislation] shall be made in the applicable currencies and proportions; and
  - iii) other payments and deductions under sub-paragraphs (a) to (d) of Sub-Clause 14.3 [Application for Interim Payment Certificates] shall be made in the currencies and proportions specified in sub-paragraph (a) (i) above;
- b) payment of the damages specified in the Special Conditions of Contract, shall be made in the currencies and proportions specified in the Schedule of Payment Currencies;
- c) other payments to the Procuring Entity by the Contractor shall be made in the currency in which the sum was expended by the Procuring Entity, or in such currency as may be agreed by both Parties;
- d) if any amount payable by the Contractor to the Procuring Entity in a particular currency exceeds the sum payable by the Procuring Entity to the Contractor in that currency, the Procuring Entity may recover the balance of this amount from the sums otherwise payable to the Contractor in other currencies; and
- e) if no rates of exchange are stated in the Schedule of Payment Currencies, they shall be those prevailing on the Base Date and determined by the Central Bank of Kenya.

#### 15. TERMINATION BY PROCURING ENTITY

#### 15.1 Notice to correct any defects or failures

If the Contractor fails to carry out any obligation under the Contract, the Architect may by notice require the Contractor to make good the failure and to remedy it within 30 days.

## 15.2 Termination by Procuring Entity

- 152.1 The Procuring Entity shall be entitled to terminate the Contract if the Contractor breaches the contract based on following circumstances which shall include but not limited to:
  - a) fails to comply with Sub-Clause 4.2 [Performance Security] or with a notice under Sub-Clause 15.1 [Notice to Correct],
  - b) abandons the Works or otherwise plainly demonstrates the intention not to continue performance of his obligations under the Contract,

- c) without reasonable excuse fails:
  - to proceed with the Works in accordance with Clause 8 [Commencement, Delays and Suspension], or
  - ii) to comply with a notice issued under Sub-Clause 7.5 [Rejection] or Sub-Clause 7.6 [Remedial Work], within 30 days after receiving it,
- d) subcontracts the major part or whole of the Works or assigns the Contract without the consent of the Procuring Entity,
- e) becomes bankrupt or insolvent, goes into liquidation, has a receiving or administration order made against him, compounds with his creditors, or carries on business under a receiver, trustee or manager for the benefit of his creditors, or if any act is done or event occurs which (under applicable Laws) has a similar effect to any of theseacts or events, or
- f) gives or offers to give (directly or indirectly) to any person any bribe, gift, gratuity, commission or other thing of value, as an induce mentor reward:
- i) for doing or for bearing to do any action in relation to the Contract, or
- ii) for showing or for bearing to show favor or disfavor to any person in relation to the Contract, or
- iii) if any of the Contractor's Personnel, agents or Subcontractors gives or offers to give (directly or indirectly) to any person any such induce mentor reward as is described in this sub-paragraph (f). However, lawful inducements and rewards to Contractor's Personnel shall not entitle termination, or
- g) If the contract or repeatedly fails to remedy delivers defective work,
- h) based on reasonable evidence, has engaged in Fraud and Corruption as defined in paragraph 2.2 of the Appendix B to these General Conditions, incompeting for or in executing the Contract.
- In any of these events or circumstances, the Procuring Entity may, upon giving 14 days' notice to the Contractor, terminate the Contract and expel the Contractor from the Site. However, in the case of subparagraph (e) or (f) or (g) or (h), the Procuring Entity may by notice terminate the Contract immediately.
- 1523 The Procuring Entity's election to terminate the Contract shall not prejudice any other rights of the Procuring Entity, under the Contractor otherwise.
- 15.24 The Contractor shall then leave the Site and deliver any required Goods, all Contractor's Documents, and other design documents made by or for him, to the Engineer. However, the Contractor shall use his best efforts to comply immediately with any reasonable instructions included in the notice (i) for the assignment of any subcontract, and (ii) for the protection of life or property or for the safety of the Works.
- 15.25 After termination, the Procuring Entity may complete the Works and/ or arrange for any other entities to do so. The Procuring Entity and these entities may then use any Goods, Contractor's Documents and other design documents made by or on behalf of the Contractor.
- The Procuring Entity shall then give notice that the Contractor's Equipment and Temporary Works will be released to the Contractor at or near the Site. The Contractor shall promptly arrange their removal, at the risk and cost of the Contractor. However, if by this time the Contractor has failed to make a payment due to the Procuring Entity, these items may be sold by the Procuring Entity in order to recover this payment. Any balance of the proceeds shall then be paid to the Contractor.

#### 153 Valuation at Date of Termination

Assoon as practicable after a notice of termination under Sub-Clause 15.2 [Termination by Procuring Entity] has taken effect, the Architect shall proceed in accordance with Sub-Clause 3.5 [Determinations] to agree or determine the value of the Works, Goods and Contractor's Documents, and any other sums due to the Contractor for work executed in accordance with the Contract.

### 15.4 Payment after Termination

After a notice of termination under Sub-Clause 15.2 [Termination by Procuring Entity] has taken effect, the Procuring Entity may:

- a) Proceed in accordance with Sub-Clause 2.5 [Procurin Entity's Claims],
- b) withhold further payments to the Contractor until the costs of execution, completion and remedying of any defects, damages for delay in completion (if any), and all other costs incurred by the Procuring Entity, have been established, and/ or

c) recover from the Contractor any losses and damages incurred by the Procuring Entity and any extra costs of completing the Works, after allowing for any sum due to the Contractor under Sub-Clause 15.3 [Valuation at Date of Termination]. After recovering any such losses, damages and extra costs, the Procuring Entity shall pay any balance to the Contractor.

## 155 Procuring Entity's Entitlement to Termination for Convenience

The Procuring Entity shall be entitled to terminate the Contract, at any time at the Procuring Entity's convenience, by giving notice of such termination to the Contractor. The termination shall take effect 30 days after the later of the dates on which the Contractor receives this notice or the Procuring Entity returns the Performance Security. The Procuring Entity shall not terminate the Contract under this Sub-Clausein order to execute the Works itself or to arrange for the Works to be executed by another contractor or to avoid a termination of the Contract by the Contractor under Clause 16.2 [Termination by Contractor]. After this termination, the Contractor shall proceed in accordance with Sub-Clause 16.3 [Cessation of Work and Removal of Contractor's Equipment] and shall be paid in accordance with Sub-Clause 16.4 [Payment on Termination].

#### 15.6 Fraud and Corruption

The Contractor shall ensure compliance with the Kenya Government's Anti-Corruption Laws and its prevailing sanctions.

## 15.7 Corrupt gifts and payments of commission

- 15.7.1 The Contractor shall not;
  - a) Offer or give or agree to give to any person in the service of the Procuring Entity any gift or consideration of any kind as an inducement or reward for doing or for bearing to door for having done or for borne to do any act in relation to the obtaining or execution of this or any other Contract for the Procuring Entity or for showing or for bearing to show favor or disfavor to any person in relation to this or any other contract for the Procuring Entity.
  - b) Enter into this or any other contract with the Procuring Entity in connection with which commission has been paid or agreed to be paid by him or on his behalf or to his knowledge, unless before the Contract is made particulars of any such commission and of the terms and conditions of any agreement for the payment there of have been disclosed in writing to the Procuring Entity.
- 15.7.2 Any breach of this Condition by the Contractor or by anyone employed by him or acting on his behalf (whether with or without the knowledge of the Contractor) shall be an offence under the provisions of the Public Procurement and Asset Disposal Act (2015) and the Anti-Corruption and Economic Crimes Act (2003) of the Laws of Kenya.

#### 16 SUSPENSION AND TERMINATION BY CONTRACTOR

## 16.1 Contractor's Entitlement to Suspend Work

- 16.1.1 If the Architect fails to certify in accordance with Sub-Clause 14.6 [Issue of Interim Payment Certificates] or Sub-Clause 14.7 [Payment], or not receiving instructions that would enable the contractor to proceed with the works in accordance with the program, the Contractor may, after giving not less than 30 days' notice to the Procuring Entity, suspend work (or reduce the rate of work) unless and until the Contractor has received the Payment Certificate, reasonable evidence or payment, as the case may be and as described in the notice.
- The Contractor's action shall not prejudice his entitlements to financing charges under Sub-Clause 14.8 [Delayed Payment] and to termination under Sub-Clause 16.2 [Terminationby Contractor].
- 16.13 If the Contractor subsequently receives such Payment Certificate, evidence or payment (as described in the relevant Sub-Clause and in the above notice) before giving a notice of termination, the Contractor shall resume normal working as soon as is reasonably practicable.
- 16.14 If the Contractor suffers delay and/ori neurs Cost as a result of suspending work (or reducing the rate of work) in accordance with this Sub-Clause, the Contractor shall give notice to the Architect and shall be entitled subject to Sub-Clause 20.1 [Contractor's Claims] to:

- a) an extension of time for any such delay, if completion is or will be delayed, under Sub-Clause 8.4 [Extension of Time for Completion], and
- b) payment of any such Cost-plus profit, which shall be included in the Contract Price.
- After receiving this notice, the Architect shall proceed in accordance with Sub-Clause 3.5 [Determinations] to agree or determine these matters.

## 163 Termination by Contractor

- 163.1 The Contractor shall be entitled to terminate the Contract if:
  - a) the Architect fails, within 60 days after receiving a Statement and supporting documents, to issue the relevant Payment Certificate,
  - b) the Contractor does not receive the amount due under an Interim Payment Certificate within 90 days after the expiry of the time stated in Sub-Clause1 4.7 [Payment] within which payment is to be made (except for deductions in accordance with Sub-Clause 2.5 [Procuring Entity's Claims]),
  - c) the Procuring Entity substantially fails to perform his obligations under the Contract in such manner as to materially and adversely affect the economic balance of the Contract and/or the ability of the Contractor to perform the Contract,
  - d) a prolonged suspension affects the whole of the Works as described in Sub-Clause 8.11 [Prolonged Suspension], or
  - e) the Procuring Entity becomes bankrupt or insolvent, goes into liquidation, has a receiving or administration order made against him, compounds with his creditors, or carries on business under a receiver, trustee or manager for the benefit of his creditors, or if any act is done or event occurs which (under applicable Laws) has a similar effect to any of these acts or events.
  - f) the Contractor does not receive the Architect instruction recording the agreement of both Parties on the fulfilment of the conditions for the Commencement of Works under Sub-Clause 8.1 [Commencement of Works].
- In any of these events or circumstances, the Contractor may, upon giving 14 days' notice to the Procuring Entity, terminate the Contract. However, in the case of sub-paragraph (f) or (g), the Contractor may by notice terminate the Contract immediately.
- 1633 The Contractor's election to terminate the Contract shall not prejudice any other rights of the Contractor, under the Contractor otherwise.

## 164 Cessation of Work and Removal of Contractor's Equipment

After a notice of termination under Sub-Clause 15.5 [Procuring Entity's Entitlement to Termination for Convenience], Sub-Clause 16.2 [Termination by Contractor] or Sub-Clause 19.6 [Optional Termination, Payment and Release] has taken effect, the Contractor shall promptly:

- a) cease all further work, except for such work as may have been instructed by the Architect for the protection of life or property or for the safety of the Works,
- b) hand over Contractor's Documents, Plant, Materials and other work, for which the Contractor has received payment, and
- c) remove all other Goods from the Site, except as necessary for safety, and leave the Site.

#### **165** Payment on Termination

After a notice of termination under Sub-Clause 16.2 [Termination by Contractor] has taken effect, the Procuring Entity shall promptly:

- a) Return the Performance Security to the Contractor,
- b) pay the Contractor in accordance with Sub-Clause 19.6 [Optional Termination, Payment and Release], and
- c) pay to the Contractor the amount of any loss or damage sustained by the Contractor as a result of this termination.

#### 17. RISK AND RESPONSIBILITY

#### 17.1 Indemnities

- 17.1.1 The Contractor shall indemnify and hold harmless the Procuring Entity, the Procuring Entity's Personnel, and their respective agents, against and from all claims, damages, losses and expenses (including legal fees and expenses) in respect of:
  - a) Bodily injury, sickness, disease or death, of any person what so ever arising outo for in the course of or by reason of the Contractor's design (if any), the execution and completion of the Works and the remedying of any defects, unless attributable to any negligence, willful actor breach of the Contract by the Procuring Entity, the Procuring Entity's Personnel, or any of their respective agents, and
  - b) damage to or loss of any property, real or personal (other than the Works), to the extent that such damage or loss arises out of or in the course of or by reason of the Contractor's design (if any), the execution and completion of the Works and the remedying of any defects, unless and to the extent that any such damage or loss is attributable to any negligence, willful act or breach of the Contract by the Procuring Entity, the Procuring Entity's Personnel, their respective agents, or anyone directly or indirectly employed by any of them.
- 17.12 The Procuring Entity shall indemnify and hold harmless the Contractor, the Contractor's Personnel, and their respective agents, against and from all claims, damages, losses and expenses (including legal fees and expenses) in respect of (1) bodily injury, sickness, disease or death, which is attributable to any negligence, willful act or breach of the Contract by the Procuring Entity, the Procuring Entity's Personnel, or any of their respective agents, and (2) the matters for which liability may be excluded from insurance cover, as described in sub-paragraphs (d)(i), (ii) and (iii) of Sub-Clause 18.3 [Insurance Against Injury to Persons and Damage to Property], unless and to the extent that any such damage or loss is attributable to any negligence, willful actor breach of the Contract by the contractor, the contractor's Personnel, their respective agents, or anyone directly or indirectly employed by any of them.

#### 17.2 Contractor's Care of the Works

- The Contractor shall take full responsibility for the care of the Works and Goods from the Commencement Date until the Taking-Over Certificate is issued (or is deemed to be issued under Sub-Clause 10.1 [Taking Over of the Works and Sections]) for the Works, when responsibility for the care of the Works shall pass to the Procuring Entity. If a Taking-Over Certificate is issued (or is so deemed to be issued) for any Section or part of the Works, responsibility for the care of the Section or part shall then pass to the Procuring Entity.
- 1722 After responsibility has accordingly passed to the Procuring Entity, the Contractor shall take responsibility for the care of any work which is outstanding on the date stated in a Taking-Over Certificate, until this outstanding work has been completed.
- 17.23 If any loss or damage happens to the Works, Goods or Contractor's Documents during the period when the Contractorisresponsible for their care, from any cause not listed in Sub-Clause 17.3 [Procuring Entity's Risks], the Contractor shall rectify the loss or damage at the Contractor's risk and cost, so that the Works, Goods and Contractor's Documents conform with the Contract.
- 17.24 The Contractor shall be liable for any loss or damage caused by any actions performed by the Contractor after a Taking-Over Certificate has been issued. The Contractor shall also be liable for any loss or damage which occurs after a Taking-Over Certificate has been issued and which arose from a previous event for which the Contractor was liable.

## 173 Procuring Entity's Risks

The risks referred to in Sub-Clause 17.4 [Consequences of Procuring Entity's Risks] below, in so far as they directly affect the execution of the Works in Kenya, are:

- a) War hostilities (whether war be declared or not),
- b) rebellion, riot, commotion or disorder, terrorism, sabotage by persons other than the Contractor's Personnel.
- c) explosive materials, ionizing gradiation or contamination by radio-activity, except as may be attributable to the Contractor's use of such explosives, radiation or radio-activity,
- d) pressure waves caused by aircraft or other aerial devices traveling at sonic or supersonic speeds,

- e) use or occupation by the Procuring Entity of any part of the Permanent Works, except as may be specified in the Contract,
- f) design of any part of the Works by the Procuring Entity's Personnel or by others for whom the Procuring Entity is responsible, and
- g) any operation of the forces of nature which is Unforeseeable or against which an experienced contractor could not reasonably have been expected to have taken adequate preventive precautions.

## 174 Consequences of Procuring Entity's Risks

- 17.4.1 If and to the extent that any of the risks listed in Sub-Clause 17.3 above results in loss or damage to the Works, Goods or Contractor's Documents, the Contractor shall promptly give notice to the Architect and shall rectify this loss or damage to the extent required by the Engineer.
- 17.42 If the Contractor suffers delay and/ or incurs Cost from rectifying this loss or damage, the Contractor shall give a further notice to the Architect and shall be entitled subject to Sub-Clause 20.1 [Contractor's Claims] to:
- (a) An extension of time for any such delay, if completion is or will be delayed, under Sub-Clause 8.4 [Extension of TimeforCompletion], and
- (b) Payment of any such Cost, which shall be included in the Contract Price. In the case of sub-paragraphs (e) and (g) of Sub-Clause 17.3 [Procuring Entity's Risks], Accrued Costs shall be payable.
- 17.43 After receiving this further notice, the Architect shall proceed in accordance with Sub-Clause 3.5 [Determinations] to agree or determine these matters.

## 175 Intellectual and Industrial Property Rights

- 175.1 In this Sub-Clause, "infringement" shall refer to an infringement (or alleged infringement) of any patent, registered design, copyright, trade mark, trade name, trade secret or other intellectual or industrial property right relating to the Works; and "claim" shall refer to a claim (or proceedings pursuing a claim) alleging an infringement.
- Whenever a Party does not give notice to the other Party of any claim within 30 days of receiving the claim, the first Party shall be deemed to have waived any right to indemnity under this Sub-Clause.
- 1753 The Procuring Entity shall indemnify and hold the Contractor harmless against and from any claim alleging an infringement which is or was:
  - a) An un avoidable result of the Contractor's compliance with the Contract, or
  - b) A result of any Works be ingused by the Procuring Entity:
    - i) for a purpose other than that indicated by, or reasonably to be inferred from, the Contract, or
    - ii) in conjunction with anything not supplied by the Contractor, unless such use was disclosed to the Contractor prior to the Base Date or is stated in the Contract.
- 175.4 The Contractor shall indemnify and hold the Procuring Entity harmless again stand from any other claim which arises out of or in relation to (i) the manufacture, use, sale or import of any Goods, or (ii) any design for which the Contractor is responsible.
- 1755 IfaPartyisentitledtobeindemnified under this Sub-Clause, the indemnifying Party may (at its cost) conduct negotiations for the settlement of the claim, and any litigation or arbitration which may arise from it. The other Party shall, at the request and cost of the indemnifying Party, assist in contesting the claim. This other Party (and its Personnel) shall not make any admission which might be prejudicial to the indemnifying Party, unless the indemnifying Party failed to take over the conduct of any negotiations, litigation or arbitration upon being requested to do so by such other Party.
- 175.6 For operation and maintenance of any plan to requipment installed, the contractor shall grant a non-exclusive and non-transferable license to the Procuring Entity under the patent, utility models ,or other intellectual rights owned by the contractor or a third party from whom the contract or has received the rights to grant sub-licenses and shall also grant to the Procuring Entity a non-exclusive and non-transferable rights (without the rights to sub-license) to use the know how and other technical information disclosed to the contract or under the contract. Nothing contained here-in shall be construed as transferring ownership of any patent, utility model, trademark, design, copy right, know-how or other intellectual rights from the contractor or any other third party to the Procuring Entity.

## 17.6 Limitation of Liability

- 17.6.1 Neither Party shall be liable to the other Party for loss of use of any Works, loss of profit, loss of any contractor for any in director consequential loss or damage which may be suffered by the other Party in connection with the Contract, other than as specifically provided in Sub-Clause 8.7 [Delay Damages]; Sub-Clause 11.2 [Cost of Remedying Defects]; Sub-Clause 15.4 [Payment after Termination]; Sub-Clause 16.4 [Payment on Termination]; Sub-Clause 17.1 [Indemnities]; Sub-Clause 17.4(b) [Consequences of Procuring Entity's Risks] and Sub-Clause 17.5 [Intellectual and Industrial Property Rights].
- The total liability of the Contractor to the Procuring Entity, under or in connection with the Contract other than under Sub-Clause 4.19 [Electricity, Water and Gas], Sub-Clause 4.20 [Procuring Entity's Equipment and Free- Issue Materials], Sub-Clause 17.1 [Indemnities] and Sub-Clause 17.5 [Intellectual and Industrial Property Rights], shall not exceed the sum resulting from the application of a multiplier (less or greater than one) to the Accepted Contract Amount, as stated in **the Special Conditions of Contract**, or (if such multiplier or other sum is not so stated) the Accepted Contract Amount.
- 17.63 This Sub-Clause shall not limit liability in any case of fraud, deliberate default or reckless misconduct by the defaulting Party.

## 17.7 Use of Procuring Entity's Accommodation/Facilities

- 17.7.1 The Contractor shall take full responsibility for the care of the Procuring Entity provided accommodation and facilities, if any, as detailed in the Specification, from the respective dates of hand-over to the Contractor until cessation of occupation (where hand-over or cessation of occupation may take place after the date stated in the Taking-Over Certificate for the Works).
- 17.72 If any loss or damage happens to any of the above items while the Contractor is responsible for their care arising from any cause whatsoever other than those for which the Procuring Entity is liable, the Contractor shall, at his own cost, rectify the loss or damage to the satisfaction of the Engineer.

#### 18 INSURANCE

#### 18.1 General Requirements for Insurances

- 18.1.1 In this Clause, "insuring Party" means, for each type of insurance, the Party responsible for effecting and maintaining the insurance specified in the relevant Sub-Clause.
- 18.1.2 Wherever the Contractor is the insuring Party, each insurance shall be effected with insurers and in terms approved by the Procuring Entity. These terms shall be consistent with any terms agreed by both Parties before the date of the Letter of Acceptance. This agreement of terms shall take precedence over the provisions of this Clause.
- 18.13 Wherever the Procuring Entity is the insuring Party, each insurance shall be effected with insurers and in terms acceptable to the Contractor. These terms shall be consistent with any terms agreed by both Parties before the date of the Letter of Acceptance. This agreement of terms shall take precedence over the provisions of this Clause.
- 18.14 If a policy is required to indemnify joint insured, the cover shall apply separately to each insured as though a separate policy had been issued for each of the joint insured. If a policy indemnifies additional joint insured, namely in addition to the insured specified in this Clause, (i) the Contractor shall act under the policy on behalf of these additional joint insured except that the Procuring Entity shall act for Procuring Entity's Personnel, (ii) additional joint insured shall not be entitled to receive payments directly from the insurer or to have any other direct dealings with the insurer, and (iii) the insuring Party shall require all additional joint insured to comply with the conditions stipulated in the policy.
- 18.15 Each policy insuring against loss or damage shall provide for payments to be made in the currencies required to rectify the loss or damage. Payments received from insurers shall be used for the rectification of the loss or damage.

- 18.1.6 The relevant insuring Party shall, within the respective periods stated in **the Special Conditions of Contract** (calculated from the Commencement Date), submit to the other Party:
  - a) Evidence that the insurances described in this Clause have been affected, and
  - b) copies of the policies for the insurances described in Sub-Clause 18.2 [Insurance for Works and Contractor's Equipment] and Sub-Clause 18.3 [Insurance against Injury to Persons and Damage to Property].
- When each premium is paid, the insuring Party shall submit evidence of payment to the other Party. Whenever evidence or policies are submitted, the insuring Party shall also give notice to the Engineer.
- 18.18 Each Party shall comply with the conditions stipulated in each of the insurance policies. The insuring Party shall keep the insurers informed of any relevant changes to the execution of the Works and ensure that insurance is maintained in accordance with this Clause.
- 18.19 Neither Party shall make any material alteration to the terms of any insurance without the prior approval of the other Party. If an insurer makes (or at tempts to make) any alteration, the Party first notified by the insurer shall promptly give notice to the other Party.
- 18.1.10 If the insuring Party fails to effect and keep in force any of the insurances it is required to effect and maintain under the Contractor fails to provide satisfactory evidence and copies of policies in accordance with this Sub- Clause, the other Party may (at its option and without prejudice to any other right or remedy) effect insurance for the relevant coverage and pay the premiums due. The insuring Party shall pay the amount of these premiums to the other Party, and the Contract Price shall be adjusted accordingly.
- 18.1.11 Nothing in this Clause limits the obligations, liabilities or responsibilities of the Contractor or the Procuring Entity, under the other terms of the Contractor otherwise. Any amounts not insured or not recovered from the insurers shall be borne by the Contractor and/or the Procuring Entity.
- 18.1.12 Procuring Entity in accordance with these obligations, liabilities or responsibilities. However, if the insuring Party fails to effect and keep in force an insurance which is available and which it is required to effect and maintain under the Contract, and the other Party neither approves the omission nor effects insurance for the coverage relevant to this default, any moneys which should have been recoverable under this insurance shall be paid by the insuring Party.
- 18.1.13 Payments by one Party to the other Party shall be subject to Sub-Clause 2.5 [Procuring Entity's Claims] or Sub-Clause 20.1 [Contractor's Claims], as applicable.
- 18.1.14 The Contractor shall be entitled to place all insurance relating to the Contract (including, but not limited to the insurance referred to Clause 18) with insurers from any eligible source country.

#### 182 Insurance for Works and Contractor's Equipment

- 182.1 The insuring Party shall insure the Works, Plant, Material sand Contractor's Documents for not less than the full reinstatement cost including the costs of demolition, removal of debris and professional fees and profit. This insurance shall be effective from the date by which the evidence is to be submitted under sub-paragraph (a) of Sub-Clause 18.1 [General Requirements for Insurances], until the date of issue of the Taking-Over Certificate for the Works.
- The insuring Party shall maintain this insurance to provide cover until the date of issue of the Performance Certificate, for loss or damage for which the Contractor is liable arising from a cause occurring prior to the issue of the Taking-Over Certificate, and for loss or damage caused by the Contractor in the course of any other operations (including those under Clause 11 [Defects Liability]).
- The insuring Party shall insure the Contractor's Equipment for not less than the full replacement value, including delivery to Site. For each item of Contractor's Equipment, the insurance shall be effective while it is being transported to the Site and until it is no longer required as Contractor's Equipment.
- 1824 Unless otherwise stated in the Special Conditions, insurances under this Sub-Clause:
  - a) Shall be effected and maintained by the Contractor as insuring Party,

- b) shall be in the joint names of the Parties, who shall be jointly entitled to receive payments from the insurers, payments being held or allocated to the Party actually bearing the costs of rectifying the loss or damage,
- c) shall cover all loss and damage from any cause not listed in Sub-Clause 17.3 [Procuring Entity's Risks],
- d) shall also cover, to the extent specifically required in the tendering documents of the Contract, loss or damage to a part of the Works which is attributable to the use or occupation by the Procuring Entity of another part of the Works, and loss or damage from the risks listed in sub-paragraphs (c), (g) and (h)of Sub-Clause 17.3 [Procuring Entity's Risks], excluding (in each case) risks which are not insurable at commercially reasonable terms, with deductibles per occurrence of not more than the amount stated in the Special Conditions of Contract (if an amount is not so stated,t his sub-paragraph (d) shall not apply), and
- e) may however exclude loss of, damage to, and reinstatement of:
  - i) a part of the Works which is in a defective condition due to a defect in its design, materials or workmanship (but cover shall include any other parts which are lost or damaged as a direct result of this defective condition and not as described in sub-paragraph (ii) below),
  - ii) apart of the Works which is lost or damaged inorder to reinstate any other part of the Works if this other part is in a defective condition due to a defect in its design, materials or workmanship,
  - iii) apart of the Works which has been taken over by the Procuring Entity, except to the extent that the Contractor is liable for the loss or damage, and
  - iv) Goods while they are not in Kenya, subject to Sub-Clause 14.5 [Plant and Materials intended for the Works].
- If, more than one year after the Base Date, the cover described in sub-paragraph (d) above ceases to be available at commercially reasonable terms, the Contractor shall (as insuring Party) give notice to the Procuring Entity, with supporting particulars. The Procuring Entity shall then (i) be entitled subject to Sub-Clause 2.5 [Procuring Entity's Claims] to payment of an amount equivalent to such commercially reasonable terms asthe Contractor should have expected to have paid for such cover, and (ii) be deemed, unless he obtains the cover at commercially reasonable terms, to have approved the omission under Sub-Clause 18.1 [General Requirements for Insurances].

#### 183 Insurance against Injury to Persons and Damage to Property

- 183.1 The insuring Party shall insure against each Party's liability for any loss, damage, death or bodily injury which may occur to any physical property (except things insured under Sub-Clause 18.2 [Insurance for Works and Contractor's Equipment]) or to any person (except persons insured under Sub-Clause 18.4 [Insurance for Contractor's Personnel]), which may arise out of the Contractor's performance of the Contract and occurring before the issue of the Performance Certificate.
- This insurance shall be for a limit per occurrence of not less than the amount stated in **the Special Conditions of Contract**, with no limit on the number of occurrences. If an amount is not stated in the **Special Conditions of Contract**, this Sub-Clause shall not apply.
- 1833 Unless otherwise stated in the Special Conditions, the insurances specified in this Sub-Clause:
  - a) Shall be effected and maintained by the Contractor as insuring Party,
  - b) shall be in the joint names of the Parties,
  - c) shall be extended to cover liability for all loss and damage to the Procuring Entity's property (except things insured under Sub-Clause 18.2) arising out of the Contractor's performance of the Contract, and
  - d) may however exclude liability to the extent that it arises from:
    - i) the Procuring Entity's right to have the Permanent Works executed on, over, under, in or
    - ii) through any land, and to occupy this land for the Permanent Works,
    - iii) damage which is an unavoidable result of the Contractor's obligations to execute the
    - iv) Works and remedy any defects, and
    - v) a cause listed in Sub-Clause 17.3 [Procuring Entity's Risks], except to the extent that cover is available at commercially reasonable terms.

#### 184 Insurance for Contractor's Personnel

- 18.4.1 The Contractor shall effect and maintain insurance against liability for claims, damages, losses and expenses (including legal fees and expenses) arising from injury, sickness, disease or death of any person employed by the Contractor or any other of the Contractor's Personnel.
- The insurance shall cover the Procuring Entity and the Architect against liability for claims, damages, losses and expenses (including legal fees and expenses) arising from injury, sickness, disease or death of any person employed by the Contractoror any othe rof the Contractor's Personnel, except that this insurance may exclude losses and claims to the extent that they arise from any act or neglect of the Procuring Entity or of the Procuring Entity's Personnel.
- 18.43 The insurance shall be maintained in full force and effect during the whole time that these personnel are assisting in the execution of the Works. For a Subcontractor's employees, the insurance may be effected by the Subcontractor, but the Contractor shall be responsible for compliance with this Clause.

#### 19. FORCE MAJEURE

## 19.1 Definition of Force Majeure

- 19.1.1 In this Clause, "Force Majeure" means an exceptional event or circumstance:
  - a) Which is beyond a Party's control,
  - b) Which such Party could not reasonably have provided against before entering into the Contract,
  - c) which, having arisen, such Party could not reasonably have avoided or over come, and
  - d) which is not substantially attributable to the other Party.
- 19.12 Force Majeure may include, but is not limited to, exceptional events or circumstances of the kind listed below, s olong as conditions (a) to (d) above are satisfied:
  - a) war, hostilities (whether war be declared or not), invasion, act of foreign enemies,
  - b) rebellion, terrorism, sabotage by persons other than the Contractor's Personnel, revolution, insurrection, military or usurped power, or civil war,
  - c) riot, commotion, disorder, strike or lock out by persons other than the Contractor's Personnel,
  - d) munitions of war, explosive materials, ionizing radiation or contamination by radio-activity, except as maybeattributabletotheContractor'suseofsuchmunitions, explosives, radiation or radio-activity, and
  - e) natural catastrophes such as earthquake, hurricane, typhoon or volcanic activity.

## 192 Notice of Force Majeure

- If a Party is or will be prevented from performing its substantial obligations under the Contract by Force Majeure, then it shall give notice to the other Party of the event or circumstances constituting the Force Majeure and shall specify the obligations, the performance of which is or will be prevented. The notice shall be given within 14 days after the Party became aware, or should have become aware, of the relevant event or circumstance constituting Force Majeure.
- 1922 The Party shall, having given notice, be excused performance of its obligations for so long as such Force Majeure prevents it from performing them.
- Not withstanding any other provision of this Clause, Force Majeure shall not apply to obligations of either Party to make payments to the other Party under the Contract.

## 193 Duty to Minimize Delay

Each Party shall at all times use all reasonable endeavors to minimize any delay in the performance of the Contract as a result of Force Majeure. A Party shall give notice to the other Party when it ceases to be affected by the Force Majeure.

## 19.4 Consequences of Force Majeure

194.1 If the Contractor is prevented from performing his substantial obligations under the Contract by Force Majeure of which notice has been given under Sub-Clause 19.2 [Notice of Force Majeure], and suffers delay and/ or incurs Cost by reason of such Force Majeure, the Contractor shall be entitled subject to Sub-Clause 20.1 [Contractor's Claims] to:

- a) an extension of time for any such delay, if completion is or will be delayed, under Sub-Clause 8.4 [Extension of Time for Completion], and
- b) if the event or circumstance is of the kind described in sub-paragraphs (i) to (iv) of Sub-Clause 19.1 [Definition of Force Majeure] and, in sub-paragraphs (ii) to (iv), occurs in Kenya, payment of any such Cost, including the costs of rectifying or replacing the Works and/or Goods damaged or destroyed by Force Majeure, to the extent they are not indemnified through the insurance policy referred to in Sub-Clause18.2 [Insurance for Works and Contractor's Equipment].
- 1942 After receiving this notice, the Architect shall proceed in a ccordance with Sub-Clause 3.5 [Determinations] to agree or determine these matters.

## 195 Force Majeure Affecting Subcontractor

If any Subcontractor is entitled under any contract or agreement relating to the Works to relief from force majeure on terms additional to or broader than those specified in this Clause, such additional or broader force majeure events or circumstances shall not excuse the Contractor's non-performance or entitle him to relief under this Clause.

#### 19.6 Optional Termination, Payment and Release

- 19.6.1 If the execution of substantially all the Works in progress is prevented for a continuous period of 84 days by reason of Force Majeure of which notice has been given under Sub-Clause 19.2 [Notice of Force Majeure], or for multiple periods which total more than 140 days due to the same notified Force Majeure, then either Party may give to the other Party a notice of termination of the Contract. In this event, the termination shall take effect 7 days after the notice is given, and the Contractor shall proceed in accordance with Sub-Clause 16.3 [Cessation of Work and Removal of Contractor's Equipment].
- 19.62 Upon such termination, the Architect shall determine the value of the work done and issue a Payment Certificate which shall include:
  - a) The amounts payable for any work carried out for which a price is stated in the Contract;
  - b) the Cost of Plant and Materials ordered for the Works which have been delivered to the Contractor, or of which the Contractor is liable to accept delivery: this Plant and Materials shall become the property of (and be at the risk of) the Procuring Entity when paid for by the Procuring Entity, and the Contractor shall place the same at the Procuring Entity's disposal;
  - c) other Cost or liabilities which in the circumstances were reasonably and necessarily incurred by the Contractor in the expectation of completing the Works;
  - d) the Cost of removal of Temporary Works and Contractor's Equipment from the Site and the return of these items to the Contractor's works in his country (or to any other destination at no greater cost); and
  - e) the Cost of repatriation of the Contractor's staff and lab or employed wholly in connection with the Works at the date of termination.

#### 19.7 Release from Performance

Not withstanding any other provision of this Clause, if any event or circumstance outside the control of the Parties (including, but not limited to, Force Majeure) arises which makes it impossible or unlawful for either or both Parties to fulfil its or their contractual obligations or which, under the law governing the Contract, entitles the Parties to be released from further performance of the Contract, then upon notice by either Party to the other Partyofsucheventorcircumstance:

- a) The Parties shall be discharged from further performance, without prejudice to the rights of either Party in respect of any previous breach of the Contract, and
- b) The sum payable by the Procuring Entity to the Contractor shall be the same as would have been payable under Sub-Clause 19.6 [Optional Termination, Payment and Release] if the Contract had been terminated under Sub-Clause 19.6.

#### 20. SETTLEMENT OF CLAIMS AND DISPUTES

#### 20.1 Contractor's Claims

- 20.1.1 If the Contractor considers itself to be entitled to any extension of the Time for Completion and/or any additional payment, under any Clause of these Conditions or otherwise in connection with the Contract, the Contractor shall give Notice to the Engineer, describing the event or circumstance giving rise to the claim. The notice shall be given as soon as practicable, and not later than 30 days after the Contractor became aware, or should have become aware, of the event or circumstance.
- 20.12 If the Contractor fails to give notice of a claim within such period of 30 days, the Time for Completion shall not be extended, the Contractor shall not be entitled to additional payment, and the Procuring Entity shall be discharged from all liability in connection with the claim. Otherwise, the following provisions of this Sub-Clause shall apply.
- 20.13 The Contractor shall also submit any other notices which are required by the Contract, and supporting particulars for the claim, all as relevant to such event or circumstance.
- 20.1.4 The Contractor shall keep such contemporary records as may be necessary to substantiate any claim, either on the Site or at an other location acceptable to the Engineer. Without admitting the Procuring Entity's liability, the Architect may, after receiving any notice under this Sub-Clause, monitor the record-keeping and/or instruct the Contractor to keep further contemporary records. The Contractor shall permit the Architect to inspect all these records and shall (if instructed) submit copies to the Engineer.
- 20.15 Within 42days after the Contractor became aware (or should have become aware) of the event or circumstance giving rise to the claim, or within such other period as may be proposed by the Contractor and approved by the Engineer, the Contractor shall send to the Architect fully detailed claim which includes full supporting particulars of the basis of the claim and of the extension of time and/ or additional payment claimed. If the event or circumstance giving rise to the claim has a continuing effect:
  - a) This fully detailed claim shall be considered as interim;
  - b) The Contractor shall send further interim claims at monthly intervals, giving the accumulated delay and/ or amount claimed, and such further particulars as the Architect may reasonably require; and
  - c) The Contractor shall send a final claim within 30 days after the end of the effects resulting from the eventor circumstance, or within such other period as may be proposed by the Contractor and approved by the Engineer.
- 20.1.6 Within 42 days after receiving a Notice of a claim or any further particulars supporting a previous claim, or within such other period as may be proposed by the Architect and approved by the Contractor, the Architect shall respond with approval, or with disapproval and detailed comments. He may also request any necessary further particulars but shall nevertheless give his response on the principles of the claim within the above defined time period.
- 20.1.7 Within the above defined period of 42 days, the Architect shall proceed in accordance with Sub-Clause 3.5 [Determinations] to agree or determine (i) the extension (if any) of the Time for Completion (before or after its expiry) in accordance with Sub-Clause 8.4 [Extension of Time for Completion], and/or (ii) the additional payment (if any) to which the Contractor is entitled under the Contract.
- 20.1.8 Each Payment Certificate shall include such additional payment for any claim as has been reasonably substantiated as due under the relevant provision of the Contract. Unless and until the particulars supplied are sufficient to substantiate the whole of the claim, the Contractor shall only be entitled to payment for such part of the claim as he has been able to substantiate.
- 20.19 If the Architect does not respond within the time frame defined in this Clause, either Party may consider that the claim is rejected by the Architect and any of the Parties may refer the dispute for amicable settlement in accordance with Clause 20.3.
- 20.1.10 The requirements of this Sub-Clause are in addition to those of any other Sub-Clause which may apply to a claim. If the Contractor fails to comply with this or another Sub-Clause in relation to any claim, any extension of time and/ or additional payment shall take account of the extent (if any) to which the failure has prevented or prejudiced proper investigation of the claim, unless the claim is excluded under the second paragraph of this Sub-Clause 20.3.

## 20.2 Procuring Entity's Claims

- If the Procuring Entity considers itself to be entitled to any payment under any Clause of these Conditionsor otherwise in connection with the Contract, and/or to any extension of the Defects Notification Period, the Procuring Entity or the Architect shall give notice and particulars to the Contractor. However, notice is not required for payments due under Sub-Clause 4.19 [Electricity, Water and Gas], under Sub-Clause 4.20 [Procuring Entity's Equipment and Free-Issue Materials], or for other services requested by the Contractor.
- The notice shall be given as soon as practicable and no longer than 30 days after the Procuring Entity became aware, or should have become aware, of the event or circumstances giving rise to the claim. A notice relating to any extension of the Defects Notification Period shall be given before the expiry of such period.
- The particulars shall specify the Clause or other basis of the claim and shall include substantiation of the amount and/or extension to which the Procuring Entity considers itself to be entitled in connection with the Contract. The Architect shall then proceed in accordance with Sub-Clause 3.5 [Determinations] to agree or determine (i) the amount (if any) which the Procuring Entity is entitled to be paid by the Contractor, and/or (ii) the extension (if any) of the Defects Notification Period in accordance with Sub-Clause 11.3 [Extension of Defects Notification Period].
- This amount may be included as a deduction in the Contract Price and Payment Certificates. The Procuring Entity shall only be entitled to set off against or make any deduction from an amount certified in a Payment Certificate, or to otherwise claim against the Contractor, in accordance with this Sub-Clause.

#### 203 Amicable Settlement

Where a notice of a claim has been given, both Parties shall attempt to settle the dispute amicably before the commencement of arbitration. However, unless both Parties agree otherwise, the Party giving a notice of a claim in accordance with Sub-Clause 20.1 above should move to commence arbitrationa fter 60 days from the day on which a notice of a claim was given, even if no attempt at an amicable settlement has been made.

#### 20.4 Matters that may be referred to arbitration

Notwithstanding anything stated herein the following matters may be referred to arbitration before the practical completion of the Works or abandonment of the Works or termination of the Contract by either party:

- a) Whether or not the issue of an instruction by the Architect is empowered by these Conditions.
- b) Whether or not a certificate has been improperly withheld or is not in accordance with these Conditions.
- c) Any dispute arising in respect risks arising from matters referred to in Clause 17.3 and Clause 19.
- e) All other matters shall only be referred to arbitration after the completion or alleged completion of the Works or termination or alleged termination of the Contract, unless the Procuring Entity and the Contractor agree otherwise in writing.

#### 205 Arbitration

- 205.1 Any claim or dispute between the Parties arising out of or in connection with the Contract not settled amicably in accordance with Sub-Clause 20.3 shall be finally settled by arbitration.
- No arbitration proceedings shall be commenced on any claim or dispute where notice of a claim or dispute has not been given by the applying party within ninety days of the occurrence or discovery of the matter or issue giving rise to the dispute.
- Not withstanding the issue of a notice as stated above, the arbitration of such a claim or dispute shall not commence unless an attempt has in the first instance been made by the parties to settle such claim or dispute amicably with or without the assistance of third parties. Proof of such attempt shall be required.
- 2054 The Arbitrator shall, without prejudice to the generality of his powers, have powers to direct such measurements, computations, tests or valuations as may in his opinion be desirable in order to determine the rights of the parties and assess and a ward any sums which ought to have been the subject of or included in any certificate.

- The Arbitrator shall, without prejudice to the generality of his powers, have powers to open up, review and revise any certificate, opinion, decision, requirement or notice and to determine all matters in dispute which shall be submitted to him in the same manner as if no such certificate, opinion, decision require mentor notice had been given.
- The arbitrators shall have full power to open up, review and revise any certificate, determination, instruction, opinion or valuation of the Engineer, relevant to the dispute. Nothing shall disqualify representatives of the Parties and the Architect from being called as a witness and giving evidence before the arbitrators on any matter whatsoever relevant to the dispute.
- 205.7 Neither Party shall be limited in the proceedings before the arbitrators to the evidence, or to the reasons for dissatisfaction given in its Notice of Dissatisfaction.
- 205.7 Arbitration may be commenced prior to or after completion of the Works. The obligations of the Parties, and the Architect shall not be altered by reason of any arbitration being conducted during the progress of the Works.
- 2058 The terms of the muneration of each or all the members of Arbitration shall be mutually agreed upon by the Parties when agreeing the terms of appointment. Each Party shall be responsible for paying one-half of this remuneration.

#### **20.6** Arbitration with National Contractors

- 20.6.1 If the Contractis with national contractors, arbitration proceedings will be conducted in accordance with the Arbitration Laws of Kenya. In case of any claim or dispute, such claim or dispute shall be notified in writing by either party to the other with a request to submit it to arbitration and to concur in the appointment of an Arbitrator within thirty days of the notice. The dispute shall be referred to the arbitration and final decision of a person to be agreed between the parties. Failing agreement to concur in the appointment of an Arbitrator, the Arbitrator shall be appointed, on the request of the applying party, by the Chairman or Vice Chairman of any of the following professional institutions;
  - i) Architectural Association of Kenya
  - ii) Institute of Quantity Surveyors of Kenya
  - iii) Association of Consulting Engineers of Kenya
  - iv) Chartered Institute of Arbitrators (Kenya Branch)
  - v) Institution of Engineers of Kenya
- 20.62 The institution written to first by the aggrieved party shall take precedence over all other institutions.

#### **20.7** Arbitration with Foreign Contractors

- 207.1 Arbitration with foreign contractors shall be conducted in accordance with the arbitration rules of the United Nations Commission on International Trade Law (UNCITRAL); or with proceedings administered by the International Chamber of Commerce (ICC) and conducted under the ICC Rules of Arbitration; by one or more arbitrators appointed in accordance with said arbitration rules.
- The place of arbitration shall be a location specified in the SCC; and the arbitration shall be conducted in the language for communications defined in Sub-Clause 1.4 [Law and Language].

#### **20.8** Alternative Arbitration Proceedings

Alternatively, the Parties may refer the matter to the Nairobi Centre for International Arbitration (NCIA) which offers a neutral venue for the conduct of national and international arbitration with commitment to providing institutional support to the arbitral process.

#### 20.9 Failure to Comply with Arbitrator's Decision

- 209.1 The award of such Arbitrator shall be final and binding up on the parties.
- 2092 In the even that a Party fails to comply with a final and binding Arbitrator's decision, then the other Party may, without prejudice to any other rights it may have, refer the matter to a competent court of law.

## 20.10 Contract operations to continue

Notwithstanding any reference to arbitration herein,

- 1.1.1 the parties shall continue to perform their respective obligations under the Contract unless they otherwise agree; and
- 1.12 the Procuring Entity shall pay the Contractor any monies due the Contractor.

# **SECTION IX - SPECIAL CONDITIONS OF CONTRACT**

The following Special Conditions shall supplement the GCC. Whenever there is a conflict, the provisions here in shall prevail over those in the GCC.

Part A - Contract Data

Conditions	Sub Clause	Data	
Procuring Entity's name and address	1.1	THE PRINCIPAL SECRETARY— STATE DEPARTMENT FOR BLUE ECONOMY AND FISHERIES of P.O.BOX 58187 – 00200 NAIROBI	
Name and Reference No. of the Contract	1.1	W.P.ITEM NO.D116 CO/KLF/2301 JOB NO.11261A TENDER NO: MMBE&MA/SDBE&F/11/2023-2024	
Engineer's Name and Address	1.1 and 3.1.1	The Works Secretary, State Department for Public Works of P.O.Box 30743-00100	
Time for completion	1.1	20 weeks	
Section	1.1	Not applicable	
Defects Liability Period	1.1	26 weeks	
Electronic transimission systems	1.3 1.6	To be agreed with the Engineer	
Time for parties to enter into a contract agreement	1.0	Within 14 Days after receiving the Notification of Award by the contractor and before expiry of the tender validity period.	
Time for access to the site	2.1.1	To be agreed with the Engineer	
Architect Duties and Responsibilities	3.1.6 (b) (ii)	Variations that exceed the accepted contract Amount shall require approval from the procurement entity	
Performance Security	4.2.1	The performance security will be in the form of a performance bank guarantee in the amount of 5% of the accepted Amount in the same currency(ies) of the accepted contract amount	
Contractor's Representative Name	4.3.1	To be agreed with the Engineer	
Normal Working Hours	6.5	0800 Hrs to 1700 Hrs	
Commencement date	8.1.1	To be agreed with the Engineer	
Delay damages for the Works	8.7.1 & 14.15 (b)	0.025 % of the Contract price per day	
Maximum amount for Delay Damages	8.7.1	5% of the final contract price	

Conditions	Sub Clause	Data
Provisional Sums	13.6. (b)(ii)	As determined by the Engineer
Adjustments for Changes in Cost	13.9	Cost indices as published by the Kenya National Bureau of Statistics
Total advance payment	14.2.1	Not applicable
Repayment amortization rate of advance payment	14.2.5 (b)	Not applicable
Percentage of Retention	14.3.2 (c)	10%
Limit of Retention Money	14.3.2 (c)	5 % of the Accepted Contract Amount
Plant and Materials	14.5.3(b)(i)	If Sub-Clause 14.5 applies: Plant and Materials for payment Free on Board [Not Applicable].
	14.5.3(c)(i)	Plant and Materials for payment when delivered to the Site: Plant and materials to be incorporated into permanent works
Minimum Amount of Interim Payment Certificates	num Amount of Interim  14.6  As per valuation of	
Publishing source of commercial interest rates for financial charges in case of delayed payment	14.8	Central Bank of Kenya average rate for base lending prevailing plus 3%
Key Personnel names	6.9.1	To be agreed with the Engineer
Maximum total liability of the Contractor to the Procuring Entity	17.6.2	As per applicable laws
Periods for submission of insurance:	18.1.6	
<ul><li>a. evidence of insurance.</li><li>b. Relevant policies</li></ul>		14 days <u>14</u> days
Maximum amount of deductibles for insurance of the Procuring Entity's risks	18.2.4 (d)	As per applicable laws
Minimum amount of third- party insurance	18.3.2	As per applicable laws
The place of arbitration	20.7.2	To be agreed upon

## **SECTION X - CONTRACT FORMS**

FORM No. 1 - NOTIFICATION OF INTENTION TO AWARD

FORM NO. 2 – REQUEST FOR REVIEW

FORM No. 3-LETTEROF AWARD

FORM No. 4 - CONTRACT AGREEMENT

FORM No. 5 - PERFORMANCE SECURITY [Option 1 - Unconditional Demand Bank Guarantee]

FORM No. 6- PERFORMANCE SECURITY [Option 2– Performance Bond]

FORM No. 7 - ADVANCE PAYMENT SECURITY

FORM No. 8 - RETENTION MONEY SECURITY

FORM No. 9 - BENEFICIAL OWNERSHIP DISCLOSURE FORM

# FORM No 1: NOTIFICATION OF INTENTION TO AWARD OF CONTRACT

For the attention of Tenderer's Authorized Representative

This Notification of Award shall be sent to each Tenderer that submitted a Tender and was not successful. Send this Notification to the Tenderer's Authorized Representative named in the Tender Information Form on the format below.

## **FORMAT**

	i)	Name: [insert Authorized Representative's name]
	ii)	Address: [insert Authorized Representative's Address]
	iii)	Telephone: [insert Authorized Representative's telephone/fax numbers]
	iv)	Email Address: [insert Authorized Representative's email address]
		PORTANT: insert the date that this Notification is transmitted to Tenderers. The Notification must be sent [I Tenderers simultaneously. This means on the same date and as close to the same time as possible.]
2.	Date	e of transmission: [email] on [date] (local time)
	This	Notification is sent by (Name and designation)
3.	<u>Noti</u>	fication of Award
	i)	Procuring Entity: [insert the name of the ProcuringEntity]
	ii)	Project: [insert name ofproject]
	iii)	Contract title: [insert the name of thecontract]
	iv)	ITT No: [insert ITT reference number from ProcurementPlan]
		Notification of Intention to Award (Notification) notifies you of our decision to award the above contract. transmission of this Notification begins the Standstill Period. During the Standstill Period, you may:
4.		uest a debriefing in relation to the evaluation of your tender by submitting a Procurement-related uplaint in relation to the decision to award the contracts.
	a)	The successful tenderers
	i)	Name of successful Tender
	ii)	Address of the successful Tender
	iii)	Contract price of the successful Tender Kenya Shillings
		(in words)
		b) The reasons for your tender being unsuccessful are as follows:
		c) OtherTenderers
		nes of all Tenderers that submitted a Tender. If the Tender's price was evaluated include the evaluated price as the Tender price as read out.

SNo	Name of Tender	Tender Price as read out	Tender's evaluated price (Note a)	One Reason Why Not Evaluated
1			process (a vote sa)	
2				
3				
4				
5				

(Note a) State NE if not evaluated

## 5. How to request a debriefing

- a) DEADLINE: The dead line to request a debriefing expires at midnight on [insert date] (local time).
- b) You may request a debriefing in relation to the results of the evaluation of your Tender. If you decide to request a debriefing your written request must be made within three (5) Business Days of receipt of this Notification of Intention to Award.
- c) Provide the contract name, reference number, name of the Tenderer, contact details; and address the request for debriefing as follows:
  - i) Attention: [insert full name of person, if applicable]
  - ii) Title/position: [insert title/position]
  - iii) Agency: [insert name of Procuring Entity]
  - iv) Email address: [insert email address]
- d) If your request for a debriefing is received within the 3 Days deadline, we will provide the debriefing within five (3) Business Days of receip tof your request. If we are unable to provide the debriefing within this period, the Standstill Period shall be extended by five (3) Days after the date that the debriefing is provided. If this happens, we will notify you and confirm the date that the extended Standstill Period will end.
- e) The debriefing may be in writing, by phone, video conference call or in person. We shall promptly advise you in writing how the debriefing will take place and confirm the date and time.
- f) If the deadline to request a debriefing has expired, you may still request a debriefing. In this case, we will provide the debriefing as soon as practicable, and normally no later than fifteen (15) Days from the date of publication of the Contract Award Notice.

#### 6. How to make a complaint

- a) Period: Procurement-related Complaint challenging the decision to award shall be submitted by midnight, [insert date] (local time).
- b) Provide the contract name, reference number, name of the Tenderer, contact details; and address the Procurement-related Complaint as follows:
  - i) Attention: [insert full name of person, if applicable]
  - ii) Title/position: [insert title/position]
  - iii) Agency: [insert name of Procuring Entity]
  - iv) Email address: [insert email address]
- c) At this point in the procurement process, you may submit a Procurement-related Complaint challenging the decision to award the contract. You do not need to have requested, or received, a debriefing before making this complaint. Your complaint must be submitted within the Standstill Period and received by us before the Standstill Period ends.
- d) Further information: For more information refer to the Public Procurement and Disposals Act 2015 and its Regulations a vailable from the Website <a href="https://www.ppra.go.ke">www.ppra.go.ke</a>.

You should read these documents before preparing and submitting your complaint.

- e) There are four essential requirements:
  - i) You must be an 'interested party'. In this case, that means a Tenderer who submitted a Tender in this tendering process and is the recipient of a Notification of Intention to Award.
  - ii) The complaint can only challenge the decision to award the contract.
  - iii) You must submit the complaint within the period stated above.
  - iv) You must include, in your complaint, all of the information required to support your complaint.

#### 7. Standstill Period

- i) DEADLINE: The Standstill Period is due to end at midnight on [insert date] (local time).
- ii) The Standstill Period lasts ten (14) Days after the date of transmission of this Notification of Intention to Award.
- iii) The Standstill Period may be extended as stated in paragraph Section 5(d) above.

If you have any questions regarding this Notification please do not hesitate to contact us. On behalf of the Procuring Entity:

Signature:
Name:
Title/position:
Telephone:

# FORM NO. 2- REQUEST FOR REVIEW

## FORM FOR REVIEW (r.203(1))

PUBLIC PROCUREMENT ADMINISTRATIVE REVIEW BOARD
APPLICATION NOOF20
BETWEEN
APPLICANT
AND
RESPONDENT (Procuring Entity)
Request for review of the decision of the
REQUEST FOR REVIEW
I/Wethe above named Applicant(s), of address: Physical addressP. O. Box No
1.
2.
By this memorandum, the Applicant requests the Board for an order/orders that:
1.
2.
SIGNED(Applicant) Dated onday of/20
FOR OFFICIAL USE ONLY Lodged with the Secretary Public Procurement Administrative Review Board onday of20
SIGNED

**Board Secretary** 

# **FORM NO 3: LETTER OF AWARD**

letterhead paper of the Procuring Entity]
[date]
To: [name and address of the Contractor]  This is to notify you that your Tender dated [date] for execution of the [name of the Contract and identification number, as given in the Contract Data] for the Accepted Contract Amount [amoun tin numbers and words] [name
of currency], as corrected and modified in accordance with the Instructions to Tenderers, is here by accepted by(name of Procuring Entity).
You are requested to furnish the Performance Security within in accordance with the Conditions of Contract, using, for that purpose, one of the Performance Security Forms included in Section VIII, Contract Forms, of the Tender Document.
Authorized Signature:
Name and Title of Signatory:
Name of Procuring Entity:
Attachment: Contract Agreement:

# FORM NO 4: CONTRACT AGREEMENT

En	tity"),	of the one part, and		
"th	e Cor	tractor"), of the other part:		
exe	ecuted	AS the Procuring Entity desires that the Worldby the Contractor, and has accepted a Tended the remedying of any defects there in,	rksknownaser by the Contractor for the execution	should be and completion of these
Th	e Proc	curing Entity and the Contractor agree as followers	ows:	
1.		his Agreement words and expressions shall h Contract documents referred to.	have the same meanings as are respec	tively assigned to them in
2.		following documents shall be deemed to for element shall prevail over all other Contract of		t of this Agreement. This
	a)	theNotification of Award		
	b)	the Form of Tender		
	c)	the addenda Nos(if any)		
	d)	the Special Conditions of Contract		
	e)	the General Conditions of Contract;		
	f)	the Specifications		
	g)	the Drawings; and		
	h)	the completed Schedules and any other do	cuments forming part of the contract.	
3.	Agr	consideration of the payments to be made be element, the Contractor here by covenants we ects therein in conformity in all respects with	with the Procuring Entity to execute	
4.	of tl	Procuring Entity here by covenants to pay the Works and the remedying of defects there is er the provisions of the Contract at the times	in, the Contract Price or such other su	m as may become payable
		VITNESS where of the parties here to have covers of Kenya on the day, month and year speci		in accordance with the
	Sigi	neda nd sealed by	(for	the Procuring Entity)
	Sigi	ned and sealed by	(f	or the Contractor).

## FORM NO. 5 - PERFORMANCE SECURITY

[O <sub>I</sub>	ption 1 - Unconditional Demand Bank Guarantee]	
$[G\iota$	uarantor letterhead]	
Ber	neficiary: [insert name and Address of Procuring Entity]	
Dat	te:[Insert date of issue]	
Gua	arantor: [Insert name and address of place of issue, unless indicated in the letterhead]	
1.	We have been informedthat(hereinafter called "the	
	We have been informedthat (hereinafter called "the Contractor") has entered into Contract No dated with (name of	
	Procuring Entity)(the Procuring Entity as the Beneficiary), for the execution of(hereinafter called "the Contract").	
2.	Furthermore, we understand that, according to the conditions of the Contract, a performance guarantee is required.	
3.	3. Atthe request of the Contractor, we as Guarantor, here by irrevocably undertake to pay the Beneficiary any sum or sums not exceeding in total an amount of(in words),¹ such sum being payable in the types and proportions of currencies in which the Contract Price is payable, upon receipt by us of the Beneficiary's complying demand supported by the Beneficiary's statement, whether in the demand it self or in a separate signed document accompanying or identifying the demand, stating that the Applicant is in breach of its obligation(s) under the Contract, without the Beneficiary needing to prove or to show grounds for your demand or the sum specified therein.	
4.	This guarantee shall expire, no later than the	
5.	The Guarantor agrees to a one-time extension of this guarantee for a period not to exceed [six months] [one year], inresponse to the Beneficiary's written request for such extension, such request to be presented to the Guarantor before the expiry of the guarantee."	
	[Name of Authorized Official, signature(s) and seals/stamps]	
	Note: All italicized text (including footnotes) is for use in preparing this form and shall be deleted from the final product.	

<sup>&</sup>lt;sup>1</sup>The Guarantor shall insert an amount representing the percentage of the Accepted Contract Amount specified in the Letter of Acceptance, less provisional sums, if any, and denominated either in the currency of the Contract or a freely convertible currency acceptable to the Beneficiary.

<sup>&</sup>lt;sup>2</sup>Insert the date twenty-eight days after the expected completion date as described in GC Clause 11.9. The Procuring Entity should note that in the event of an extension of this date for completion of the Contract, the Procuring Entity would need to request an extension of this guarantee from the Guarantor. Such request must be in writing and must be made prior to the expiration date established in the guarantee.

# FORM No. 6- PERFORMANCE SECURITY

## [Option 2– Performance Bond]

[Note: Procuring Entities a readvised to use Performance Security – Unconditiona lDemand Bank Guarantee in stead of Performance Bond due to difficulties involved in calling Bond holder to action]

[G	uara	ntor letterhead or SWIFT identifier code]
Be	nefic	iary: [insertnameandAddressofProcuringEntity]
Da	te:	[Insert date of issue]
PE	RFC	DRMANCE BONDNo.:
Gt	ıaraı	ntor: [Insert name and address of place of issue, unless indicated in the letterhead]
1.	Ву	this Bond as Principal (hereinafter called "the Contractor") and as Surety (hereinafter called
	amo typo the	as Surety (hereinafter called e Surety"), are held and firmly bound unto_] as Obligee (hereinafter called "the Procuring Entity") in the bount of for the payment of which sum well and truly to be made in the es and proportions of currencies in which the Contract Price is payable, the Contractor and the Surety bind mselves, their heirs, executors, administrators, successors and assigns, jointly and severally, firmly by these sents.
2.	of_ spe	JEREAS the Contractor has entered into a written Agreement with the Procuring Entity dated theday, for in accordance with the documents, plans cifications, and amendments there to, which to the extent here in provided for, are by reference made part here and are here in after referred to as the Contract.
3.	per oth Ent	W, THEREFORE, the Condition of this Obligation is such that, if the Contractor shall promptly and faithfully form the said Contract (including any amendments thereto), then this obligation shall be null and void; erwise, it shall remain in full force and effect. Whenever the Contractor shall be, and declared by the Procuring ity to be, in default under the Contract, the Procuring Entity having performed the Procuring Entity's igations there under, the Surety may promptly remedy the default, or shall promptly:
	a)	Complete the Contract in accordance with its terms and conditions; or
	b)	Obtain a tender or tenders from qualified tenderers for submission to the Procuring Entity for completing the Contract in accordance with its terms and conditions, and upon determination by the Procuring Entity and the Surety of the lowest responsive Tenderers, arrange for a Contract between such Tenderer, and Procuring Entity and make a vailable as work progresses (even though there should be a default or a succession of defaults under the Contract or Contracts of completion arranged under this paragraph) sufficient funds to pay the cost of completion less the Balance of the Contract Price; but not exceeding including other costs and damages for which the Surety may be liable hereunder, the amount set forth in the first paragraph hereof. The term "Balance of the Contract Price," as used in this paragraph, shall mean the total amount payable by Procuring Entity to Contractor under the Contract, less the amount properly paid by Procuring Entity to Contractor; or
	c)	Pay the Procuring Entity the amount required by Procuring Entity to complete the Contract in accordance with its terms and conditions upto a total not exceeding the amount of this Bond.
4.	The	Surety shall not be liable for a greater sum than the specified penalty of this Bond.
5.	Tak oth	y suit under this Bond must be instituted before the expiration of one year from the date of the issuing of the ting-Over Certificate. No right of action shall accrue on this Bond to or for the use of any person or corporation er than the Procuring Entity named here in or the heirs, executors, administrators, successors, and assigns of Procuring Entity.
6.	thes	estimony whereof, the Contractor has here unto set his hand and affixed his seal, and the Surety has caused se presents to be sealed with his corporate seal duly at tested by the signature of his legal representative, this of

SIGNED ON	on behalf of	
By	in the capacity of	
Inthepresenceof		
SIGNED ON	on behalf of	
Ву	in the capacity of	
Inthepresence of		

## FORM NO. 7 - ADVANCE PAYMENT SECURITY

	emand Bank Guarantee] fuarantor letterhead]
Be	eneficiary:[Insert name and Address of ProcuringEntity]
	ite: [Insert date of issue]
	DVANCE PAYMENT GUARANTEE No.: [Insert guarantee reference number]
	parantor: [Insert name and address of place of issue, unless indicated in the letterhead]
1.	We have been informed that (hereinafter called "the Contractor") has entered into Contract No dated with the Beneficiary, for the execution of (hereinafter called" the Contract").
2.	Furthermore, we understand that, according to the conditions of the Contract, an advance payment in the sum(in words) is to be made against an advance payment guarante
3.	At the request of the Contractor, we as Guarantor, here by irrevocably undertake to pay the Beneficiary any sum or sums not exceeding in total an amount of
	b) Has failed to repay the advance payment in accordance with the Contract conditions, specifying the amount which the Applicant has failed to repay.
4.	A demand under this guarantee may be presented as from the presentation to the Guarantor of a certificate from the Beneficiary's bank stating that the advance payment referred to above has been credited to the Contractor on its account numberat
5.	The maximum amount of this guarantee shall be progressively reduced by the amount of the advance payment repaid by the Contractor as specified in copies of interim statements or payment certificates which shall be presented to us. This guarantee shall expire, at the latest, upon our receipt of a copy of the interim payment certificate indicating that ninety (90) percent of the Accepted Contract Amount, less provisional sums, has been certified for payment, oronthe
6.	The Guarantor agrees to a one-time extension of this guarantee for a period not to exceed [six months] [one year], in response to the Beneficiary's written request for such extension, such request to be presented to the Guarantor before the expiry of the guarantee.
	[Name of Authorized Official, signature(s) and seals/stamps]
	<b>Note:</b> All italicized text (including footnotes) is for use in preparing this form and shall be deleted from the final product.

<sup>&</sup>lt;sup>1</sup>The Guarantor shall insert an amount representing the amount of the advance payment and denominated either in the currency of the advance paymen tas specified in the Contract.

<sup>&</sup>lt;sup>2</sup>Insert the expected expiration date of the Time for Completion. The Procuring Entity should note that in the event of an extension of the time for completion of the Contract, the Procuring Entity would need to request an extension of this guarantee from the Guarantor. Such request must be in writing and must be made prior to the expiration date established in the guarantee.

## FORM NO. 8 - RETENTION MONEY SECURITY

[Demand Bank Guarantee] [Guarantor letterhead]	
Date:[Insert date of issue]	
Advance payment guarantee no. [Insert guarantee reference number]	
Guarantor: [Insert name and address of place of issue, unless indicated in the letterhead]	
1.	We have been informed that
2.	Furthermore, we understand that, according to the conditions of the Contract, the Beneficiary retains moneys upto the limit set forth in the Contract ("the Retention Money"), and that when the Taking-Over Certificate has been issued under the Contract and the first half of the Retention Money has been certified for payment, and payment of [insert the second half of the Retention Money] is to be made against a Retention Money guarantee.
3.	At the request of the Contractor, we, as Guarantor, hereby irrevocably undertake to pay the Beneficiary any sum or sums not exceeding in total an amount of <code>[insert amount in figures] ([insert amount in words])^l upon receipt by us of the Beneficiary's complying demands upported by the Beneficiary's statement, whether in the demand itself or in a separate signed document accompanying or identifyingthedemand, stating that the Contractor is in breach of its obligation(s) under the Contract, without your needing to prove or showgrounds for your demand or the sum specified there in.</code>
4.	A demand under this guarantee may be presented as from the presentation to the Guarantor of a certificate from the Beneficiary's bank stating that the second half of the Retention Money as referred to above has been credited to the Contractor on its account numberat[insert name and address of Applicant's bank].
5.	This guarantee shall expire no later than the
6.	The Guarantor agrees to a one-time extension of this guarantee for a period not to exceed [six months] [one year], in response to the Beneficiary's written request for such extension, such request to be presented to the Guarantor before the expiry of the guarantee.
	[Name of Authorized Official, signature(s) and seals/stamps]
	<i>Note:</i> All italicized text (including footnotes) is for use in preparing this form and shall be deleted from the final product.

<sup>&</sup>lt;sup>1</sup>The Guarantor shall insert an amount representing the amount of the second half of the Retention Money.

<sup>&</sup>lt;sup>2</sup>Insert a date that is twenty-eight days after the expiry of retention period after the actua lcompletion date of the contract. The Procuring Entity should note that in the event of an extension of this date for completion of the Contract, the Procuring Entity would need to request an extension of this guarantee from the Guarantor. Such request must be in writing and must be made prior to the expiration date established in the guarantee.

#### FORM NO. 9 BENEFICIAL OWNERSHIP DISCLOSURE FORM

(Amended and issued pursuant to PPRA CIRCULAR No. 02/2022)

# INSTRUCTIONS TO TENDERERS: DELETE THIS BOX ONCE YOU HAVE COMPLETED THE FORM

This Beneficial Ownership Disclosure Form ("Form") is to be completed by the successful tenderer pursuant to Regulation 13 (2A) and 13 (6) of the Companies (Beneficial Ownership Information) Regulations, 2020. In case of joint venture, the tenderer must submit a separate Form for each member. The beneficial ownership information to be submitted in this Form shall be current as of the date of its submission.

For the purposes of this Form, a Beneficial Owner of a Tenderer is any natural person who ultimately owns or controls the legal person (tenderer) or arrangements or a natural person on whose behalf a transaction is conducted, and includes those persons who exercise ultimate effective control over a legal person (Tenderer) or arrangement.

Tandan Dafananaa Na	[insert identification no]	
Tender Reference No.:	[insert identification no]	
Name of the Tender Title/Description:[insert name of the assignment] to:		
[insert comp	plete name of Procuring Entity]	
In response to the requirement in your notification additional information on beneficial ownership:options that are not applicable]	of award dated[insert date of notification of award] to furnish[select one option as applicable and delete the	

I) We here by provide the following beneficial ownership information.

**Details of Beneficial ownership** 


	Details of all Beneficial O	wners % of shares a person holds in the company Directly or indirectly	% of voting rights a person holds in the company	Whether a person directly or indirectly holds a right to appoint or remove a member of the board of directors of the company or an equivalent governing body of the Tenderer (Yes/No)	Whether a person directly or indirectly exercises significant influence or control over the Company (tenderer) (Yes / No)
	Full Name	Directly	- Directly% of voting	1. Having the right to appoint a majority of	Exercises significant influence or control
1.	National identity card number or Passport number	of shares	rights	the board of the directors or an equivalent governing	over the Company body of the Company (tenderer)
	Personal Identification Number (where applicable)	Indirectly % of shares	Indirectly % of voting rights	body of the Tenderer: YesNo 2. Is this right held directly or indirectly?:	YesNo  2. Is this influence or control exercised
	Nationality				directly or
	Date of birth [dd/mm/yyyy]			Direct	indirectly?  Direct
	Postal address			To dine of	
	Residential address			Indirect	Indirect
	Telephone number				
	Email address				
	Occupation or profession				

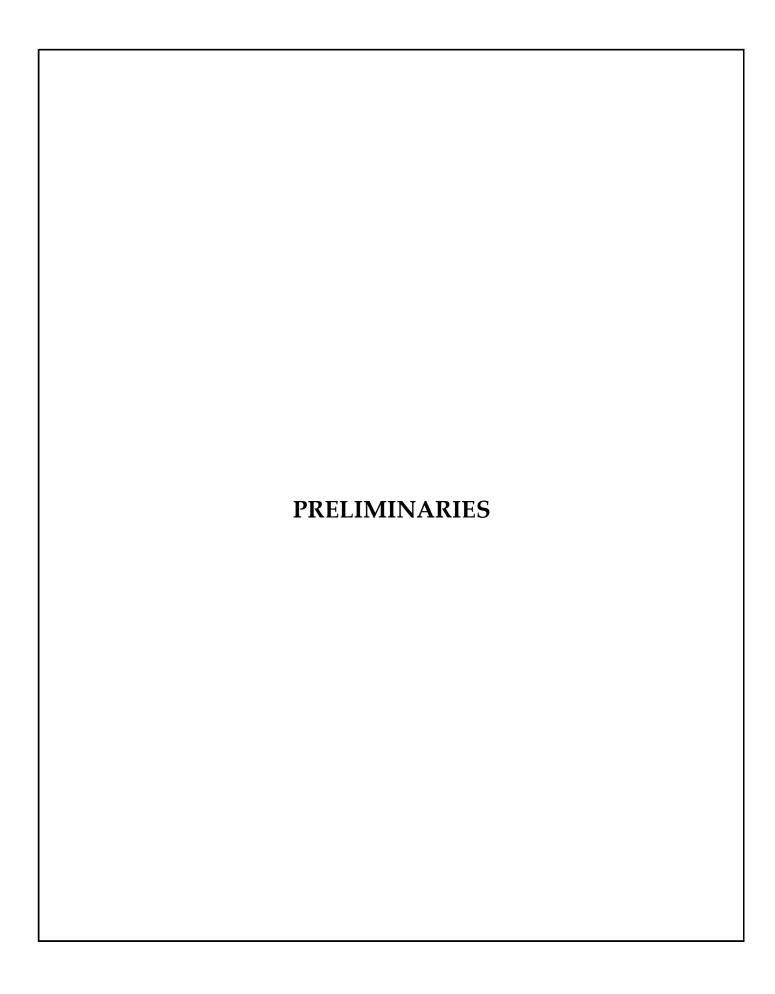
	Details of all Beneficial Owners	% of shares a person holds in the company Directly or indirectly	% of voting rights a person holds in the company	Whether a person directly or indirectly holds a right to appoint or remove a member of the board of directors of the company or an equivalent governing body of the Tenderer (Yes / No)	Whether a person directly or indirectly exercises significant influence or control over the Company (tenderer) (Yes / No)
2.	Full Name  National identity card number or Passport number  Personal Identification Number (where applicable)  Nationality(ies)  Date of birth [dd/mm/yyyy]  Postal address  Residential address  Telephone number  Email address  Occupation or profession	Directly % of shares  Indirectly % of shares	Directly% of voting rights  Indirectly% of voting rights	1. Having the right to appoint a majority of the board of the directors or an equivalent governing body of the Tenderer: YesNo  2. Is this right held directly or indirectly?:  Direct	1. Exercises significant influence or control over the Company body of the Company (tenderer) YesNo  2. Is this influence or control exercised directly or indirectly?  Direct
3. e.t					

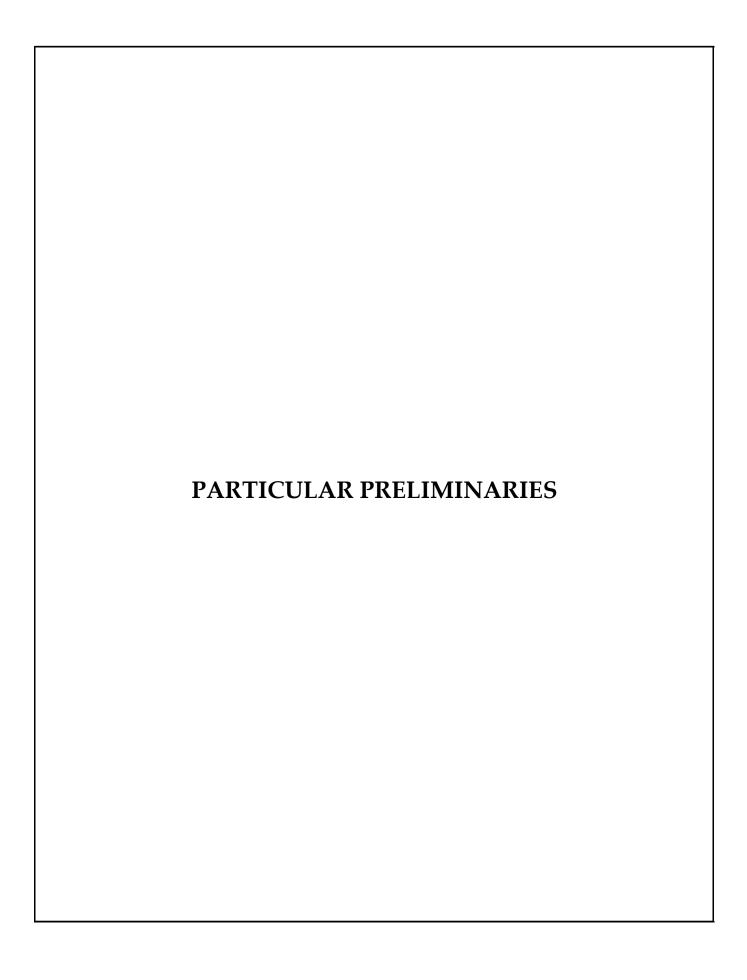
- II) Am fully aware that beneficial ownership information above shall be reported to the Public Procurement Regulatory Authority together with other details in relation to contract awards and shall be maintained in the Government Portal, published and made publicly available pursuant to Regulation 13(5) of the Companies (Beneficial Ownership Information) Regulations, 2020.(Notwithstanding this paragraph Personally Identifiable Information in line with the Data Protection Act shall not be published or made public). Note that Personally Identifiable Information (PII) is defined as any information that can be used to distinguish one person from another and can be used to deanonymize previously anonymous data. This information includes National identity card number or Passport number, Personal Identification Number, Date of birth, Residential address, email address and Telephone number.
- III) In determining who meets the threshold of who a beneficial owner is, the Tenderer must consider a natural person who in relation to the company:
  - (a) holds at least ten percent of the issued shares in the company either directly or indirectly;
  - (b) exercises at least ten percent of the voting rights in the company either directly or indirectly;
  - (c) holds a right, directly or indirectly, to appoint or remove a director of the company; or
  - (d) exercises significant influence or control, directly or indirectly, over the company.
- IV) What is stated to herein above is true to the best of my knowledge, information and belief.

Name of the Tenderer:*[insert complete name of the Tenderer]
Name of the person duly authorized to sign the Tender on behalf of the Tenderer: ** [insert complete name of person
duly authorized to sign the Tender]
Designation of the person signing the Tender:[insert complete title of the person signing the Tender]
Signature of the person named above:[insert signature of person whose name and capacity are shown
above]
Date this

Bidder Official Stamp







ITEM	DESCRIPTION	AMOUNT
	BILL NO.1	
	PARTICULAR PRELIMINARIES	
A	EMPLOYER  The Employer is the Principal Secretary, State Department for Blue Economy and Fisheries  The term "Employer" and "Government" wherever used in the contract document shall be synonymous.	
В	PROJECT MANAGER  The term "P.M" or "Project Manager" wherever used in these Bills of Quantities shall be deemed to imply the "Engineer" as defined in Condition 1 of the Conditions of Contract or such person or persons as may be duly authorised to represent him on behalf of the Government.	
C	ARCHITECT The term "Architect" shall be deemed to mean "the P.M" as defined above whose address, unless otherwise notified, is the Ministry of Lands, Public Works, Housing & Urban Development: State Department for Public Works, P.O.Box 30743-00100, NAIROBI	
D	QUANTITY SURVEYOR  The term "Quantity Surveyor" shall be deemed to mean "the P.M" as defined above whose address, unless otherwise notified, is the Ministry of Lands, Public Works, Housing & Urban Development: State Department for Public Works, P.O.Box 30743-00100, NAIROBI	
E	STRUCTURAL ENGINEER  The term "Structural Engineer" shall be deemed to mean "the P.M" as defined above whose address, unless otherwise notified, is the Ministry of Lands, Public Works, Housing & Urban Development: State Department for Public Works, P.O.Box 30743-00100, NAIROBI	
F	CIVIL ENGINEER  The term "Civil Engineer" shall be deemed to mean "the P.M" as defined above whose address, unless otherwise notified, is the Ministry of Lands, Public Works, Housing & Urban Development: State Department for Public Works, P.O.Box 30743-00100, NAIROBI	
G	ELECTRICAL ENGINEER  The term "Electrical Engineer" shall be deemed to mean "the P.M" as defined above whose address, unless otherwise notified, is the Ministry of Lands, Public Works, Housing & Urban Development: State Department for Public Works, P.O.Box 30743-00100, NAIROBI	
	Carried to collection	

ITEM	DESCRIPTION	AMOUNT
	MECHANICAL ENGINEER	
A	The term "Mechanical Engineer" shall be deemed to mean "the P.M" as defined above whose address, unless otherwise notified, is the Ministry of Transport, Infrastructure, Housing and Urban Development & Public Works: State Department for Public Works, P.O.Box 30743-00100, NAIROBI	
	INTERIOR DESIGNER	
В	The term "Interior Designer" shall be deemed to mean "the P.M" as defined above whose address, unless otherwise notified, is the Ministry of Transport, Infrastructure, Housing and Urban Development & Public Works: State Department for Public Works, P.O.Box 30743-00100, NAIROBI	
	DESCRIPTION OF THE WORKS	
C	The Works consist of: completion of proposed fish banda including associated electomechanical works, Civil works and landscaping.	
	FLOOR AREAS	
D	Fish Banda = 365m2	
	Note: The above areas are given as a guide an no warranty is given for their accuracy.  Carried to collection	

ITEM	DESCRIPTION	AMOUNT
	LOCATION OF SITE  The site of the superconduction is be ested within Malindi Fishering Stationard and a second size of the superconduction of the site of the superconduction of the second size of the superconduction of the superc	
A	The site of the proposed works is located within Malindi Fisheries Station along	
	Silversand road, Kilifi County.  The Contractor shall be deemed to have visited the site and satisfied	
	himself as to:-	
	a) The nature, position, topography and access of the site	
	<b>b</b> ) The amount of the rubbish or debris to be cleared away before commencement	
	c) The nature, current usage, proximity and size of adjoining property and buildings	
	d) The availability of land for the erection and positioning of all temporary structures,	
	plant and materials necessary for the execution of the works.	
	The Contractor shall obtain approval from the relevant Local Authority in adherence to	
	site access and erection of temporary structures and must ensure all matters relating to	
	the requirements of these authorities.	
	No claim will be allowed for travelling or other expenses which may be incurred by	
	the Contractor in visiting the site or preparing the tender for the works.	
	The Contractor is advised that the site is within a compound in use and all measures should be taken to avoid nuisance to the existing users.	
	All occupation health and safety requirements must be met as required by law.	
	This includes prevention/ minimizing noise, dust, fumes, providing access to public	
	facilities as required (lifts, washrooms, staircases).	
	Notices should be given prior to disruption of services.	
	Where necessary the Contractor will provide temporary facilities for use as instructed	
	by the Project Manager.	
	MEASUREMENTS	
В	The works are measured in accordance with the Standard Method of	
	Measurement of Building Works 2008 Edition, published by the Architectural	
	Association of Kenya	
	In the event of any discrepancies arising between the Bills of Quantities and the actual	
	works, the site measurements shall generally take precedence. However, such	
	discrepancies between any contract documents shall immediately be referred to the	
	PROJECT MANAGER	
	SIGNING OF THE TENDER DOCUMENTS	
C	The bidder shall append his / her signature and / or company's rubber stamp on each	
	and every page of tender document.	
	Carried to collection	

ITEM	DESCRIPTION	AMOUNT
A	DEMOLITIONS AND ALTERATIONS  The Contractor is to allow for all temporary protection required during the works including ordinary and special dust screens, hoardings, barriers, warning signs, etc as directed by the Project Manager and as necessary for the adequate propping and protection of existing property, finishes, workmen employed on the site, employer's agents and the public. Any damage or loss incurred due to the insufficiency of such protection must be made good by the Contractor. All protective devices are to be removed on completion of the works and any necessary making good consequent upon this is to be excecuted to the satisfaction of the Project Manager. The works shall be propped, strutted and supported as necessary before any alteration or demolition work commences. Prices shall include for all cleaning and preparatory work to structure and finishes and for making good to all finishes on completion whether or not specifically described  Unless described as set aside for re-use all arising debris and surplus materials shall be carefully removed from building and carterd away from site.  The Contractor shall be entirely responsible for any breakage or damage which may occur to materials required for re-use during their removal unless it is certified by the Project Manager that such damage or breakage was inevitable as a result of the condition of the item concerned.	
B C	MATERIALS FROM DEMOLITIONS  Any materials arising from demolitions and not re-used shall become the property of the Ministry of Public Works. The Contractor shall allow in his rates the cost of transporting the demolished materials to where directed by the Project Manager.,  CLEARING AWAY  The Contractor shall remove all temporary works, rubbish, debris and surplus materials from the site as they accumulate and upon completion of the works, remove	
	and clear away all plant, equipment, rubbish, unused materials and stains and leave in a clean The whole of the works shall be delivered up clean, complete and in perfect condition in every respect to the satisfaction of the Project Manager.  CLAIMS / COMPENSATION EVENTS	
D	It shall be a condition of this contract that upon it becoming reasonably apparent to the Contractor that he has incurred losses and / or expenses due to any of the contract conditions, or by any other reason whatsoever, he shall present such a claim or intent to claim notice to the PROJECT MANAGER within the contract period. No claim shall be entertained upon the expiry of the said contract period.	
	Carried to collection	

ITEM	DESCRIPTION	AMOUNT
A	URGENCY OF THE WORKS  The Contractor is notified that these "works are urgent" and should be completed within the period stated in these Particular Preliminaries.  The Contractor shall allow in his rates for any costs he/she deems that he/she may incur by having to complete these works within the stipulated contract period.	
В	PAYMENTS  Payments shall be in accordance with the Conditions of Contract Agreement. In order to facilitate this, a list of the general component elements for the works is given at the summary page of these specifications and the tenderer is requested to break down his tender sum commensurate to the said elements.	
C	PREVENTION OF ACCIDENT, DAMAGE OR LOSS  The Contractor is notified that these works are to be carried out on a restricted site where the client is going on with other nomal activities. The Contractor is thus instructed to take reasonable care in the execution of the works as to prevent accident	
D	WORKING CONDITIONS The Contractor shall allow in his rates for any interferance that he may encounter in the course of the works for the Client may in some cases ask the Contractor not to proceed with the works until some activities within the site are completed.	
E	SIGNBOARD Allow for providing, erecting, maintaining throughout the course of the Contract and afterwards clearing away a signboard as designed, specified and approved by the Project Manager.	
F	<b>LABOUR CAMPS</b> The Contractor shall not be allowed to house labour on site. Allow for transporting workers to and from the site during the tenure of the contract.	
G	PRICING RATES  The tenderer shall include for all costs in executing the whole of the works, including transport, replacing damaged items, fixing, all to comply with the said Conditions of Contract.	
	Carried to collection	

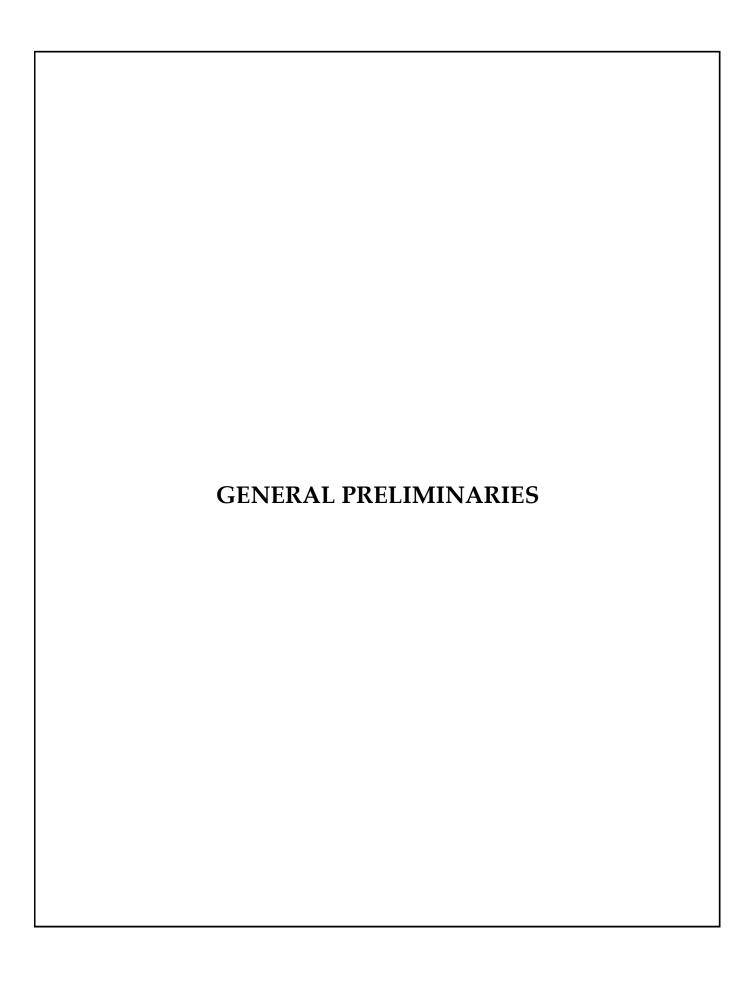
ITEM	DESCRIPTION	AMOUNT
A	SECURITY  The Contractor shall allow for providing adequate security for the works and the workers in the course of execution of this contract. No claim will be entertained from the Contractor for not maintaining adequate security for both the works and workers.	
В	PAYMENT FOR MATERIALS ON SITE  All materials for incorporation in the works must be stored on site before payment is effected, unless specifically exempted by the Project Manager. This is to include materials of the Contractor, nominated sub-Contractors and nominated suppliers.	
C	<b>EXISTING SERVICES</b> Prior to the commencement of any work, the Contractor is to ascertain from the relevant authority the exact position, depth and level of all existing services in the area and he/she shall make whatever provisions may be required by the authorities concerned	
D	BID SECURITY The Bidder shall furnish, as part of his bid, a security in accordance with clause 19.1 of Instruction to Tenderers (Section I of the Tender Document) Guarantees issued as surety for the bid shall be valid for a period of 126 days from the date of Tender Opening.	
E	PERFORMANCE SECURITY A bond of 5% of the contract sum will be required in accordance with clause 48.0 of Instruction to Tenderers (Section I of the Tender Document) and Clause 4.2 of the General Conditions of Contract (Section VIII of the Tender Document).  Note that no payments on account of works executed will be made to the Contractor until he has submitted the Performance Bond to the Project Manager, duly stamped signed and sealed by an approved bank or insurance company	
	Carried to collection	

A	DESCRIPTION  INSURANCE	
	The Contractor shall insure as required in Condition No. 18 of the Conditions of Contract. No payment on account of the work executed will be made to the Contractor until he has satisfied the PROJECT MANAGER either by production of an Insurance Policy or Insurance Certificate that the provision of the foregoing Insurance Clauses have been complied with in all respects. Thereafter the PROJECT MANAGER shall from time to time ascertain that premiums are duly paid up by the Contractor who shall, if called upon to do so, produce the receipted premium renewals for the PROJECT MANAGER's inspection.	
В	<b>TENDER DOCUMENTS</b> Tender documents are as listed in Clause 11 of <b>Section I-Instruction to Tenderers</b> of the Tender Document.	
C	VALUE ADDED TAX  The Contractor's attention is drawn to V.A.T PUBLIC NOTICE NO. 6 of 5th August, 1993 regarding the Finance Bill 1993 which expanded the V.A.T base to cover construction services amongst other items. The Contractor shall familiarise himself with the said notice and allow in all his Bills of Quantities rates for the net tax. (i.e less input tax where applicable) as required by law.  The tenderer is advised that in accordance with Government Public Notice No.35 &36 dated 11th September 2003, operational from 1st October 2003, V.A.T will be deducted against the contract sum at the prevailing rate by the Employer and remitted directly to the Commissioner of V.A.T through all interim certificates. It should however be noted that this is not additional tax but a new mode of payement for V.A.T, any excess payment will be refundable once the Contractor has submitted monthly returns to the Commissioner of V.A.T who will do the refunds when satisfied that the V.A.T regulations have been complied with.  Carried to collection	

ITEM	DESCRIPTION	AMOUNT
	PROJECT MANAGEMENT EXPENSES  Disclaimer: The following items are to be expended at the discretion of the Project  Manager.	
A	Allow a provisional sum of Kenya Shillings One Million (Kshs 1,000,000.00) for project management team expenses.	1,000,000.00
В	Allow for profits and attendance for the Item above ( %)	
С	Allow a provisional sum of Kenya Shillings Two Hundred Thousand (Kshs 200,000.00) for Stationery.	200,000.00
D	Allow for profits and attendance for the Item above ( %)	
	Transport	
	Local running The contractor shall provide for site trips only a vehicle that comfortably seat Nine (9 No.) Persons including maintaining licenses and insurances, competent driver; all to the satisfaction of the Project Manager The vehicle shall be provided specifically for and during site visits by the State Department for Public Works Technical team. The vehicle shall be in perfect conditions for the entire duration of the trip. i.e From Malindi/Mombasa airport to the proposed site, Kilifi County and back including local running. The driver shall be at the sole discretion of the Project Manager for the entire duration of the trip, untill released by him/ her. Reimbursements to the contractor for providing the transport services as described will be based per trip to the site and back during the currency of the contract at a rate as here below (Contractor to insert rate - Item E) inserted.	
	Allow for providing a vehicle as above described above (	
	Carried to collection	

ITEM	DESCRIPTION	AMOUNT
A	FORM OF CONTRACT The Form of Contract shall be as stipulated in the Republic of Kenya's Standard Tender Document for Procurement of Building Works (2021 edition) included herein under Section VIII of the Tender Documents	
В	CONDITIONS OF CONTRACT  These are numbered from 1 to 20 as set out under Section VIII of this Tender Document  If the Contractor considers that compliance with any of the Conditions of Contract involves any expenses, he shall distribute the cost among the rates for the various items in the Bills of Quantities. No claim shall be allowed arising from the Contractor's compliance with any of the Conditions of Contract.	
	PARTICULARS OF INSERTIONS TO BE MADE IN APPENDIX TO CONTRACT AGREEMENT	
C	The following are the insertions to be made in the appendix to the Contract Agreement: -	
	Period of Final Measurement 13 week From Practical completion	
	<b>Defects Liability Period</b> 26 weeks from Practical completion	
	Date for Possession To be agreed with the Project Manager	
	<b>Date for Completion</b> 20 weeks	
	<b>Delay Damages</b> 0.025% of the contract price per day	
	Period of Interim Certificates Monthly	
	Period of Honouring Certificates 60 days	
	Percentage of Certified Value Retained 10 %	
	Limit of Retention Fund 10 %	
	Carried to collection	

ITEM	DESCRIPTION	AMOUNT
	COLLECTION	
	Brought forward from page PP/1	
	Brought forward from page PP/2	
	Brought forward from page PP/3	
	Brought forward from page PP/4	
	Brought forward from page PP/5	
	Brought forward from page PP/6	
	Brought forward from page PP/7	
	Brought forward from page PP/8	
	Brought forward from page PP/9	
	TOTAL FOR PARTICULAR PRELIMINARIES CARRIED TO	
	PRELIMINARIES MAIN SUMMARY	



ITEM		DESCRIPTION	AMOUNT
	BILL NO.2		
	GENERAL	PRELIMINARIES	
	PRICING (	OF ITEMS OF PRELIMINARIES AND PREAMBLES	
A	Bills of Qua The Contrac various item	be inserted against items of Preliminaries in the Contractor's priced ntities and Specification.  ctor shall be deemed to have included in his prices or rates for the as in the Bills of Quantities or Specification for all costs involved in with all the requirements for the proper execution of the whole of the Contract.	
В	_	ATIONS these Bills, units of measurement and terms are abbreviated and shall ed as follows:-	
	C.M.	Shall mean cubic metre	
	S.M.	Shall mean square metre	
	L.M.	Shall mean linear metre	
	MM	Shall mean Millimetre	
	Kg.	Shall mean Kilogramme	
	No.	Shall mean Number	
	Prs.	Shall mean Pairs	
	Ditto Shall r	Shall mean the British Standard Specification Published by tandards Institution, 2 Park Street, London W.I., England. mean the whole of the preceding description except as qualified in the n which it occurs.	
	m.s.	Shall mean measured separately.	
	a.b.d	Shall mean as before described.	
	Carried to o	collection	

ITEM	DESCRIPTION	AMOUNT
	SUFFICIENCY OF TENDER	
A	The contractor shall be deemed to have satisfied himself before tendering as to the correctness and sufficiency of his tender for the works and of the rates and prices stated in the priced Bills of Quantities. Rates and prices quoted shall cover all his obligations under the contract and all matters and things necessary for the proper completion and maintenance of the works	
	RECORDS	
В	The Contractor shall ensure proper records are kept and maintained for: Daily Reports on Personnel and Machinery; tracked programme; site photographs in digital camera; weather charts/reports; site instruction book and query book. a digital camera shall be provided for taking progress photos	
	PLANT, TOOLS AND VEHICLES	
C	Allow for providing all scaffolding, plant, tools and vehicles required for the works except in so far as may be stated otherwise herein and except for such items specifically and only required for the use of nominated Sub-Contractors as described herein. No timber used for scaffolding, formwork or temporary works of any kind shall be used afterwards in the permanent work.	
	TRANSPORT.	
D	Allow for transport of workmen, materials, etc., to and from the site at such hours and by such routes as may be permitted by the competent authorities.	
	Carried to collection	

ITEM	DESCRIPTION	AMOUNT
	MATERIALS AND WORKMANSHIP.	
A	All work is to be carried out in accordance with the Ministry of Works General Specifications for Building Works, 1976 Edition together with any amendments thereto.  All materials and workmanship used in the execution of the work shall be of the best quality and description unless otherwise stated. The Contractor shall order all materials to be obtained from overseas immediately after the Contract is signed and shall also order materials to be obtained from local sources as early as	
	necessary to ensure that they are onsite when required for use in the works. The Bills of Quantities shall not be used for the purpose of ordering materials.  SIGN FOR MATERIALS SUPPLIED.	
В	The Contractor will be required to sign a receipt for all articles and materials supplied by the CLIENT at the time of taking deliver thereof, as having received them in good order and condition, and will thereafter be responsible for any loss or damage and for replacements of any such loss or damage with articles and/or materials which will be supplied by the CLIENT at the current market prices including Customs Duty and V.A.T., all at the Contractor's own cost and expense, to the satisfaction of the PROJECT MANAGER	
	STORAGE OF MATERIALS	
C	The Contractor shall provide at his own risk and cost where directed on the site weather proof lock-up sheds and make good damaged or disturbed surfaces upon completion to the satisfaction of the PROJECT MANAGER. Nominated Sub-Contractors are to be made liable for the cost of any storage accommodation provided especially for their use.	
	Carried to collection	

ITEM	DESCRIPTION	AMOUNT
	SAMPLES	
A	The Contractor shall furnish at his own cost any samples of materials or workmanship including concrete test cubes required for the works that may be called for by the PROJECT MANAGER for his approval until such samples are approved by the PROJECT MANAGER and the PROJECT MANAGER may reject any materials or workmanship not in his opinion to be up to approved samples. The PROJECT MANAGER shall arrange for the testing of such materials as he may at his discretion deem desirable, but the testing shall be made at the expense of the Contractor and not at the expense of the PROJECT MANAGER. The Contractor shall pay for the testing in accordance with the current scale of testing charges laid down by the Ministry of Public Works. The procedure for submitting samples of materials for testing and the method of marking for identification shall be as laid down by the PROJECT MANAGER. The Contractor shall allow in his tender for such samples and tests except those in connection with nominated sub-contractors' work.	
	GOVERNMENT ACTS REGARDING WORK PEOPLE ETC.	
В	Allow for complying with all Government Acts, Orders and Regulations in connection with the employment of Labour and other matters related to the execution of the works. In particular the Contractor's attention is drawn to the provisions of the Factory Act 1950 and his tender must include for all costs arising or resulting from compliance with any Act, Order or Regulation relating to Insurances, pensions and holidays for workpeople or so the safety, health and welfare of the workpeople. The Contractor must make himself fully acquainted with current Acts and Regulations including Police Regulations regarding the movement, housing, security and control of labour, labour camps, passes for transport, etc. It is most important that the Contractor, before tendering, shall obtain from the relevant Authority the fullest information regarding all such regulations and/or restrictions which may affect the information regarding all such regulations and/or restrictions which may affect the organisation of the works, supply and control of labour, etc., and allow accordingly in his tender.  No claim in respect of want of knowledge in this connection will be entertained.	

ITEM	DESCRIPTION	AMOUNT
	PUBLIC AND PRIVATE ROADS.	111100111
A	The contractor shall maintain as required throughout the execution of the works and make good any damage to public or private roads arising from or consequent upon the execution of the works to the satisfaction of the local and other competent authority and the Project Manager.	
	EXISTING PROPERTY.	
В	The Contractor shall take every precaution to avoid damage to all existing property including roads, cables, drains and other services and he will be held responsible for and shall make good all such damage arising from the execution of this contract at his own expense to the satisfaction of the Project Manager.	
	OCUPATIONAL HEALTH AND SAFETY MEASURES	
D	The Project Manager expects the contractor to adhere to strict safety measures. In this regard the contractor should ensure that all his workers, the consultants and his sub-contractors workmen are wearing Personal Protective Equipment (PPE) before commencement of any work where applicable including overalls with the company name clearly printed on the back each with clearly marked Identification Numbers stitched or imprinted on.  The Contractor shall allow for providing all watching, lighting, barriers, signs, covering open trenches and protection of the works, including Sub-Contract works, as may be necessary for the safety of the works and for the protection of the public and his own and Sub-Contractors' employees.  He shall also ensure provision of first aid staff, access to ambulance services at all worksites and arrangement to access local hospital/dispensary with qualified medical staff.  The Project Manager expects full compliance to this regulation and no excuses will be entertained for non-compliance.	
	OCUDATIONAL HEALTH AND CAFETY DEDCONEL	
E	OCUPATIONAL HEALTH AND SAFETY PERSONEL  The contractor shall allow for Occupational Health and Safety personnel as directed and afford every reasonable facility for the performance of their duties.  Corried to collection	
	Carried to collection	

ITEM	DESCRIPTION	AMOUNT
III	ACCESS TO SITE AND TEMPORARY ROADS.	AMOUNT
A	Means of access to the Site shall be agreed with the CLIENT prior to commencement of the work and Contractor must allow for building any necessary temporary access roads for the transport of the materials, plant and workmen as may be required for the complete execution of the works including the provision of temporary culverts, crossings, bridges, or any other means of gaining access to the Site. Upon completion of the works, the Contractor shall remove such temporary access roads; temporary culverts, bridges, etc., and make good and reinstate all works and surfaces disturbed to the satisfaction of the PROJECT MANAGER  AREA TO BE OCCUPIED BY THE CONTRACTOR	
В	The area of the site which may be occupied by the Contractor for use of storage and for the purpose of erecting workshops, etc., shall be defined on site by the PROJECT MANAGER	
	OFFICE FOR THE PROJECT MANAGER	
C	The contractor shall, if so instructed, supply, maintain, service, clean and light a fully furnished, suitable office, having an approximate floor area of not less than 50 sqm for exclusive use of the project. The office shall have a sample room, a toilet and bathroom, kitchen of suitable dimensions with clean running water and electricity connected to the approval of the Project Manager.  The Contractor shall provide, erect and maintain a lock-up type water or bucket closet for the sole use of the PROJECT MANAGER including making temporary connections to the drain where applicable to the satisfaction of Government and Medical Officer of Health and shall provide services of cleaner and pay all conservancy charges and keep both office and closet in a clean and sanitary condition from commencement to the completion of the works and dismantle and make good disturbed surfaces. The office and closet shall be completed before the Contractor is permitted to commence the works. The Contractor shall make available on the Site as and when required by the "PROJECT MANAGER" a modern and accurate level together with levelling staff, ranging rods and 50 metre metallic or linen tape.  On completion of the contract, the contents of the office specified above shall revert to the Client. The contractor shall be responsible throughout the contract period for provision of insurance cover, maintenance of the office equipment and furniture, providing all necesary staff and providing security and garbage disposal facilities	

ITEM	DESCRIPTION  LIGHTENIC AND POWER	AMOUNT
A	LIGHTING AND POWER  The contractor shall provide at his own risk and cost all temporary artificial lighting and power for use on the works including all sub-contractors and specialists requirements and including all temporary connections, wiring, fittings etc and clearing away on completion. The Contractor shall pay all fees and obtain all permits in connection therewith.	
В	WATER RESOURCES AND USEAGE  The Contractor shall provide at his own risk and cost all necessary water required for use in the works. The Contractor must make his own arrangements for	
	connection to the nearest suitable water main and for metering the water used. He must also provide temporary tanks and meters as required at his own cost and clear away when no longer required and make good on completion to the entire satisfaction of the PROJECT MANAGER. The Contractor shall pay all charges in connection herewith. No guarantee is given or implied that sufficient water will be available from mains and the Contractor must make his own arrangements for augmenting this supply at his own cost.  The contractor is to provide clean drinking water at the construction site for his workers at all times. All water shall be fresh, clean and pure, free from earthly vegetable or organic matter, acid or alkaline substance in solution or suspension.	
	SANITATION OF THE WORKS	
В	The Sanitation of the works shall be arranged and maintained by the Contractor to the satisfaction of the Government and/or Local Authorities, Labour Department and the PROJECT MANAGER  He may however be allowed use of the existing sanitation facilities but shall be responsible for the proper hygienic maintenace and any damage whatsoever. No guarantees are however given regarding the adequacy of the existing services  The Contractor will be required to pay all conservancy charges and shall ensure clean daily maintenance and disinfecting of the latrines, and not less than once per week, the whole area shall be sprayed with disinfectant and insecticides and any temporary drains shall be removed and all works and surfaces disturbed made good and then the whole area disinfected and left clean and free from pollution to the satisfaction of the Architect and local authorities.	
C	SUPERVISION AND WORKING HOURS  The works shall be executed under the direction and to the entire satisfaction in all respects of the PROJECT MANAGER who shall at all times during normal working hours have access to the works and to the yards and workshops of the Contractor and sub-Contractors or other places where work is being prepared for the contract.	
	Carried to collection	

ITEM	DESCRIPTION	AMOUNT
	PROVISIONAL SUMS.	
A	The term "Provisional Sum" wherever used in these Bills of Quantities shall have the meaning stated in Section A item A7(i) of the Standard Method of Measurement. Such sums are net and no addition shall be made to them for profit.	
	PRIME COST (OR P.C.) SUMS.	
В	The term "Prime Cost Sum" or "P.C. Sum" wherever used in these Bills of Quantities shall have the meaning stated in Section A item A7 (ii) of the Standard Method of Measurement . Persons or firms nominated by the Project Manager to execute work or to provide and fix materials or goods are described herein as Nominated Sub-Contractors.Persons or firms so nominated to supply goods or materials are described herein as Nominated Suppliers.	
	PROGRESS CHART.	
C	The Contractor shall provide within two weeks of Possession of Site and in agreement with the PROJECT MANAGER a Progress Chart for the whole of the works including the works of Nominated Sub-Contractors; one copy to be handed to the PROJECT MANAGER and a further copy to be retained on Site. Progress to be recorded and chart to be amended as necessary as the work proceeds.	
	ADJUSTMENT OF P.C. SUMS.	
D	In the final account all P.C. Sums shall be deducted and the amount properly expended upon the PROJECT MANAGER'S order in respect of each of them added to the Contract sum. The Contractor shall produce to the PROJECT MANAGER such quotations, invoices or bills, properly receipted, as may be necessary to show the actual details of the sums paid by the Contractor. Items of profit upon P.C. Sums shall be adjusted in the final account pro-rata to the amount paid. Items of "attendance" (as previously described) following P.C. Sums shall be adjusted pro-rata to the physical extent of the work executed (not pro-rata to the amount paid) and this shall apply even though the Contractor's priced Bill shows a percentage in the rate column in respect of them. Should the Contractor be permitted to tender and his tender be accepted of any work for which a P.C. Sum is included in these Bill of Quantities profit and attendance will be allowed at the same rate as it would be if the work were executed by a Nominated Sub-Contractor.	
	Carried to collection	

ITEM	DESCRIPTION	AMOUNT
	ADJUSTMENT OF PROVISIONAL SUMS.	
A	In the final account all Provisional Sums shall be deducted and the value of the work properly executed in respect of them upon the PROJECT MANAGER's order added to the Contract Sum. Such work shall be valued, but should any part of the work be executed by a Nominated Sub-Contractor or the value of such work or articles for the work to be supplied by a Nominated Supplier, the value of such work or articles shall be treated as a P.C. Sum and profit and attendance comparable to that contained in the priced Bills of Quantities for similar items added.	
	NOMINATED SUB-CONTRACTORS	
В	When any work is ordered by the PROJECT MANAGER to be executed by nominated sub-contractors, the Contractor shall enter into sub-contracts and shall thereafter be responsible for such sub-contractors in every respect. Unless otherwise described the Contractor is to provide for such Sub-Contractors any or all of the facilities described in these Preliminaries. The Contractor should price for these with the nominated Sub-contract Contractor's work concerned in the P.C. Sums under the description "add for Attendance".	
	DIRECT CONTRACTS	
C	Notwithstanding the foregoing conditions, the Government reserves the right to place a "Direct Contract" for any goods or services required in the works which are covered by a P.C. Sum in the Bills of Quantities and to pay for the same direct. In any such instances, profit relative to the P.C. Sum in the priced Bills of Quantities will be adjusted as described for P.C. Sums and allowed.	
	Carried to collection	

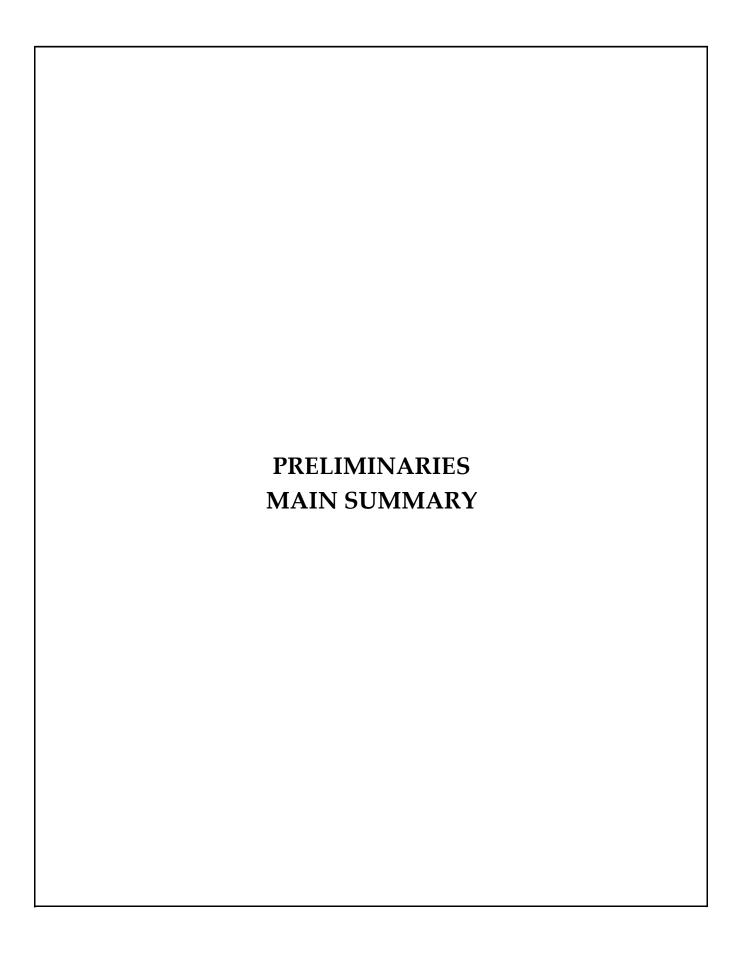
ITEM	DESCRIPTION	AMOUNT
	ATTENDANCE UPON OTHER TRADESMEN, ETC.	
A	The Contractor shall allow for the attendance of trade upon trade and shall afford any tradesmen or other persons employed for the execution of any work not included in this Contract every facility for carrying out their work and also for use of his ordinary scaffolding. The Contractor, however, shall not be required to erect any special scaffolding for them. The Contractor shall perform such cutting away for and making good after the work of such tradesmen or persons as may be ordered by the PROJECT MANAGER and the work will be measured and paid for to the extent executed at rates provided in these Bills.	
	PROVISIONAL WORK	
В	All work described as "Provisional" in these Bills of Quantities is subject to remeasurement in order to ascertain the actual quantity executed for which payment will be made. All "Provisional" and other work liable to adjustment under this Contract shall be left uncovered for a reasonable time to allow all measurements needed for such adjustment to be taken by the PROJECT MANAGER. Immediately the work is ready for measuring, the Contractor shall give notice to the PROJECT MANAGER. If the Contractor makes default in these respects he shall, if the PROJECT MANAGER so directs, uncover the work to enable all measurements to be taken and afterwards reinstate at his own expense.	
	Carried to collection	

ITEM	DESCRIPTION	AMOUNT
	ALTERATIONS TO BILLS, PRICING, ETC.	
A	Any unauthorised alteration or qualification made to the text of the Bills of Quantities may cause the Tender to be disqualified and will in any case be ignored. The Contractor shall be deemed to have made allowance in his prices generally to cover any items against which no price has been inserted in the priced Bills of Quantities. All items of measured work shall be priced in detail and the Tenders containing Lump Sums to cover trades or groups of work must be broken down to show the price of each item before they will be accepted.	
	BLASTING OPERATIONS	
В	Blasting will only be allowed with the express permission of the PROJECT MANAGER in writing. All blasting operations shall be carried out at the Contractor's sole risk and cost in accordance with any Government regulations in force for the time being, and any special regulations laid down by the PROJECT MANAGER governing the use and storage of explosives.	
	MATERIALS ARISING FROM EXCAVATIONS	
C	Materials of any kind obtained from the excavations shall be the property of the Client. Unless the PROJECT MANAGER directs otherwise such materials shall be dealt with as provided in the Contract. Such materials shall only be used in the works, in substitution of materials which the Contractor would otherwise have had to supply with the written permission of the PROJECT MANAGER. Should such permission be given, the Contractor shall make due allowance for the value of the materials so used at a price to be agreed.	
	Carried to collection	

ITEM	DESCRIPTION	AMOUNT
	PROTECTION OF THE WORKS.	
A	Provide protection of the whole of the works contained in the Bills of Quantities, including casing, casing up, covering or such other means as may be necessary to avoid damage to the satisfaction of the PROJECT MANAGER and remove such protection when no longer required and make good any damage which may nevertheless have been done at completion free of cost to the Client.	
	WORKS TO BE DELIVERED UP CLEAN	
В	Clean and flush all gutters, rainwater and waste pipes, manholes and drains, wash (except where such treatment might cause damage) and clean all floors, sanitary fittings, glass inside and outside and any other parts of the works and remove all marks, blemishes, stains and defects from joinery, fittings and decorated surfaces generally, polish door furniture and bright parts of metalwork and leave the whole of the buildings watertight, clean, perfect and fit for occupation to the approval of the PROJECT MANAGER	
	GENERAL SPECIFICATION.	
C	For the full description of materials and workmanship, method of execution of the work and notes for pricing, the Contractor is referred to the Ministry of Roads and Public Works and Housing General Specification dated 1976 or any subsequent revision thereof which is issued as a separate document, and which shall be allowed in all respects unless it conflicts with the General Preliminaries, Trade Preambles or other items in these Bills of Quantities.	
	Carried to collection	

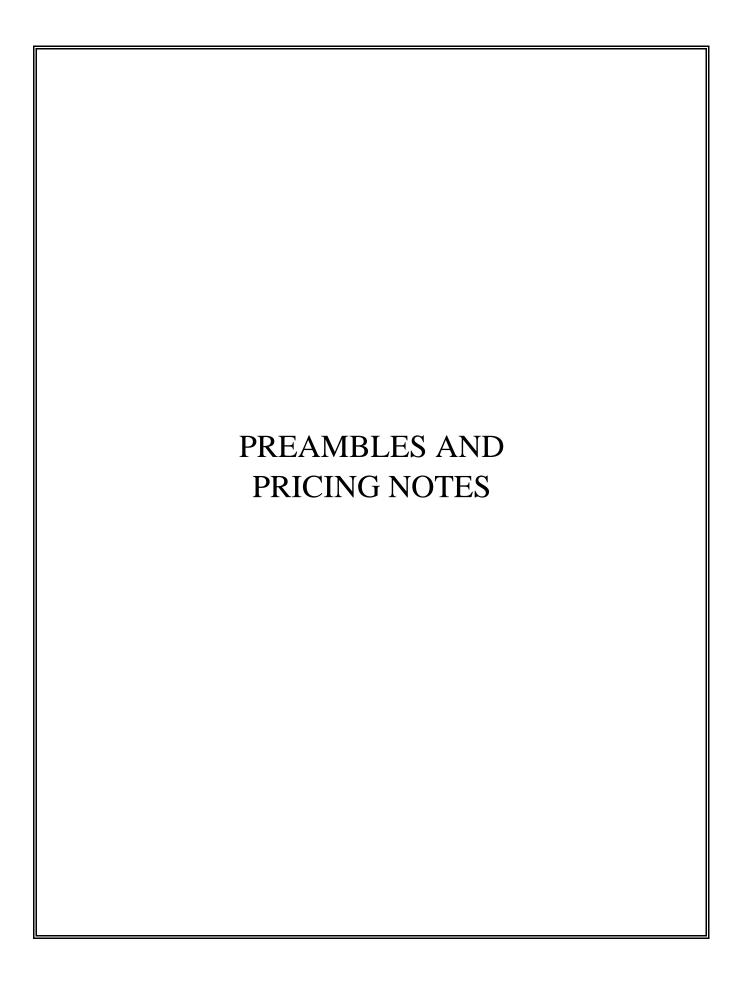
ITEM	DESCRIPTION	AMOUNT
	TRAINING LEVY	
A	The Contractor's attention is drawn to legal notice No. 237 of October, 1971, which requires payment by the Contractor of a Training Levy at the rate of 1/4 % of the Contract sum on all contracts of more than Kshs. 50,000.00 in value.	
	MATERIALS ON SITE	
В	All materials for incorporation in the works must be stored on or adjacent to the site before payment is effected unless specifically exempted by the PROJECT MANAGER. This includes the materials of the Main Contractor, Nominated Sub-Contractors and Nominated Suppliers.	
	HOARDING	
C	The Contractor shall enclose the site or part of the works under construction with a hoarding 2400 mm high consisting of iron sheets on 100 x 50 mm timber posts firmly secured at 1800 mm centres with two 75 x 50 mm timber rails for a total length of approximately five hundred meters(500 m). The Contractor is in addition required to take all precautions necessary for the safe custody of the works,materials, plant, public and Employer's property on the site.	
	CONTRACTOR'S SUPERINTENDENCE/SITE AGENT	
D	The Contractor shall constantly keep on the works a literate English speaking Agent or Representative, competent and experienced in the kind of work involved who shall give his whole experience in the kind of work involved and shall give his whole time to the superintendence of the works. Such Agent or Representative shall receive on behalf of the Contractor all directions and instructions from the Project Manager and such directions shall be deemed to have been given to the Contractor in accordance with the Conditions of Contract.	
	Carried to Collection	

ITEM	DESCRIPTION	AMOUNT
	<u>COLLECTION</u>	
	Brought Forward From Page GP/1	
	Brought Forward From Page GP/2	
	Brought Forward From Page GP/3	
	Brought Forward From Page GP/4	
	Brought Forward From Page GP/5	
	Brought Forward From Page GP/6	
	Brought Forward From Page GP/7	
	Brought Forward From Page GP/8	
	Brought Forward From Page GP/9	
	Brought Forward From Page GP/10	
	Brought Forward From Page GP/11	
	Brought Forward From Page GP/12	
	Brought Forward From Page GP/13	
	TOTAL FOR GENERAL PRELIMINARIES	
	CARRIED TO PRELIMINARIES MAIN SUMMARY	



# PRELIMINARIES MAIN SUMMARY

BILL NO	BILL TITLE	PAGE NO.	AMOUNT	FOR OFFICIAL USE ONLY
1	PARTICULAR PRELIMINARIES	PP /10		
2	GENERAL PRELIMINARIES	GP /14		
	PRELIMINARIES TOTAL CARRIED TO GRAND SUMMARY			



## PREAMBLES AND PRICING NOTES

## A. GENERALLY

All work is to be carried out in accordance with the Ministry of Works General Specifications for Building works, 1976 Edition together with any amendments thereto and all references in this section are to this document. The Contractor is instructed to provide a copy of the Specifications on site at all times.

### **B.** MANUFACTURERS' NAME

Manufacturer's names and catalogue references are given as a guide to quality and standards only. Alternative manufacture of equal quality will be accepted at the discretion of the Project Manager.

### C. EXCAVATION

Prices are to include for excavating in all materials met with except rock as specified. Prices are also to include for planking and strutting, and for destroying all white ants nests and keeping excavations free from water.

### D. <u>INSECTICIDE TREATMENT</u>

Treating surface of hardcore with approved insecticide shall include execution by Rentokil Laboratories Limited, Insecta Limited or other equal and approved who shall give a ten-year guarantee to the Employer.

### E. CONCRETE WORK

All concrete shall conform to the "Concrete Specification for Building 1974" issued by The Structural Branch of the Ministry of Works.

#### **Cover to Reinforcement**

Unless otherwise specified on the drawing cover is to be:

Foundations 50 mm

Columns 50 mm

Beams 25 mm

Slabs 15 mm

## **Test Cubes**

Allowance must be included in the tender for the preparation of concrete test cubes as required by the Engineer.

#### **Precast Concrete Works**

Prices are to include for handling reinforcement, and for bedding in cement mortar. Concrete will be class 25 unless otherwise specifies.

## **WALLING**

#### **Concrete Blocks**

All concrete walling blocks are to be as described in the Ministry of Works Standard Specification for Metric Concrete Blocks issue in September 1972. Blocks shall be Type A, grade A2 and Type B, medium density. Solid blocks shall have a density not less than 1000kg/m3.

#### Stone

Stone for walling shall be hard, dense dark gray local stone from an approved source.

Stone for walling shall comply with BS CP 111 Part 2 of minimum cursing strength of 3.5 Newton per mm2. To be free from cracks, fissures or any other defects which are likely to affect the strength and to be delivered to site thoroughly cleaned.

Wall reinforcement shall be hoop iron, one layer per 90mm thickness, placed in the bed joint or alternate courses.

Prices for walling must allow for all costs in preparing, packing and sending sample blocks

## **Samples**

Prices are to include for packing and sending sample blocks to the approved testing laboratory, Nairobi.

#### **ROOFING**

All roofing materials shall be specified in the Bills of Quantities, and laid in accordance with the manufacturer's instructions.

### **CARPENTRY**

The grading rules for cypress shall be the same as those for podocarpus and all timber used for structural work shall be select (second grade)

All structural timber must conform to the minimum requirements for moisture content and preservative treatment and timber prices must allow for preparing, packing and sending samples for testing when required.

Prices must also include for all nails and fasteners

## **JOINERY**

Cypress for all joinery shall be second grade in accordance with th latest grading rules of the Kenya Government

Where mahogany is specified, this refers to prime grade only. The Contractor may with the approval of the Project Manager, use either Msharagi or Mvuli in lieu of Mahogany but such approval will be given in case of shortages of the hardwoods specified.

# **JOINERY** continued

Plugging shall be carried out by drilling walling or concrete with masonry drill and filling with propriety plugs of the correct sizes. Cutting with hammer and chisel will not be allowed.

Prices for joinery must include for pencil rounded arrises, protection against damage, nails, screws, framing and bedding in cement mortar as required.

Sizes given for joinery items are nominal sizes and exact dimensions of doors e.t.c must be ascertained on site.

#### **IRONMONGERY**

Shall be as specified in the Bills of Quantities, or equal and approved.

Prices must include for removing and refixing during and after painting, for labeling all keys, and for fixing to hardwood, softwood, concrete or blockwork.

## METAL WORK

#### **Structural Steelwork**

All structural steelwork shall comply with the Ministry of Public Works "Structural Steelwork" Specification (1973) and shall be executed by an approved Sub-contractor.

#### Generally

All steelwork shall be cleaned free from rust and primed one coat or red lead primer before being delivered to the site.

#### **Prices for Metal Windows**

To include for assembling parts, bedding and pointing in mastic, building in fixing lugs, and plugging as necessary.

#### PLASTERWORK AND OTHER FINISHES

## Generally

All plasterwork and paying to be as described in the Specification and in the Bills of Quantities.

## **Pavings**

Prices are to include for brushing concrete clean, wetting and coating with cement and sand grout (1:1).

## **Ceramic Tiles**

All ceramic tiles shall be as specified in the Bills of Quantities or other equal and approved and the contractor shall provide for varied colour, shades and design as specified.

# **GLAZING**

## **Polished Plate Glass**

Shall be general glazing quality.

## **Prime Rebates**

Prices are to include for priming rebates before placing putty.

#### **Broken or Scratched Glass**

The contractor will be responsible at his own cost, for replacing any broken or scratched glass and handing over in perfect condition.

## **PAINTING**

# Generally

Note that the General Contractor is to provide scaffolding for all trades including painting.

# **Paint Category**

Shall be category "A" of M.O.W. approved list and applied in accordance with the manufacturer's instructions and to the required coats.

#### **Prices**

Prices are to include for all preparatory work, priming coats and for protecting other works and for cleaning up on completion. Prices for painting on galvanized metal are to include for mordant solution as necessary.

# PLUMBING AND ENGINEERING INSTALLATION

## Generally

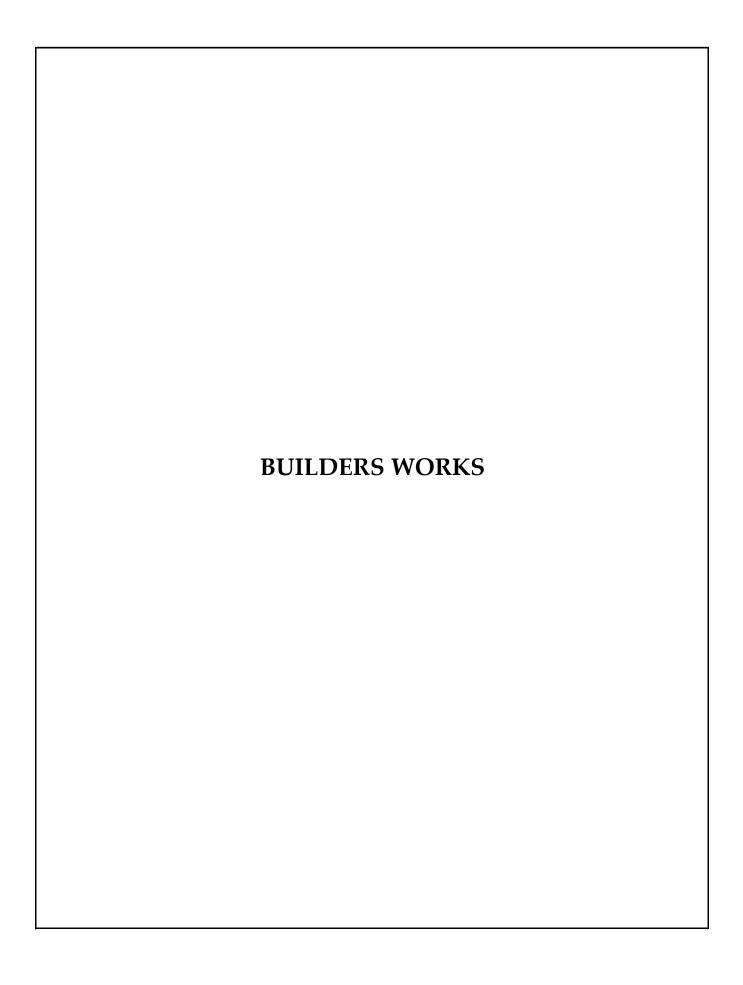
All work shall be executed by an approved specialist.

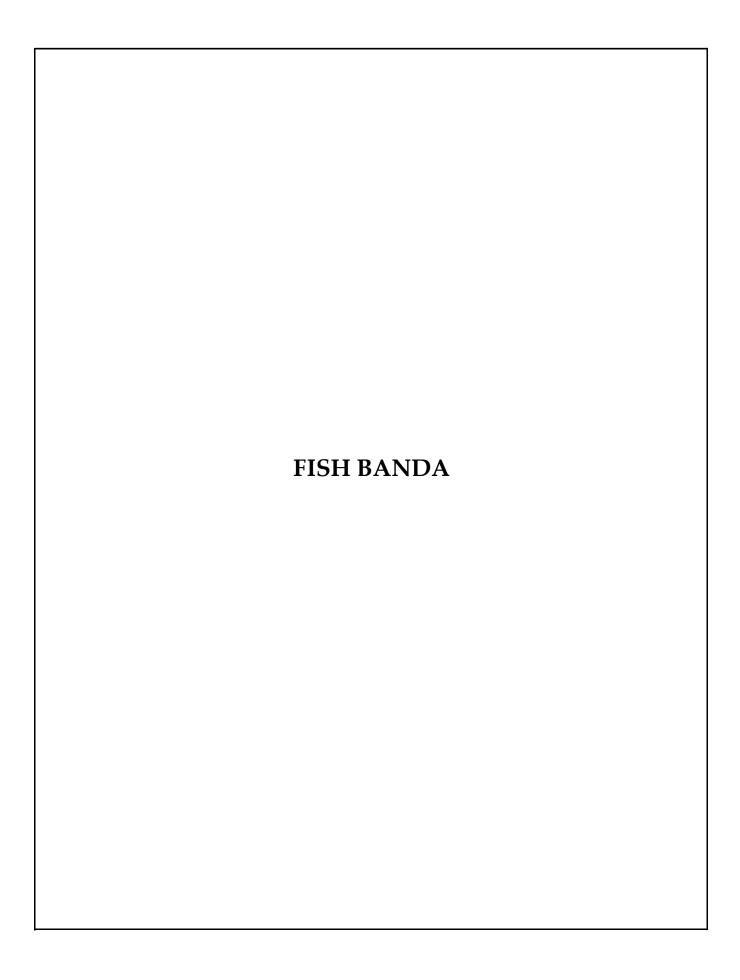
## **Drainage**

All storm water drainage and foul sewerage pipework bedded on granular bed type "E" shall be rubber or flexible jointed.

## **Manhole Covers**

Manhole covers shall be fabricated from 8mm mild steel plate. Prices are to include for standard lifting keyholes.





ITEM	DESCRIPTION	QTY	UNIT	RATE	AMOUNT
	BUILDERS WORK				
	SECTION 1				
	FISH BANDA				
	EL EMIENTE 1				
	ELEMENT 1 WALKWAY & RAMP				
	Excavation and earthwork				
A	Excavate to reduce levels in compacted murrum; commencing from original ground level; not exceeding 1.50m deep	51	СМ		
В	Grade and compact bottoms of excavationss to 98 % MDD : to receive filling	102	SM		
	<u>Disposal</u>				
С	Load, wheel and cart away from site surplus excavated material and deposit in approved dumping area	51	СМ		
	Disposal of water				
D	Allow for keeping excavations free from all water by pumping or otherwise	1	Item		
	Planking and strutting				
Е	Allow for plunking and strutting sides of excavation trenches	1	Item		
	<u>Fillings</u>				
F	200mm thick NATURAL GRAVEL 'murram'; levelled and compacted	51	СМ		
G	50mm Thick quarry dust blinding on surfaces of hardcore	102	SM		
	Chemical anti-termite treatment applied as per the manufacturer's printed instructions to:				
Н	Surface of filling	102	SM		
	Precast concrete class 20/20 paving slabs, laid to falls on blinded hardcore surface and jointed in cement and sand (1:3)				
	mortar				
J	600 x 600 x 50 mm paving slabs	102	SM		
	Carried to collection				

ITEM	DESCRIPTION	QTY	UNIT	RATE	AMOUNT
A	Vibrated reinforced concrete class 25 mm in: 150mm Thick ramp	24	SM		
	Fabric; reference A142 mesh; 200 x 200 mm; weighing 2.22 kg per square metre; B.S. 4483; including 400 mm laps, bends, tying wire and spacer blocks; to:				
В	Ramp	24	SM		
	Sawn formwork to:-				
С	Edges of slab over 75mm but not exceeding 150mm thick	20	LM		
	Polythene sheeting; 1000 gauge; 150 mm laps; laid on:				
D	Ramp	24	SM		
	Carried to collection				
1	CHILICA IO CONCONON				

ITEM	DESCRIPTION	QTY	UNIT	RATE	AMOUNT
	WALKWAY & RAMP				
	COLLECTION				
	Carried from page FB/1				
	Carried from page FB/2				
	Total Element 1 - Substructures				
	Carried to Summary				

ITEM	DESCRIPTION	QTY	UNIT	RATE	AMOUNT
	ELEMENT 2				
	ROOF CONSTRUCTION				
	The following in trusses				
A	Allow for trimming off ends of timber roof rafters to the approval of the Project Manager	1	Item		
	28 Gauge IT5 prepainted GI/Aluzinc metal roofing sheets of approved colour or other equal and approved, laid with 75mm laps, all in strict accordance with the manufacturer's fixing instructions:-				
В	Roofing	17	SM		
	Eaves finishes				
С	25mm Thick tounged and grooved eaves boarding in prime grade Wrot Cypress in 100mm wide strips on and including 50x50mm sawn cypress brandering at 600mm centres both directions; varnished to approval	54	SM		
	<u>Fascia</u>				
D	225 x 25 mm thick wrot cypress fascia /barge boards fixed to end of rafters (m/s)	89	LM		
	Total Element 2 - Roof Carried to Summary				

ITEM	DESCRIPTION	QTY	UNIT	RATE	AMOUNT
	ELEMENT 3				
	WALLING				
	<u>Demolitions</u>				
A	Carefully take down 200mm thick masonry wall to create door opening (Approx 3 SM)	1	Item		
	Approved local machine cut natural stone walling; bedded and jointed in cement and sand (1:4) mortar, reinforced with 25 x 20gauge hoop iron at every alternate course as described				
В	200mm Thick walls	18	SM		
	Precast concrete louvered blocks jointed and bedded in cement sand (1:4); including copper wire tray fixed on to the wall block; to approved pattern and colour				
С	200mm Thick walls	4	SM		
	Total Element 3 - Walling				
	Carried to Summary				

ITEM	DESCRIPTION	QTY	UNIT	RATE	AMOUNT
	ELEMENT 4				
	WINDOWS				
	Note: All windows as per Architect's window schedule				
	Supply, assemble and fix the following purpose made powder				
	coated aluminium windows in 4mm thick (minimum)				
	approved sections complete with all necessary handles, levers				
	or finger pulls and pins, catches and stays, complete with all				
	necessary handles and approved small locking device where				
	applicable fixed at pre-determined positions, including snap				
	on glazing beads, building in lugs to jambs, plugging and				
	screwing to head and cill and bedding frames in waterproof				
	cement mortar and pointing in approved acrylic mastic and				
	oiling, easing and adjusting. All windows have permanent ventilators with 40mm mosquito gauze panel cover.				
	ventuators with 40mm mosquito gauze paner cover.				
Α	Window size 1500 x 1500mm high	18	NO		
71	Window size 1500 x 1500mm mgn	10	110		
В	Window size 900 x 900mm high	5	NO		
	Ü				
	Glazing				
C	5 mm Thick clear sheet glass and glazing with linseed oil based				
	putty to metal as described in panes over 0.10 not exceeding				
	0.50 square metres	41	SM		
D	Ditto but obscure glass	4	SM		
	Mosquito gauze				
Е	Mosquito gauze reinforced with chicken wire fixed on 50x50mm				
E	varnished softwood frame concrete louvre vents internally	40	SM		
	variosited softwood frame concrete fourte vents internally	10	DIVI		
	Window cill				
F	20mm Thick x 200mm wide throated window cill in granite,				
	fixed with approved adhesive including hoisting into position				
	and bedding and pointing in cement mortar (1:4)	32	LM		
	Burglar proofing				
G	16mm diameter mild steel horizontal bars complete with PVC	477	, , , ,		
	sheething, cut and fitted into aluminium frame at 100mm centres	477	LM		
	Total Element 4 - Windows				
	Carried to Summary of Elements				

ITEM	DESCRIPTION	QTY	UNIT	RATE	AMOUNT
	ELEMENT 5				
	DOORS				
	Note: All doors as per Architect's door schedule				
	MILD STEEL DOORS				
	Mild steel doors; 100 x 50 x 3mm thick frame plugged to				
	concrete or blockwork with 100mm long fishtailed 25 x 25 x				
	2mm thick angle section, 50 x 50 x 3mm thick hollow section				
	stiles, top, bottom and middle rails at 600mm centres vertical				
	and 1016mm centers horizontal, angles cut, mitred and welded;				
	grilled upper panel infilled with 50 x 50 x 4mm thick mild steel				
	square hollow sections; lower panel infilled with 16 gauge mild				
	steel plate complete with 'multi - lock ' 4 way lock model 285,				
	high security multi lock cylinder protector with stainless steel				
	door handles as 'Union' or equal and approved, one coat				
	manufacturer's zinc phosphate primer and spray painted with				
	two finishing coats of approved gloss paint; all welding ground to smooth finish, all to the satisfaction of the Project Manager				
	to smooth finish, an to the satisfaction of the Project Manager				
A	Door overall size 1500 x 2400 high	2	NO		
	TIMBER DOORS				
	50mm Thick mahogany pannelled door, comprising 150 x				
	50mm top rail, 150 x 50mm stiles, 150 x 50mm middle rails,				
	200 x 50mm bottom rail infilled with 50mm thick solid moulded				
	timber panels in 6 No. per leave with moulded beading around				
	panels; edges bevelled and grooved into frames; all framed,				
	<u>clamped and grooved together.</u>				
D	Door overall size 1100 v 2400 high	7	NO		
В	Door overall size 1100 x 2400 high	/	NO		
	45mm Thick solid core flush doors: faced both sides with				
	mahogany veneered plywood and lipped on all edges with				
	approved hardwood				
		_			
С	Door overall size 1000 x 2100mm high	5	NO		
D	Door overall size 1500 x 1200mm high	5	NO		
	·				
	The following in wrot hardwood				
Е	200 x 50mm door frame	130	LM		
F	Ditto to transome	18	LM		
G	40 x 25 mm weathered architrave	130	LM		
Н	25 mm rounded quadrant	130	LM		
	Carried to collection				

ITEM	DESCRIPTION	QTY	UNIT	RATE	AMOUNT
	Prepare and apply one coat of 2 pack PU sanding sealer				
	followed by two coats of 2 pack clear polyurethane varnish to :-				
A	Surfaces of timber doors	99	SM		
В	Ditto to surfaces exceeding 100mm - 200mm girth	148	LM		
С	Ditto; not exceeding 100mm girth.	261	LM		
	Prepare and apply one coat of aluminium wood primer to:-				
D	Back of wood before fixing; exceeding 100mm but not exceeding 200mm girth	148	LM		
Е	Ditto; not exceeding 100mm	261	LM		
	4mm thick clear sheet glass and glazing to and including timber beads in panes in;-				
F	Exceeding 0.1 Sm but not exceeding 0.5 Sm to fanlights	11	SM		
	Ironmongery complete with all matching screws and keys				
	3-lever mortice lockset complete with arched stainless steel door				
G	handles on round rose and stainless steel escutcheons on both sides	17	NO		
Н	100mm aluminium butt hinges	45	PRS		
J	38mm rubber door stop fixed with rawl bolt	39	NO		
K	2mm Thick x 800mm long x 250mm high Kickplate in stainless steel	11	NO		
L	Stainless steel rubber tipped hat and coat hook	11	NO		
M	Overhead door closer; heavy duty hold open power 2/3	7	NO		
	Door Signage				
	Supply and fix the following purpose-made signage works; fixed to finished surfaces using the approved adhesive and matching screws as applicable				
N	400 x 100 x 25mm Thick Engraved Wooden door signs to general area doors	19	NO		
	Carried to collection				

ITEM	DESCRIPTION	QTY	UNIT	RATE	AMOUNT
	<u>DOORS</u>				
	COLLECTION				
	Carried from page FB/7				
	Carried from page FB/8				
	Total Element 5 - Doors				
	Carried to Summary of Elements				

ITEM	DESCRIPTION	QTY	UNIT	RATE	AMOUNT
	ELEMENT 6				
	<u>FINISHES</u>				
	Floor finishes				
	Cement sand (1:3) Thick screed bed to:				
A	32mm Thick to floors; to receive terrazzo finish (m.s)	368	SM		
	38 mm Thick polished terrazzo (to match existing terrazzo); laid on concrete surface with and including 40x3mm plastic dividing				
	strips cut to lengths and set vertically in terrazzo to form panels) to:				
В	Floors	368	SM		
С	100mm Skirting	216	LM		
	Mild steel grating				
D	300mm wide purpose made mild steel grating comprising 50x50x4mm angle framing and 6mm dia. anchor; 4 mm thick chequered plate weld on 50x50x4mm angle painted in three costs class sil point to approval.		IM		
	coats gloss oil paint to approval	20	LM		
	Wall finishes				
	Painting and decorating				
	Cement and sand (1:3) render with approved waterproofing additive; wood floated to:				
Е	12mm Thick to Masonry and concrete surfaces; Externally	50	SM		
	Carefully prepare the plastered surface by removing dirt, efflorescence, and loose material with stiff brushes. Scrape off mortar splashes and rake out defective pointing and make good with sand/cement:				
F	Rendered surfaces; Externally	504	SM		
	Prepare and apply 1 coat Alkali Resistant Primer followed by 2 coats of Silicone Exterior Emulsion with water repellency.  breathable & beading to:				
G	Rendered surfaces; Externally	504	SM		
	Carried to collection				
	Carrieu to concentin				

 $\mathsf{FISH}\:\mathsf{BANDA} \\ \mathsf{FB}\:\mathsf{/}\:10$ 

ITEM	DESCRIPTION	QTY	UNIT	RATE	AMOUNT
	9mm thick first coat cement and sand (1:4) plaster; 3mm thick				
	second coat of cement and lime putty (1:5); with waterproofing				
	additive; steel trowel finish; to				
A	Masonry and concrete surfaces; internally	50	SM		
	Carefully prepare the plastered surface by sanding and skimming with Acrylic/cement based putty to achieve the smooth surface to:				
В	Plastered surfaces	1341	SM		
	Prepare and apply one universal under coat and two finishing coats of approved 1st quality silk vinyl emulsion paint of approved shade to:				
С	Plastered surfaces	1341	SM		
	Wall tiling				
	Cement and sand (1:3) backing; wood floated to:				
D	Masonry and concrete surfaces; internally	212	SM		
	6 mm Thick ceramic wall tiles: bedded and jointed in cement and sand (1:4) mortar, including pointing with matching coloured grout; aluminium edge trims and silicon joints and all other materials and laying to completion incorporating all spacers and expansion joints to:				
Е	Backed masonry and concrete surfaces; internally	212	SM		
	Ceiling finishes				
	Supply and fix 9 mm Thick waterproof Gypsum board fixed to existing suspended framing and branderings, panels suspension hangers, flush jointing and trap doors.; butt jointed with scrim joint filler and taped finish; allowing for stepped ceiling areas where necessary; including skimming with gypsum plaster including forming and curved cuttings and cutting for recessed light fittings; all to Architect's detailed drawings; all this: to:				
F	Ceiling	368	SM		
G	100x25mm decorative gyprock cornice with two labours	258	LM		
	Suspended framing				
Н	25Gauge 75mm Galvanized Steel studs to suspended framing with and including all necessary accessories	3416	LM		
	Carried to collection				

 $\mathsf{FISH}\:\mathsf{BANDA} \qquad \qquad \mathsf{FB}\:\mathsf{/}\:11$ 

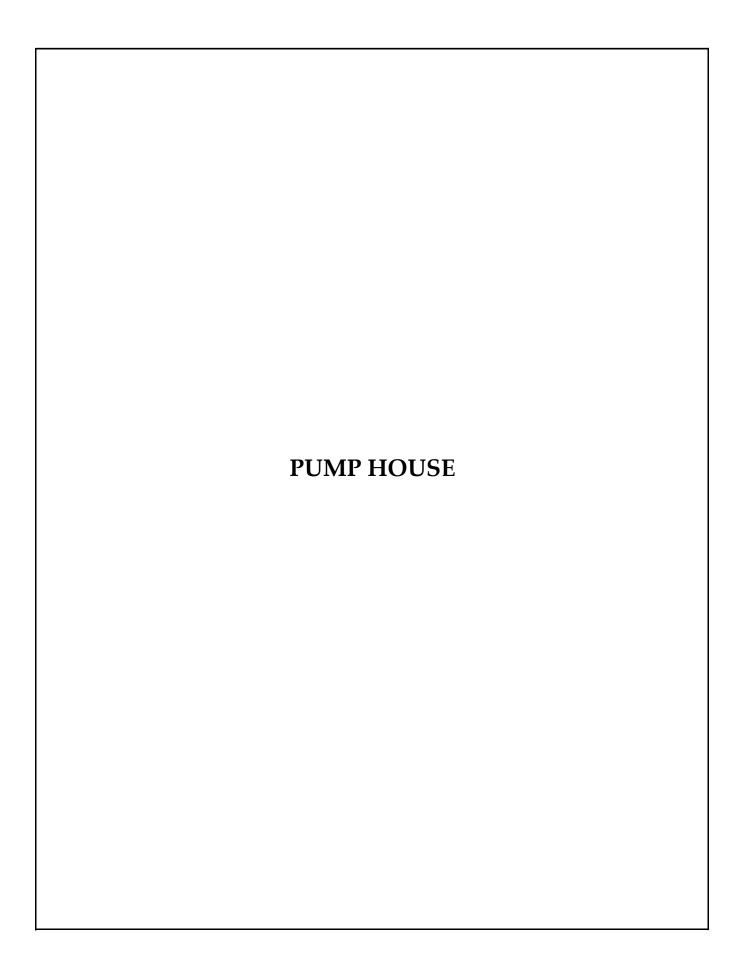
ITEM	DESCRIPTION	QTY	UNIT	RATE	AMOUNT
	Prepare and apply one universal under coat and two finishing coats of approved Easy Clean Vinyl Matt Emulsion to:				
A	Surface of gypsum ceiling	368	SM		
В	Surfaces not exceeding 100mm girth	258	LM		
	Worktop Finishes				
	38 mm Thick polished terrazzo (to match existing terrazzo); laid on concrete surface with and including 40x3mm plastic dividing strips cut to lengths and set vertically in terrazzo to form panels) to:				
С	Worktops	72	SM		
D	Extra over ditto for Concrete dhobi sink	14	NO		
Е	Fascia; 100mm Thick	60	LM		
	Carefully prepare the plastered surface by sanding and skimming with Acrylic/cement based putty to achieve the smooth surface to:				
F	Plastered wall surfaces	22	SM		
G	Soffits of worktop	72	SM		
	Prepare and apply one universal under coat and two finishing coats of approved 1st quality silk vinyl emulsion paint of approved shade to:				
Н	Plastered surfaces	22	SM		
J	Soffits of worktop	72	SM		
	Carried to collection				

FINISHES  COLLECTION	
COLLECTION	
Carried from page FB/10	
Carried from page FB/11	
Carried from page FB/12	
Total Element 6 - Finishes Carried to Summary	

ITEM	DESCRIPTION	QTY	UNIT	RATE	AMOUNT
	ELEMENT 7				
	CHAINLINK FENCE				
	The following in chainlink fence				
A	Clear the site of all grasses, shrubs small and big trees etc. and dispose off as directed on site	400	SM		
В	100x100 x 3000mm long precast concrete fencing posts with 600mm long crank in reinforced concrete class 30, finished fair faced; mortised in mass concrete surround	112	NO		
С	Ditto for corner, end and straining posts	21	NO		
D	Ditto struts for corner end	21	NO		
Е	14 Gauge galvanised steel chainlink steel mesh streched and tightly tied to existing precast concrete posts (M/S) with and including galvanised steel binding wire.	400	SM		
	Total Element 7 - Finishes				
	Carried to Summary				

 $\mathsf{FISH}\:\mathsf{BANDA} \\ \mathsf{FB}\:/\:14$ 

ITEM	DESCRIPTION	QTY	UNIT	RATE	AMOUNT
	FISH BANDA				
	SUMMARY OF ELEMENTS	<u>PAGE</u>			
1	WALKWAY & RAMP	FB/3			
2	ROOF CONSTRUCTION	FB/4			
3	WALLING	FB/5			
4	WINDOWS	FB/6			
5	DOORS	FB/9			
6	FINISHES	FB/13			
7	CHAINLINK FENCE	FB/14			
	TOTAL - FISH BANDA CARRIED TO BUILDERS WORK SUMMARY				



ITEM	DESCRIPTION	QTY	UNIT	RATE	AMOUNT
	BUILDERS WORK				
	SECTION 2				
	PUMP HOUSE				
	TOM HOUSE				
	ELEMENT 1				
	SUBSTRUCTURE WORKS All Provisional				
	All Provisional				
	Excavations including trimming sides and bottoms of				
	excavations; maintaining and supporting sides; and keeping free				
	from water, mud and fallen material; with and including				
	destruction of termites nests within site of works, take out and				
	destroy queens, impregnate holes and tunnels with insecticide and fill voids with approved material				
	Excavation and earthwork				
	Excavate to remove top vegetable soil, 250mm thick (average);				
A	load and wheel and deposit on site as directed	16	SM		
	E				
В	Excavate for foundation trenches; commencing from stripped level; not exceeding 1.50m deep	14	CM		
	level, not exceeding 1.50m deep	14	Civi		
С	Extra over all excavations for excavating in rock, irrespective of				
	class	1	CM		
	<u>Disposal</u>				
	= 1.05 - 2.05				
D	Load, wheel and cart away from site surplus excavated material				
	and deposit in approved dumping area	7	CM		
	Return, fill-in and ram imported fill materials around the				
Е	foundations	8	CM		
	<u>Disposal of water</u>				
_	Allow for keeping excavations free from all water by pumping				
F	or otherwise	1	Item		
	DI 11 1 1 1 1 1 1 1 1 1 1 1 1 1 1 1 1 1				
	Planking and strutting				
G	Allow for planking and strutting sides of excavation trenches	1	Item		
	Carried to collection				
L					ı

ITEM	DESCRIPTION	QTY	UNIT	RATE	AMOUNT
	Fillings				
A	Approved hardcore fill; well watered and compacted in 150mm thick layers to approval.	4	CM		
В	50mm Thick quarry dust blinding on surfaces of				
Б	hardcore	13	SM		
	Anti-termite treatment				
	Chemical anti-termite treatment applied as per the manufacturer's printed instructions to:				
С	Surface of filling	13	SM		
	Concrete work				
	50mm plain concrete blinding class 10 to:				
D	Foundation trench	10	SM		
	Vibrated reinforced concrete class 20 mm in:				
Е	Strip foundation bases	2	СМ		
F	150mm Thick slab	16	SM		
	Reinforcement				
	Deformed high yield steel ribbed bars reinforcement to KS				
	2712:2017 for cutting, bending, hoisting and fixing including all necessary tying wires, distance blocks, spacers, templates and				
	stools				
G	8mm Diameter bars	29	KGS		
Н	10mm Diameter bars	30	KGS		
	Fabric; reference A142 mesh; 200 x 200 mm; weighing 2.22 kg				
	per square metre; B.S. 4483; including 400 mm laps, bends, tying wire and spacer blocks; to:				
J	Floor bed	16	SM		
	Carried to collection				

ITEM	DESCRIPTION	QTY	UNIT	RATE	AMOUNT
	Formwork				
	Sawn formwork to:-				
A	Sides of strip foundation bases	8	SM		
В	Edges of slab over 75mm but not exceeding 150mm thick	16	LM		
	Foundation walling				
	Approved local natural stone walling with a compressive strength of 7.0 N/mm2 (Class A1); bedded and jointed in cement and sand (1:4) mortar, reinforced with 25mm x 20-gauge hoop iron at very alternate course as described in:				
С	200 mm Thick walls	20	SM		
	Damp proof membrane				
	Polythene sheeting; 1000 gauge; 150 mm laps; laid on:				
D	Surfaces of hardcore filling	16	SM		
	Plaster work				
	Cement and sand (1:4) render				
Е	15mm thick to plinths	5	SM		
	Painting				
	Prepare and apply three coats black bituminous paint to:				
F	Rendered surfaces	5	SM		
	Carried to collection				

ITEM	DESCRIPTION	QTY	UNIT	RATE	AMOUNT
5	SUBSTRUCTURE WORKS				
<u>(</u>	COLLECTION				
	Carried from page PH/1				
	Carried from page PH/2				
	Carried from page PH/3				
	Fotal Element 1 - Substructures Carried to Summary				

ITEM		QTY	UNIT	RATE	AMOUNT
	ELEMENT 2 FRAME				
	FRANIE				
	Conrete Works				
	Vibrated reinforced concrete class 20 in:				
A	Ring beams	1	CM		
В	150mm Thick Suspended Roof slab	21	SM		
	Reinforcement				
	Deformed high yield steel ribbed bars reinforcement to KS 573:				
	2014 for cutting, bending, hoisting and fixing including				
	all necessary tying wires, distance blocks, spacers, templates and				
	<u>stools</u>				
С	8mm Diameter bars	32	KGS		
D	10mm Diameter bars	284	KGS		
Е	12mm Diameter bars	57	KGS		
	Formwork				
	Sawn formwork to:-				
F	Sides and soffits of beams	13	SM		
G	Edges of suspended slab; 75-150mm	16	LM		
	Total Element 2 - Frame				
	Carried to Summary				

ITEM	DESCRIPTION	QTY	UNIT	RATE	AMOUNT
	ELEMENT 3				
	ROOF				
	Light weight roof screed comprising cement, sand and pumice				
	(1:3:7), finished with a 10mm layer of cement and sand (1:4)				
	topping to:				
	50mm (Avarona) caread laid to falls and areas falls	21	CM		
A	50mm (Average) screed laid to falls and cross falls	21	SM		
В	50mm Internal angle fillet	16	LM		
	APP/EPDM membrane with surface finish weighing 4kg/sm;				
	laid on primer with torch-on process from an approved				
	manufacturer; finish to horizontal roof slab and walls executed				
	by a specialist under 10 years guarantee : provide 10 year				
	<u>guarantee</u>				
С	To surfaces of roof slab	21	SM		
	Descript reading around 150 linearing				
D	Dressing roofing around 150mm diameter fulbora rain water outlets	1	NO		
	fullora raili water outlets	1	110		
	250 x 250 x 18mm Thick interlocking concrete quarry tiles:				
	fixed with approved adhesive : on cement and sand (1:4) beds				
	(m/s): jointed and pointed in coloured grout: incorporating				
	expansion joints at 15m centres fixed to the horizontal surface of				
	<u>roof slab</u>				
Е	To surfaces of roof slab	21	SM		
F	Skirting 150 mm high to roof slab	16	SM		
Г	Skirting 130 min nigh to 1001 stab	10	SIVI		
	Supply and fix uPVC rainwater system with screwed and				
	socketed joints; solvent welded joints shall be as per the system				
	manufacturer's written instructions; with and including all the				
	couplings, connectors joints, etc. as required in the running				
	lengths of pipework and also where necessary for pipe fixing				
	clips, holderbats,plugs and screwed				
G	160mm Diameter downpipe fixed to masonry/concrete surfaces	3	LM		
Н	Extra over ditto for swanneck projection with				
	600mm offset	1	NO		
J	Ditto for bend	1	NO		
K	Fulbora rainwater outlet	1	NO		
	Total Element 3 - Roof				
	Carried to Summary				

ITEM	DESCRIPTION	QTY	UNIT	RATE	AMOUNT
	ELEMENT 4				
	WALLING				
	Approved local machine cut natural stone walling; bedded and				
	jointed in cement and sand (1:4) mortar, reinforced with 25 x				
	20gauge hoop iron at every alternate course as described				
A	200mm Thick walls	20	SM		
	Precast concrete louvered blocks jointed and bedded in cement				
	sand (1:4); including copper wire tray fixed on to the wall block; to approved pattern and colour				
В	200mm Thick walls	9	SM		
	Precast concrete units: Class 20/20: including hoisting into position and bedding and pointing in cement mortar (1:4)				
С	200 x 100mm (overall) weathered and throated cill, fair faced on all exposed surfaces	5	LM		
	an exposed surfaces	3	Livi		
	Three- ply bituminous felt damp proof course bedded in cement ans sand (1:3) mortar (measured net, no allowance for laps):-				
	and state (1.3) mortal (measured net, no anowance for tapsy.				
D	200mm Thick wide damp proof course	10	LM		
	Total Flament 4. Walling				
	Total Element 4 - Walling Carried to Summary				
L	1				

ITEM	DESCRIPTION	QTY	UNIT	RATE	AMOUNT
	ELEMENT 5	-			
	DOORS				
	Note: All doors as per Architect's door schedule				
	Mild steel doors; 100 x 50 x 3mm thick frame plugged to				
	concrete or blockwork with 100mm long fishtailed 25 x 25 x				
	2mm thick angle section, 50 x 50 x 3mm thick hollow section				
	stiles, top, bottom and middle rails at 600mm centres vertical				
	and 1016mm centers horizontal, angles cut, mitred and welded;				
	grilled upper panel infilled with 50 x 50 x 4mm thick mild steel				
	square hollow sections; lower panel infilled with 16 gauge mild				
	steel plate complete with 'multi - lock ' 4 way lock model 285,				
	high security multi lock cylinder protector with stainless steel				
	door handles as 'Union' or equal and approved, one coat				
	manufacturer's zinc phosphate primer and spray painted with				
	two finishing coats of approved gloss paint; all welding ground				
	to smooth finish, all to the satisfaction of the Project Manager				
	Door size 1200 v 2700mm high	1	NO		
A	Door size 1200 x 2700mm high	1	NO		
	T-4-1 Flower 4.5 Decree				
	Total Element 5 - Doors				
	Carried to Summary of Elements				

ITEM	DESCRIPTION	QTY	UNIT	RATE	AMOUNT
	ELEMENT 6				
	<u>FINISHES</u>				
	Floor finishes				
	Cement sand (1:3) Thick screed bed to:				
A	40 mm Thick power floated screed; trowelled smooth and finished with concrete floor red oxide paint as per				
	manufacturer's instructions	16	SM		
В	100mm Skirting	10	LM		
	External wall finishes				
	12mm Thick cement and sand (1:3) render finished smooth with steel trowel to:				
С	Concrete surfaces; Externally	5	SM		
	Prepare and apply 1 coat Alkali Resistant Primer followed by 2 coats of Silicone Exterior Emulsion with water repellency, breathable & beading to:				
D	Rendered surfaces; Externally	5	SM		
	Keying and Pointing				
Е	Key with neat horizontal recessed joints and pointing in cement sand mortar (1:3) to external surfaces of wall.	29	SM		
	Carried to collection				

ITEM	DESCRIPTION	QTY	UNIT	RATE	AMOUNT
	Internal Wall finishes				
	9mm thick first coat cement and sand (1:4) plaster; 3mm thick second coat of cement and lime putty (1:5); steel trowel finish; to				
A	Masonry and concrete surfaces	20	SM		
	Carefully prepare the plastered surface by sanding and skimming with Acrylic/cement based putty to achieve the smooth surface to:				
В	Plastered surfaces	20	SM		
	Prepare and apply one universal under coat and two finishing coats of approved 1st quality emulsion paint to				
В	Plastered surfaces	20	SM		
	Ceiling finishes				
	9mm thick first coat cement and sand (1:4) plaster; 3mm thick second coat of cement and lime putty (1:5); steel trowel finish; to				
С	Ceiling; not exceeding 3.5m high	21	SM		
	Prepare and apply one universal under coat and two finishing coats of approved 1st quality emulsion paint to				
D	Surface of suspended slab	21	SM		
	Carried to collection				

ITEM	DESCRIPTION	QTY	UNIT	RATE	AMOUNT
	<u>FINISHES</u>				
	COLLECTION				
	Carried from page PH/9				
	Carried from page PH/10				
	Total Element 6 - Finishes				
	Carried to Summary				

ITEM	DESCRIPTION	QTY	UNIT	RATE	AMOUNT
	ELEMENT 7 BUILDERS WORK IN CONNECTION TO SERVICES				
	(All Provisional)				
	BWIC to electrical installations				
	Cut away in masonry amd concrete surfaces for the following and make good after installation of a concealed piping system to the following points including cutting or leaving all holes, mortices, sinking in the structure and its finishes and for all making good therewith; to:-				
A	Lighting point with associated switch point	1	NO		
В	External security light fittings with ditto	4	NO		
С	Single socket outlet point	1	NO		
D	Form and leave holes for large conduit pipes	10	LM		
	Total Element 7- BWIC to Services				
	Carried to Summary				

ITEM	DESCRIPTION	QTY	UNIT	RATE	AMOUNT
	PUMP HOUSE				
	SUMMARY OF ELEMENTS	<u>PAGE</u>			
1	SUBSTRUCTURE WORKS	PH/4			
2	FRAME	PH/5			
3	ROOF	PH/6			
4	WALLING	PH/7			
5	DOORS	PH/8			
6	FINISHES	PH/11			
7	BWIC TO SERVICES	PH/12			
	TOTAL - PUMP HOUSE CARRIED TO				
	BUILDERS WORK SUMMARY				

POWER HOUSE	

ITEM	DESCRIPTION	QTY	UNIT	RATE	AMOUNT
	BUILDERS WORK				
	SECTION 2				
	SECTION 3 POWER HOUSE				
	I OWER HOUSE				
	ELEMENT 1				
	SUBSTRUCTURE WORKS				
	All Provisional				
	Excavations including trimming sides and bottoms of				
	excavations; maintaining and supporting sides; and keeping free				
	from water, mud and fallen material; with and including				
	destruction of termites nests within site of works,take out and				
	destroy queens, impregnate holes and tunnels with insecticide and fill voids with approved material				
	and im voids with approved material				
	Excavation and earthwork				
	Excavate to remove top vegetable soil, 250mm thick (average);				
Α	load and wheel and deposit on site as directed	16	SM		
	·				
В	Excavate for foundation trenches; commencing from stripped		~ .		
	level; not exceeding 1.50m deep	14	CM		
	Extra over all excavations for excavating in rock, irrespective of				
С	class	1	CM		
	<u>Disposal</u>				
	Load, wheel and cart away from site surplus excavated material				
D	and deposit in approved dumping area	7	CM		
Е	Return, fill-in and ram imported fill materials around the	0	CM		
	foundations	8	CM		
	Disposal of water				
F	Allow for keeping excavations free from all water by pumping		Τ.		
	or otherwise	1	Item		
	Planking and strutting				
	<del></del>				
G	Allow for planking and strutting sides of excavation trenches	1	Item		
	Carried to collection				
L			<u> </u>		I

ITEM	DESCRIPTION	QTY	UNIT	RATE	AMOUNT
	Fillings				
A	Approved hardcore fill; well watered and compacted in 150mm thick layers to approval.	4	СМ		
В	50mm Thick quarry dust blinding on surfaces of hardcore	13	SM		
	Chemical anti-termite treatment applied as per the manufacturer's printed instructions to:				
С	Surface of filling	13	SM		
	50mm plain concrete blinding class 10 to:				
D	Foundation trench	10	SM		
	Vibrated reinforced concrete class 20 mm in:				
Е	Strip foundation bases	2	CM		
F	150mm Thick slab	16	SM		
	Deformed high yield steel ribbed bars reinforcement to KS 2712:2017 for cutting, bending, hoisting and fixing including all necessary tying wires, distance blocks, spacers, templates and stools				
G	8mm Diameter bars	29	KGS		
Н	10mm Diameter bars	30	KGS		
	Fabric; reference A142 mesh; 200 x 200 mm; weighing 2.22 kg per square metre; B.S. 4483; including 400 mm laps, bends, tying wire and spacer blocks; to:				
J	Floor bed	16	SM		
	Sawn formwork to:-				
A	Sides of strip foundation bases	8	SM		
В	Edges of slab over 75mm but not exceeding 150mm thick	16	LM		
	Carried to collection				

POWER HOUSE PW / 2

ITEM	DESCRIPTION	QTY	UNIT	RATE	AMOUNT
	Approved local natural stone walling with a compressive strength of 7.0 N/mm2 (Class A1); bedded and jointed in cement and sand (1:4) mortar, reinforced with 25mm x 20-gauge hoop iron at very alternate course as described in:				
A	200 mm Thick walls	20	SM		
	Polythene sheeting; 1000 gauge; 150 mm laps; laid on:				
В	Surfaces of hardcore filling	16	SM		
	Cable Reticulation Trenches				
С	500 x 300mm deep (average internally) reinforced concrete class 25 open drain in 200mm bed and 50mm concrete wall, including necessary reinforcements and waterproofing to approval  Mild steel grating	4	LM		
D	500mm wide purpose made mild steel grating comprising 50x50x4mm angle framing and 6mm dia. anchor; 4 mm thick chequered plate weld on 50x50x4mm angle painted in three coats gloss oil paint to approval	4	LM		
	Cement and sand (1:4) render				
J	15mm thick to plinths	5	SM		
	Prepare and apply three coats black bituminous paint to:				
K	Rendered surfaces	5	SM		
	Carried to collection				
	Carrica to concenon				

ITEM	DESCRIPTION	QTY	UNIT	RATE	AMOUNT
	SUBSTRUCTURE WORKS				
	COLLECTION				
	Carried from page PW/1				
	Carried from page PW/2				
	Carried from page PW/3				
	Total Element 1 - Substructures				
	Carried to Summary				

ITEM	DESCRIPTION	QTY	UNIT	RATE	AMOUNT
	ELEMENT 2 FRAME				
	Conrete Works				
	Vibrated reinforced concrete class 20 in:				
A	Ring beams	1	CM		
В	Raised platform	2	CM		
С	150mm Thick Suspended Roof slab	21	SM		
	Reinforcement				
	Deformed high yield steel ribbed bars reinforcement to KS 573: 2014 for cutting, bending, hoisting and fixing including all necessary tying wires, distance blocks, spacers, templates and stools				
D	8mm Diameter bars	211	KGS		
Е	10mm Diameter bars	380	KGS		
F	12mm Diameter bars	254	KGS		
	Formwork				
	Sawn formwork to:-				
G	Sides and soffits of beams	13	SM		
Н	Sides of raised platform	3	SM		
J	Edges of suspended slab; 75-150mm	16	LM		
	Total Element 2 - Frame Carried to Summary				

ITEM	DESCRIPTION	QTY	UNIT	RATE	AMOUNT
	ELEMENT 3				
	ROOF				
	Light weight roof screed comprising cement, sand and pumice (1:3:7), finished with a 10mm layer of cement and sand (1:4) topping to:				
A	50mm (Average) screed laid to falls and cross falls	21	SM		
В	50mm Internal angle fillet	16	LM		
	APP/EPDM membrane with surface finish weighing 4kg/sm; laid on primer with torch-on process from an approved manufacturer; finish to horizontal roof slab and walls executed by a specialist under 10 years guarantee : provide 10 year guarantee				
С	To surfaces of roof slab	21	SM		
D	Dressing roofing around 150mm diameter fulbora rain water outlets	1	NO		
	250 x 250 x 18mm Thick interlocking concrete quarry tiles: fixed with approved adhesive: on cement and sand (1:4) beds (m/s): jointed and pointed in coloured grout: incorporating expansion joints at 15m centres fixed to the horizontal surface of				
	<u>roof slab</u>				
Е	To surfaces of roof slab	21	SM		
F	Skirting 150 mm high to roof slab	16	SM		
	Supply and fix uPVC rainwater system with screwed and socketed joints; solvent welded joints shall be as per the system manufacturer's written instructions; with and including all the couplings, connectors joints, etc. as required in the running lengths of pipework and also where necessary for pipe fixing clips, holderbats, plugs and screwed				
G	160mm Diameter downpipe fixed to masonry/concrete surfaces	3	LM		
Н	Extra over ditto for swanneck projection with 600mm offset	1	NO		
J	Ditto for bend	1	NO		
K	Fulbora rainwater outlet	1	NO		
	Total Element 3 - Roof Carried to Summary				

ITEM	DESCRIPTION	QTY	UNIT	RATE	AMOUNT
	ELEMENT 4				
	WALLING				
	Approved local machine cut natural stone walling; bedded and				
	jointed in cement and sand (1:4) mortar, reinforced with 25 x				
	20gauge hoop iron at every alternate course as described				
A	200mm Thick walls	20	SM		
	Precast concrete louvered blocks jointed and bedded in cement				
	sand (1:4); including copper wire tray fixed on to the wall block; to approved pattern and colour				
В	200mm Thick walls	9	SM		
	Precast concrete units: Class 20/20: including hoisting into position and bedding and pointing in cement mortar (1:4)				
С	200 x 100mm (overall) weathered and throated cill, fair faced on all exposed surfaces	5	LM		
	an exposed surfaces	3	Livi		
	Three- ply bituminous felt damp proof course bedded in cement ans sand (1:3) mortar (measured net, no allowance for laps):-				
	and state (1.3) mortal (measured net, no anowance for tapsy.				
D	200mm Thick wide damp proof course	10	LM		
	Total Flament 4. Walling				
	Total Element 4 - Walling Carried to Summary				
L	1				

ITEM	DESCRIPTION	QTY	UNIT	RATE	AMOUNT
	ELEMENT 5				
	<u>DOORS</u>				
	Note: All doors as per Architect's door schedule				
	Mild steel doors; 100 x 50 x 3mm thick frame plugged to				
	concrete or blockwork with 100mm long fishtailed 25 x 25 x				
	2mm thick angle section, 50 x 50 x 3mm thick hollow section				
	stiles, top, bottom and middle rails at 600mm centres vertical				
	and 1016mm centers horizontal, angles cut, mitred and welded;				
	grilled upper panel infilled with 50 x 50 x 4mm thick mild steel				
	square hollow sections; lower panel infilled with 16 gauge mild				
	steel plate complete with 'multi - lock ' 4 way lock model 285,				
	high security multi lock cylinder protector with stainless steel door handles as 'Union' or equal and approved, one coat				
	manufacturer's zinc phosphate primer and spray painted with				
	two finishing coats of approved gloss paint; all welding ground				
	to smooth finish, all to the satisfaction of the Project Manager				
A	Door size 1500 x 2700mm high	1	NO		
	Total Element 5 - Doors				
	Carried to Summary of Elements				

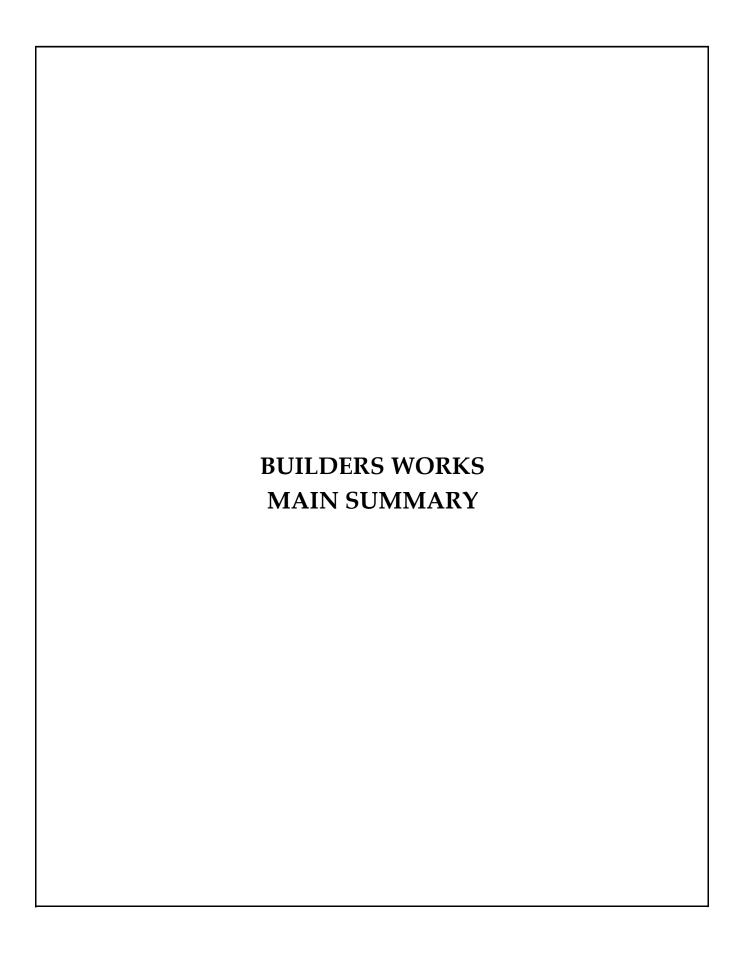
ITEM	DESCRIPTION	QTY	UNIT	RATE	AMOUNT
	ELEMENT 6				
	<u>FINISHES</u>				
	Floor finishes				
	Cement sand (1:3) Thick screed bed to:				
	40 mm Thick power floated screed; trowelled smooth and				
Α	finished with concrete floor red oxide paint as per	4.5	~~ -		
	manufacturer's instructions	16	SM		
В	Ditto to sides of raised platform	3	SM		
С	100mm Skirting	10	LM		
	External wall finishes				
	12mm Thick cement and sand (1:3) render finished smooth with				
	steel trowel to:				
D	Concrete surfaces; Externally	5	SM		
	Prepare and apply 1 coat Alkali Resistant Primer followed by 2				
	coats of Silicone Exterior Emulsion with water repellency,				
	breathable & beading to:				
Е	Rendered surfaces; Externally	5	SM		
	Keying and Pointing				
F	Key with neat horizontal recessed joints and pointing in cement sand mortar (1:3) to external surfaces of wall.	29	SM		
	Carried to collection				

ITEM	DESCRIPTION	QTY	UNIT	RATE	AMOUNT
	Internal Wall finishes				
	9mm thick first coat cement and sand (1:4) plaster; 3mm thick second coat of cement and lime putty (1:5); steel trowel finish; to				
A	Masonry and concrete surfaces	20	SM		
	Carefully prepare the plastered surface by sanding and skimming with Acrylic/cement based putty to achieve the smooth surface to:				
В	Plastered surfaces	20	SM		
	Prepare and apply one universal under coat and two finishing coats of approved 1st quality emulsion paint to				
В	Plastered surfaces	20	SM		
	Ceiling finishes				
	9mm thick first coat cement and sand (1:4) plaster; 3mm thick second coat of cement and lime putty (1:5); steel trowel finish; to				
С	Ceiling; not exceeding 3.5m high	21	SM		
	Prepare and apply one universal under coat and two finishing coats of approved 1st quality emulsion paint to				
D	Surface of suspended slab	21	SM		
	Carried to collection				

ITEM	DESCRIPTION	QTY	UNIT	RATE	AMOUNT
	<u>FINISHES</u>				
	COLLECTION				
	Carried from page PW/9				
ı	Carried from page PW/10				
	Total Element 6 - Finishes				
	Carried to Summary				

ITEM	DESCRIPTION	QTY	UNIT	RATE	AMOUNT
	ELEMENT 7 BUILDERS WORK IN CONNECTION TO SERVICES				
	(All Provisional)				
	BWIC to electrical installations				
	Cut away in masonry amd concrete surfaces for the following and make good after installation of a concealed piping system to the following points including cutting or leaving all holes, mortices, sinking in the structure and its finishes and for all making good therewith; to:-				
A	Lighting point with associated switch point	1	NO		
В	External security light fittings with ditto	4	NO		
С	Single socket outlet point	1	NO		
D	Form and leave holes for large conduit pipes	10	LM		
	Total Element 7- BWIC to Services				
	Carried to Summary				

ITEM	DESCRIPTION	QTY	UNIT	RATE	AMOUNT
	POWER HOUSE				
	SUMMARY OF ELEMENTS	PAGE			
1	SUBSTRUCTURE WORKS	PW/4			
2	FRAME	PW/5			
3	ROOF	PW/6			
4	WALLING	PW/7			
5	DOORS	PW/8			
6	FINISHES	PW/11			
7	BWIC TO SERVICES	PW/12			
	TOTAL - POWER HOUSE CARRIED TO BUILDERS WORK SUMMARY				



# BUILDERS WORKS MAIN SUMMARY

SECT NO	SECTION TITLE	PAGE NO.	AMOUNT	FOR OFFICIAL USE ONLY
1	FISH BANDA	FB/15		
2	PUMP HOUSE	PH/13		
3	POWER HOUSE	PW/13		
	BUILDERS WORK TOTAL CARRIED TO GRAND SUMMARY			
		!		

CIVIL WORKS	

## PROJECT: PROPOSED COMPLETION WORKS AT MALINDI (CIVIL WORKS) BILL NO.1 PARKING

BILL N			T .		
ITEM	DESCRIPTION	UNIT	QTY	RATE	AMOUNT
NO.					KSHS
А	SITE CLEARANCE Clear site of all bushes, shrubs, scrub, weeds & the like & dispose	SM	550		
В	Cut down tree exceeding 900mm but not exceeding 1200mm girth & grub up roots & cart away	NO	5		
С	EXCAVATIONS  Excavate for road,footpath and parking av 200mm to remove top vegetable soil and dispose excavated materials as directed by Engineer	SM	550		
D	Excavate to formation not exceeding 1.0m and dispose excavated materials as directed by Engineer	СМ	440		
Е	Cart away the excavated material away from site as instructed by the Engineer	СМ	440		
F	Allow for keeping all excavations free from general waters		ITEM		
G	Grade formation to correct falls cambers and crossfalls including compaction to 100% BS	SM	550		
Н	Treat the compacted surface with approved herbicide	SM	550		
J	PARKING CONSTRUCTION Provide, lay & compact approved fill material in layers not exceeding 300mm well watered & rolled to Engineer's satisfaction	СМ	440		
K	Provide lay & compact 200mm approved murram subbase as directed by the Engineer	SM	410		
L	Provide lay & compact 150mm thick approved handpacked stone base including all necessary preparation to receive stone dust	SM	410		
М	Provide and lay 50mm thick stone dust	SM	410		
N	Provide lay 80mm thick heavy duty paving blocks min. strength 49N/mm2	SM	410		
	TOTAL CARRIED TO COLLECTION DAGE ON T				
	TOTAL CARRIED TO COLLECTION PAGE CIV 5				

CV/1 MALINDI

## PROJECT: PROPOSED COMPLETION WORKS AT MALINDI (CIVIL WORKS) BILL NO.1 PARKING

BILL					
ITEM	DESCRIPTION	UNIT	QTY	RATE	AMOUNT
NO.	VEDD AND QUANNEL				KSHS
A	KERB AND CHANNEL Provide lay and joint along the edge of the road precast concrete kerb 250x125mm and 125x100mm channel including 100mm thick concrete class dia bed and haunch and all necessary excavation disposal of excavated materials formwork to detail 'B'	LM	110		
В	Ditto but to radius 6m	LM	1		
С	KERB Provide lay and joint along the edge of the road precast concrete kerb 250x125mm including 100mm thick concrete class dia bed and haunch and all necessary excavation disposal of excavated materials formwork to detail 'A'	LM	145		
D	Ditto but to radius 6m	LM	1		
E	ROAD MARKING Provide and apply 3 coat of approved road marking paint white/yellow in colour in 100mm wide strips	SM	10		
	Sub Total carried to Collection				
	COLLECTION				
	TOTAL CARRIED FROM PAGE 1				
	TOTAL CARRIED FROM PAGE 2 above				
	TOTAL CARRIED TO COLLECTION				
	TOTAL CARRIED TO COLLECTION				

CV/2 MALINDI

## PROJECT: PROPOSED COMPLETION WORKS AT MALINDI (CIVIL WORKS) BILL NO. 2. STORM WATER

	BILL NO. 2. STORM WATER							
ITEM	DESCRIPTION	UNIT	QTY	RATE	AMOUNT			
NO.					KSHS			
	OPEN STORM WATER DRAIN AROUND THE							
F	BUILDING Excavate trench for 450x225mm external dimension							
	Pcc IBD not exceeding 0.7m (average depth 0.6m)							
	including trimming sides to slope and disposal of							
	surplus material to detail (50) 5329 'B'.	CM	99					
	(**,****							
G	Provide, lay and compact 100mm thick murram bed							
	and on sloping sides of the IBD todetail (50) 5329'B'.	LM	110					
Н	Provide, lay and joint 450x225mm external dimensions							
	Pcc IBD to detail (50) 5326.	LM	110					
	(							
J	Extra over for excavation in rock class I.	CM	11					
K	Load and cart away surplus excavated material from							
	site as directed by Civil Eng	CM	15					
	STORM WATER DRAINAGE							
_	Remove vegetable soil average depth 150mm and							
Α	dispose as directed by project manager	SM	90					
	Excavate trench for 750x600mm external dimensions							
В	precast concrete IBD trim sides to slope and cart way	СМ	77					
	excavated material depth not exceeding 1.2m, average	Civi	11					
	depth 1.0m.							
С	Allow for keeping all excavations free from general							
	waters		ITEM					
D	Extra over for excavation in rock class I.	СМ	8					
	Extra 6vol for executation in rook elace i.	0	Ŭ					
	Provide, lay and compact 100mm thick approved							
Е	Murram as sub-base as per drawing detail (50)5330	SM	90					
	rolled to the satisfaction of the Engineer.							
	Provide, mix and place 100mm thick concrete grade							
F	C15 (Mix Ratio1:3:6) as bedding for the shallow	SM	90					
	drains. Cement to BS 12, 14mm aggregate to BS 882.							
_	Provide, install and joint 750x600mm x 150mm							
G	external dimensions precast concrete IBD.	LM	120					
	· ·							
Н	Provide and lay 225 x 600 x 75mm side slabs.	SM	114					
J	Load and cart away all surplus excavated material as	СМ	90					
	instructed by the Engineer/Project Manager		- •					
	TOTAL CARRIED TO SUMMARY							
ļ	101/12 Official TO Community				I			

CV/3 MALINDI

	IO. 3 FOUL DRAINAGE		071	D.4.T.	4440171
ITEM NO.	DESCRIPTION	UNIT	QTY	RATE	AMOUNT KSHS
140.	15,000 LITRES SEPTIC TANK (50 PEOPLE)				КЭПЭ
Α	Excavation pit for septic tank n.e. 1.5m deep)	СМ	66		
В	Ditto between 1.5m and 3.0m deep)	СМ	57		
С	Return fill and rum	СМ	84		
D	Cartaway away surplus material	СМ	39		
Е	Provide lay & vibrated conc. 1:3:6 to base	СМ	3		
F	Provide lay & vibrate conc. 1:2:4 to cover slab, buffer & dividing walls	СМ	3		
G	Provide materials & erect 200mm thick masonary wall in cement motar 1:4	SM	51		
Н	Provide formwork to soffit of suspended slab exceeding 1.5 m high	SM	13		
J	Ditto to edge of slab between 75 & 150mm high	LM	5		
K	Ditto to sides of walls	SM	8		
L	Make or leave dia. 100mm hole & build in dia 100mm pipe	NO	2		
М	Make or leave dia. 160mm hole & build in dia 160mm pipe	NO	2		
N	Make or leave rebated opening 600x450mm	No	4		
P Q	Build in dia. 100mm UPVC class 41 'Tee' Provide & apply 12mm thick water proof plaster	No SM	2 102		
Q	Provide apply 25mm thick screed to floor slab	SM	12		
R	Provide cut bend & fix in wall BRC mesh type A142	SM	7		
S	Ditto dia. 10mm HT bars in slab	KG	162		
T	Planking & strutting to sides of excavations		ITEM		
U	Keep excavations free from general waters		ITEM		
٧	Provide & fix 600x450mm MD MH cover & frame	NO	4		
	TOTAL CARRIED TO COLLECTION				

CV/4 MALINDI

	BILL NO. 3 FOUL DRAINAGE					
ITEM	DESCRIPTION	UNIT	QTY	RATE	AMOUNT	
NO.					KSHS	
	15,000 LITRES SEPTIC TANK (50 PEOPLE) CONT'D					
	SUMMARY					
	- Communication					
	TOTAL CARRIED FROM PAGE 4					
	TOTAL CARRIED FROM FACE 4					
-	TOTAL FOR 15,000 LITRES SEPTIC TANK					
L	TOTAL FOR 13,000 LITRES SEPTIC TANK				<u>l</u>	

CV/5 MALINDI

ITEM	IO. 3 FOUL DRAINAGE  DESCRIPTION	UNIT	QTY	RATE	AMOUNT
NO.	DESCRIPTION	UNIT	QII	KAIL	KSHS
110.	MANHOLE TYPE 'C' (50)5303 (10NO)				110110
Α	Excavation pit for manhole n.e. 1.5m deep	СМ	30		
В	Return fill and rum	СМ	10		
С	Cartaway away surplus material	СМ	20		
D	Provide lay & vibrate conc. 1:3:6 to base	СМ	10		
Е	Provide lay & vibrate conc. 1:2:4 to cover slab, buffer & dividing walls	СМ	10		
F	Provide materials & erect 200mm thick masonary wall in cement motar 1:4	SM	70		
G H	Provide & fix malleable iron step in manhole Provide & apply 12mm thick water proof plaster	No SM	40 50		
J	Provide & fix 600x450mm MD MH cover & frame	No	10		
	Make or leave dia. 160mm hole & build in dia 160mm pipe	NO	40		
К	Build in dia. 160mm UPVC class 41 pipe	No	40		
L	Provide formwork to soffit of slab	SM	20		
М	Formwork to edge 150-225mm high	LM	40		
N	Provide cut bend & fix in wall dia. 8mm HT reinforcing bar	KG	130		
Р	Make or leave rebated opening 600x450mm	NO	10		
	TOTAL				
	TOTAL CARRIED TO SUMMARY				
1	101/12 OAKKIED TO COMMAKT				

CV/6 MALINDI

	IO. 3 FOUL DRAINAGE		0=1/		****
ITEM NO.	DESCRIPTION	UNIT	QTY	RATE	AMOUNT KSHS
110.	SOAK PIT(1No) 50(5345) (1NO.)				Nono
Α	Excavation pit for sak pit n.e. 1.5m deep	СМ	15		
В	Ditto between 1.5m and 3.0m deep	СМ	2		
С	Ditto between 3.0m and 4.5m deep	СМ	2		
D	Ditto between 4.5m and 6.m deep	СМ	2		
Е	Return fill and rum	СМ	13		
F	Cartaway away surplus material	СМ	8		
G	Provide materials & erect 150mm thick circular masonary wall in cement motar 1:4	SM	7		
н	Provide lay & vibrate conc. 1:3:6 to 150mm thick base	СМ	1		
J	Provide lay & vibrate conc. 1:2:4 to cover slab,				
	150mm thick	СМ	1		
K	Provide & fix 600x450mm MD MH cover & frame	NO	1		
L	Provide formwork to soffit of slab	SM	1		
М	Ditto to curved edge 150-225mm high	LM	5		
N	Provide cut bend & fix in wall dia. 8mm HT reinforcing bar	KG	26		
Р	Provide approved hardcore fill to soak pit	СМ	7		
Q	Make or leave rebated opening 600x450mm	NO	1		
R	Keep excavations free from general waters		ITEM		
	TOTAL				
	TOTAL CARRIED TO SUMMARY				

CV/7 MALINDI

	IO. 3 FOUL DRAINAGE			Ī	
ITEM	DESCRIPTION	UNIT	QTY	RATE	AMOUNT
NO.					KSHS
	DIAMETER 160mm UPVC SEWER PIPE				
A	Excavate trench for dia. 160mm sewer pipe starting from ground level n. e. 1.5m deep, backfill after laying pipe, bed & surround, & dispose surplus material as directed by the Engineer, average depth 1.25m	LM	70		
В	Allow for plunking & strutting to sides of excavations		ITEM		
С	Allow for keeping excavations free from general waters		ITEM		
D	Provide lay & joint in tench in flexible (rubber ring or lip seal joints) dia. 160mm UPVC golden brown class 41 sewer pipe, including approved murrm bed & surround to detail (50) 5310 type 'F'	LM	70		
	TOTAL				
	TOTAL CARRIED TO SUMMARY				

CV/8 MALINDI

ITEM	IO. 3 FOUL DRAINAGE DESCRIPTION	UNIT	QTY	RATE	AMOUNT
NO.	COLLECTION				KSHS
	15,000 LITRE SEPTIC TANK				
	MANHOLE TYPE 'C' (50)5303 (10NO.)				
	SOAK PIT (1No) 50(5345)				
	DIAMETER 160mm UPVC SEWER PIPE				
	TOTAL CARRIED TO SUMMARY PAGE				
	TOTAL CARRIED TO SUMMART FAGE	<u> </u>	<u> </u>	]	

CV/9 MALINDI

## PROJECT: PROPOSED COMPLETION WORKS AT MALINDI (CIVIL WORKS) BILL NO. SUMMARY

BILL N		T		ī	
ITEM	DESCRIPTION	UNIT	QTY	RATE	AMOUNT
NO.					KSHS
	SUMMARY				
_					
1	Parking and access road				
_					
2	Storm Water Drainage				
_					
3	Foul Drainage				
			<u> </u>		
		_	_	_	
	TOTAL CARRIED TO GRAND SUMMARY PAGE				
l	I STALL SANTILLE TO GRAND COMMANT I AGE	J	I	J	

CV/10 MALINDI

TENDER SPECIFICATIONS AND BILLS OF QUANTITIES FOR SUPPLY, INSTALLATION, TESTING AND COMMISSIONING	
OF ELECTRICAL ENGINEERING SERVICES WORKS – FISH MARKET	
IN MALINDI	

### TABLE OF CONTENTS

<u>TITLE</u>	<u>PAGE</u>
SECTION A: Tender Evaluation Criteria	Elect-A/1 - A/4
SECTION B: General Specifications of Materials and Works	Elect-B/1 - B/17
SECTION C: Particular Specifications of Materials and Works	Elect-C/1 - C/29
SECTION D: Schedule of Contract Drawings	Elect- D/1
SECTION E: Technical Schedule	Elect-E/1 - E/2
SECTION F: Schedule of Unit Rates	Elect-F/1 - F/2
SECTION G: Bills of Quantities	Elect-G/1 - G/18

### SECTION A

TENDER EVALUATION CRITERIA

#### Note.

This criterion shall be used to evaluate the bidders proposed to carry out the specialized works who shall be domestic subcontractors to the main bidder on award of the contract.

#### **TENDER EVALUATION CRITERIA**

After tender opening, the tenders will be evaluated in 2 stages, namely:

- 1. Preliminary Evaluation;
- 2. Technical Evaluation;

Note: This criterion shall be used to evaluate sub contracts

#### **STAGE 1: PRELIMINARY EVALUATION**

This stage of evaluation shall involve examination of the mandatory requirements as set out in the Tender Advertisement Notice or Letter of Invitation to Tender and any other conditions stated in the bid document.

These conditions shall include the following:

S/No	MANDATORY REQUIREMENTS(MR)
MR1	Valid Copy of certificate of incorporation/ Registration;
MR2	Valid Current Tax Compliance Certificate from Bidding Company, and if Consortium, from each member of the consortium;
MR3	Submission of valid CR12 form showing the list of directors /shareholding (issued within the last 12 months) or National Identity Card(s) for Sole Proprietorship / Partnership;
MR4	Valid copy of NCA Registration Certificate, NCA 6 and above in Electrical installation works;
MR5	Valid copy of NCA Registration Certificate, NCA 6 and above in Generator installation works;
MR6	Valid copy of NCA Registration Certificate, NCA 6 and above in Structured cabling (Telecommunication) installation works;
MR7	Current annual contractors practicing license from NCA for works listed in items MR4,MR5 and MR6;
MR8	Copy of current License in Electrical installation works with EPRA- Class B and above;
MR9	Copy of current License in Electrical installation works with EPRA- Class A generator installation works
MR10	Copy of valid License from Communication Authority of Kenya (CA);
MR11	Copy of valid Compliance Certificate from Communication Authority of Kenya (CA);
MR12	Manufacture's authorization for active components in structured cabling works;
MR13	Domestic sub-contractors must sign and stamp the summary page of their respective specialist works on the tender document.

The tenderers who do not satisfy any of the above mandatory requirements shall be considered Non-Responsive and their tenders will not be evaluated further.

### **STAGE 2: TECHNICAL EVALUATION**

The subcontractor shall be evaluated as follows:

#### **PARAMETER**

- (i) Key personnel
- (ii) Contract Completed in the last Five (5) years
- (iii) Schedules of on-going projects
- (iv) Schedules of Contractor's equipment
- (v) Litigation History

The detailed assessment for eligibility as shown in table 1.

TABLE 1: Assessment for Eligibility

Item	Description	Remarks
	Key Personnel (Attach evidence)	
1.	Director of the firm  Holder of degree/ diploma/certificate in relevant Engineering fieldY  No relevant certificateN	
	At least 1No. degree/diploma holder of key personnel in relevant field  Has at least 1 years of relevant experienceY  Has less than 1 year of relevant experienceN	
	At least 1No certificate holder of key personnel in relevant field  Has at least 1 years of relevant experience	
	At least 2No artisan (trade test certificate in relevant field)  Artisans with at least 1 years of relevant experience	
	Contracts completed in the last five (5) years (Min of 3No. Projects) - Provide Evidence	
2.	Project of similar nature, complexity or magnitudeY Has less 3No. completed project of similar natureN	

Item	Description	Remarks
	On-going projects – Provide Evidence  Five and below Projects of similar, nature complexity and	
3.	magnitudeN Five and above Projects of similar, nature complexity and magnitudeN	
	Schedule of contractor's equipment and transport (proof or evidence of ownership/Lease)	
4.	a) Relevant Transport  Means of transport (Vehicle)	
	b) Relevant Equipment  Has relevant equipment for work being tenderedY  No relevant equipment for work being tenderedN	
5.	Litigation History	
	Duly FilledN	

#### NB

Y - Compliant

N – non -compliant

The tenderers who do not satisfy any of the above requirements shall be considered Non-Responsive and their tenders will not be evaluated further.

#### 3.1. COMPLIANCE WITH TECHNICAL SPECIFICATIONS FOR MAJOR ITEMS

Tenderers shall submit offers that comply with the requirements of the tendering documents, including the basic technical design as indicated in the Drawings and Specifications.

Tenderers shall be required;

- a) On compliance with Technical Specifications, bidders shall supply equipment/items that comply with the technical specifications set out in the bid document. In this regard, the bidders will be required to submit relevant technical brochures/catalogues with the tender document, highlighting (using a mark-pen or highlighter) the Catalogue Number/model of the proposed items. Such brochures/catalogues should indicate comprehensive relevant data of the proposed equipment/items which should include but not limited to the following:
  - (i) Standards of manufacture;
  - (ii) Performance ratings/characteristics/ features;
  - (iii) Material of manufacture;
  - (iv) Electrical power ratings; and
  - (v) All other requirements as indicated in the technical specifications of the bid.

The bid will then be analyzed, using the information in the technical brochures, to determine compliance with <u>key technical specifications</u> for the works/items as indicated in the tender document.

The tenderer shall fill in the Technical Schedule as specified in the tender document for Equipment and Items indicating the Model/Make/Manufacturer and catalogue numbers of the Items/Equipments they propose to supply.

Bidders not complying with any of the <u>key technical specifications</u> shall be considered noncompliant to the technical specifications while those meeting all the key technical specifications shall be considered compliant.

Compliance in this section shall be as shown below:

Descr	iption	COMPLIANT /
		NON-COMPLIANT
Comp	oliance with Technical Specifications	
(Note:		
Ŋ	Tender Evaluation Committee to evaluate compliance to all technical specifications (Electrical, Data, and Gen set Installation Works) as detailed in the Section C (Particular specs) of this document	
2)	Bidders who do not highlight catalogue number and model of the proposed items shall be considered non-compliant.	
3)	Non-compliance to any of the specifications shall render the whole system non-compliant	

Any bidder who is compliant shall be considered for further evaluation.

### SECTION B

**GENERAL SPECIFICATIONS** 

OF

MATERIALS AND WORKS

### PART 1. GENERAL SPECIFICATIONS OF WORKS

1.1	General
1.2	Standard of Materials
1.3	Workmanship
1.4	Procurement of Materials
1.5	Shop Drawings
1.6	Record Drawings
1.7	Regulations and Standards
1.8	Setting out Works
PART 2. GEN	NERAL SPECIFICATIONS OF ELECTRICAL WORKS
2.1	Position of Electrical Plant and Apparatus
2.2	M.C.B Distribution Panels and Consumer Units
2.3	Fused Switchgear and Isolators
2.4	Conduits and Conduit Runs
2.5	Conduit Boxes and Accessories
2.6	Labels
2.7	Earthing
2.8	Cables and Flexible Cords
2.9	Armoured PVC Insulated and Sheathed Cables
2.10	Cable Supports; Markers and Tiles
2.11	PVC Insulated Cables
2.12	Heat Resisting Cables
2.13	Flexible Cords
2.14	Cable Ends and phase Colours
2.15	Cable Insulation Colours
2.16	Sub-circuit Wiring
2.17	Space Factor
2.18	Insulation

2.19	Lighting Switches
2.20	Sockets and Switched sockets
2.21	Fused Spur Boxes
2.22	Cooker Outlets
2.23	Connectors
2.24	Lamp holders
2.25	LED Lamps
2.26	lighting Fittings Street lighting Lanterns
2.27	Position of Points and Switches
2.28	Current Operated Earth leakage circuit breaker
2.29	MV Switchboard
2.30	Steel Conduits and Steel Trunking
2 31	Testing on Site

#### PART 1. GENERAL SPECIFICATIONS OF WORKS

#### 1.1 GENERAL

This specification is to be read in conjunction with the drawings which are issued with it. Bills of quantities shall be the basis of all additions and omissions during the progress of the works.

#### 1.2 STANDARD OF MATERIALS

Where the material and equipment are specifically described and named in the Specification followed by approved equal, they are so named or described for the purpose of establishing a standard to which the sub-contractor shall adhere.

Should the Sub-contractor install any material not specified herein before receiving approval from the proper authorities, the Engineer shall direct the Sub-contractor to remove the material in question immediately. The fact that this material has been installed shall have no bearing or influence on the decision by the Engineer.

All materials condemned by the Engineer as not approved for use, are to be removed from the premises and suitable materials delivered and installed in their place at the expense of the Subcontractor. All materials required for the works shall be new and the best of the respective kind and shall be of a uniform pattern.

#### 1.3 WORKMANSHIP

The workmanship and method of installation shall conform to the best standard practice. All work shall be performed by a skilled tradesman and to the satisfaction of the Engineer. Helpers shall have qualified supervision.

Any work that does not in the opinion of the Engineer conform to the best standard practice will be removed and reinstated at the Sub-contractors expense.

Permits, Certificates or Licenses must be held by all tradesmen for the type of work; in which they are involved where such permits, certificates or licenses exist under Government legislation.

#### 1.4 PROCUREMENT OF MATERIALS

The sub-contractor is advised that no assistance can be given in the procurement or allotment of any materials or products to be used in and necessary for the construction and completion of the work.

Sub-contractors are warned that they must make their own arrangements for the supply of materials and/or products specified or required.

#### 1.5 SHOP DRAWINGS

Before manufacture or Fabrication is commenced the sub-contractor shall submit Two copies of detailed drawings of all control pillars, meter cubicles, medium voltage switchboards including their components showing all pertinent information including sizes, capacities, construction details, etc, as may be required to determine the suitability of the equipment for the approval of the Engineer.

Approval of the detailed drawings shall not relieve the sub-contractor of the full responsibility of errors or the necessity of checking the drawings himself or of furnishing the materials and equipment and performing the work required by the plans and specifications.

#### 1.6 RECORD DRAWINGS

These diagrams and drawings shall show the completed installation including sizes, runs and arrangements of the installation. The drawings shall be to scale not less than 1:50 and shall include plan views and section.

The drawings shall include all the details which may be useful in the operation, maintenance or subsequent modifications or extensions to the installation.

Three sets of diagrams and drawings shall be provided, all to the approval of the Engineer.

One coloured set of line diagrams relating to operating and maintenance instructions shall be framed and, mounted in a suitable location.

#### 1.7 REGULATIONS AND STANDARDS

All work executed by the Sub-contractor shall comply with the current edition of the "Regulations" for the Electrical Equipment of Buildings, issued by the Institution of Electrical Engineers, and with the Regulations of the Local Electricity Authority.

Where the two sets of regulations appear to conflict, they shall be clarified with the Engineers. All materials used shall comply with relevant Kenya Bureau of Standards Specification.

#### 1.8 SETTING OUT WORK

The sub-contractor at his own expenses; is to set out works and take all measurements and dimensions required for the erection of his materials on site; making any modifications in details as may be found necessary during the progress of the works, submitting any such modifications or alterations in detail to the Engineer before proceeding and must allow in his Tender for all such modifications and for the provision of any such sketches or drawings related thereto.

#### PART 2. GENERAL SPECIFICATIONS OF ELECTRICAL WORKS

#### 2.1 POSITIONS OF ELECTRICAL PLANT AND APPARATUS

The routes of cables and approximate positions of switchboards etc, as shown on the drawings shall be assumed to be correct for purpose of Tendering, but exact positions of all electrical Equipment and routes of cables must be agreed on site with the Engineer before any work is carried out.

#### 2.2 MCB DISTRIBUTION PANELS AND CONSUMER UNITS

All cases of MCB Panels and consumer units shall be constructed in heavy gauge sheet with hinged covers.

Removable undrilled gland plates shall be provided on the top and bottom of the cases. Miniature circuit breakers shall be enclosed in moulded plastic with the tripping mechanism and arc chambers separated and sealed from the cable terminals.

The operating dolly shall be tripfree with a positive movement in both make and break position. Clear indication of the position of the handle shall be incorporated.

The tripping mechanism shall be on inverse characteristic to prevent tripping in temporary overloads and shall not be affected by normal variation in ambient temperature.

A locking plate shall be provided for each size of breaker; A complete list of circuit details on typed cartridge paper glued to stiff cardboards and covered with a sheet of perspex, and held in position

with four suitable fixings, shall be fitted to the inner face of the lids of each distribution panel. The appropriate MCB ratings shall be stated on the circuit chart against each circuit in use: Ivorine labels shall be secured to the insulation barriers in such a manner as to indicate the number of the circuits shown on the circuit chart.

Insulated barriers shall be fitted between phases, and neutrals in all boards, and to shroud live parts.

Neutral cables shall be connected to the neutral bar in the same sequence as the phase cables are connected to the MCB's. This shall also apply to earth bars when installed.

#### 2.3 FUSED SWITCHGEAR AND ISOLATORS

All fused switchgear and isolators whether mounted on machinery, walls or industrial panels shall conform to the requirements of KS 04 - 226 PART: 1: 1985.

All contacts are to be fully shrouded and are to have a breaking capacity on manual operations as required by KS 04 - 182: 1980.

Fuse links for fused switches are to be of high rupturing capacity cartridge type, conforming to KS 04 – 183: 1978.

Isolators shall be load breaking/fault making isolators.

Fused switches and isolators are to have separate metal enclosures. Mechanical interlocks are to be provided between the door and main switch operating mechanism so arranged that the door may not be opened with the switch in the 'ON' position. Similarly; it shall not be possible to close the switch with the door open except that provision to defeat the mechanical interlock and close the switch with the door in the open position for test purposes. The 'ON' and 'OFF' positions of all switches and isolators shall be clearly indicated by a mechanical flag indicator or similar device. In T.P & N fused switch units, bolted neutral links are to be fitted.

#### 2.4 CONDUITS AND CONDUIT RUNS

Conduit systems are to be installed so as to allow the loop-in system of wiring:

All conduits shall be black rigid super high impact heavy gauge class 'A' PVC in accordance with KS 04 – 179: 1988 and IEE Regulations. No conduit less than 20mm in diameter shall be used anywhere in this installation.

Conduit shall be installed buried in plaster work and floor screed except when run on wooden or metal surface when they will be installed surface supported with saddles every 600mm. Conduit run in chases shall be firmly held in position by means of substantial pipe hooks driven into wooden plugs.

The Sub-contractor's attention is drawn to the necessity of keeping all conduits entirely separate from other piping services such as water and no circuit connections will be permitted between conduits and such pipes.

All conduits systems shall be arranged wherever possible to be self-draining to switch boxes and conduit outlet points for fittings:

The systems, when installed and before wiring shall be kept plugged with well fitting plugs and when short conduit pieces are used as plugs, they shall be doubled over and tied firmly together with steel wire; before wiring all conduit systems shall be carried out until the particular section of the conduit installation is complete in every respect.

The sets and bends in conduit runs are to be formed on site using appropriate size bending springs and all radii of bends must not be less than 2.5 times the outside diameter of the conduit. No solid or inspection bends, tees or elbows will be used.

Conduit connections shall either be by a demountable (screwed up) assembly or adhesive fixed and water tight by solution. The tube and fittings must be clean and free of all grease before applying the adhesive. When connections are made between the conduit and switch boxes, circular or non-screwed boxes, care shall be taken that no rough edges of conduit stick out into the boxes.

Runs between draw in boxes are not to have more than two right angle bends or their equivalent. The sub-contractor may be required to demonstrate to the Engineers that wiring in any particular run is easily withdrawable and the sub-contractor may, at no extra cost to the contract; be required to install additional draw-in boxes required. If conduit is installed in straight runs in excess of 6000mm, expansion couplings as manufactured by Egatube shall be used at intervals of 6000mm.

Where conduit runs are to be concealed in pillars and beams, the approval of the Structural Engineer, shall be obtained. The sub-contractor shall be responsible for marking the accurate position of all holes chases etc., on site, or if the Engineer so directs, shall provide the Main Contractor with dimensional drawings to enable him to mark out and form all holes and chases. Should the sub-contractor fail to inform the main contractor of any inaccuracies in this respect they shall be rectified at the sub-contractors expense.

It will be the Sub-contractors responsibility to ascertain from site, the details of reinforced concrete or structural steelwork and check from the builder's drawings the positions of walls, structural concrete and finishes. No reinforced concrete or steelwork may be drilled without first obtaining the written permission of the Structural Engineer.

The drawings provided with these specifications indicate the appropriate positions only of points and switches, and it shall be the Sub-Contractors responsibility to mark out and centre on site the accurate positions where necessary in consultation with the Architect and the Engineer. The sub-contractor alone shall be responsible for the accuracy of the final position.

#### 2.5 CONDUIT BOXES AND ACCESSORIES

All conduit outlets and junction boxes are to be either malleable iron and of standard circular pattern of the appropriate type to suit saddles being used or super high impact PVC manufactured to KS 04 – 179: 1983.

Small circular pattern boxes are to be used with conduits up to and including 25mm outside diameter. Rectangular pattern adaptable boxes are to be used for conduits of 32mm outside diameter and larger. For drawing in of cables in exposed runs of conduit, standard pattern through boxes are to be used:

Boxes are to be not less than 50mm deep and of such dimensions as will enable the largest appropriate number of cables for the conduit sizes to be drawn in without excessive bending.

Outlet boxes for lighting fittings are to be of the loop-in type where conduit installation is concealed and the sub-contractor shall allow one such box per fitting, except where fluorescent fittings are specified when two such boxes per fitting shall be fitted flush with ceiling and if necessary fitted with break joint rings. Pattresses shall be fitted where required to outlets on surface conduit runs.

Adaptable boxes are to of PVC or mild steel (of not less than 12swg) and black enamelled or galvanised finish according to location. They shall be of square or oblong shape location. They shall be of square or oblong shape complete with lids secured by four 2 BA brass roundhead screws; No adaptable box shall be less than 75mm x 75mm x 50mm or larger than 300mm x 300mm x 75mm

and shall be adequate in depth in relation to the size of conduit entering it. Conduits shall only enter boxes by means of conduit bushes.

#### 2.6 LABELS

Labels fitted to switches and fuse boards; -

- (i) Shall be Ivorine engraved black on white.
- (ii) Shall be secured by R.H brass screws of same manufacturing throughout.
- (iii) Shall be indicated on switches:
  - a) Reference number of switches
  - **b)** Special current rating
  - c) Item of equipment controlled
- (iv) Shall indicate on MCB panels
  - **d)** Reference number
  - e) Type of board, i.e;, lighting, sockets, etc,.
  - f) Size of cable supplying panel
  - g) where to isolate feeder cable
- (v) Shall be generally not less than  $75 \text{mm} \times 50 \text{mm}$ .

#### 2.7 EARTHING

The earthing of the installation shall comply with the following requirements;-

- (i) It shall be carried out in accordance with the appropriate sections of the current edition of the Regulations, for the Electrical Equipment of Buildings issued by Institute of Electrical Engineers of Great Britain.
- (ii) At all main distribution panels and main service positions a 25mm x 3mm minimum cross-sectional area Copper tape shall be provided and all equipment including the lead sheath and armouring of cables, distribution boards and metal frames shall be bonded thereto.
- (iii) The earth tape in Sub-clause (ii) shall be connected by means of a copper tape or cable of suitable cross-sectional area to an earth electrode which shall be a copper earth rod (see later sub-clause).
- (iv) All tapes to be soft high conductivity copper, untinned except where otherwise specified and where run underground on or through walls, floors, etc., it shall be served with corrosion resisting tape or coated with corrosion compound and braided
- (v) Where the earth electrode is located outside the building a removable test link shall be provided inside the building as near as possible to the point of entry to the tape, for isolating the earth electrode for testing purposes.
- (vi) Earthing of sub-main equipment shall be deemed to be satisfactory where the sub-main cables are M.I.C.S. or conduit with separate earth wire, and installation is carried out in accordance with the figures stated in the current edition of the I.E.E Regulations.
- (vii) Where an earth rod is specified (see Sub-clause (iii) it shall be proprietary manufacture, solid hand drawn copper of 15mm diameter driven into the ground to a minimum depth of 3.6M. It shall be made up to 1.2m sections with internal screw and socket joints and fitted with hardened steel tip and driving cap.

- (viii) Earth plates will not be permitted
- (ix) Where an earth rod is used the earth resistance shall be tested in the manner described in the current edition of the IEE Regulations, by the Sub-Contractor in the presence of the Engineer and the Sub-Contractor shall be responsible for the supply of all test equipment.
- (x) Where copper tape is fixed to the building structure it shall be by means of purpose made non-ferrous saddles which space the conductor away from the structure a minimum distance of 20mm. Fixings, shall be made using purpose made plugs; No fixings requiring holes to be drilled through the tape will be accepted.
- (xi) Joints in copper tape shall be tinned before assembly riveted with a minimum of two copper rivets and seated solid.
- (xii) Where holes are drilled in the earth tape for connection to items of equipment the effective cross sectional area must not be less than required to comply with the IEE regulations.
- (xiii) Bolts, nuts and washers for any fixing to the earth tape must be of non-ferrous material.
- (xiv) Attention is drawn to the need for the earthing metal parts of lighting fittings and for bonding ball joint suspension in lighting fittings.

#### 2.8 CABLES AND FLEXIBLE CORDS

All cables used in this Sub-Contract shall be manufactured in accordance with the current appropriate Kenya standard Specification which are as follows: -

P.V.C. Insulated Cables and Flexible Cords --- Ks 04-192:1988

P.V.C Insulated Armoured Cables --- Ks 04-194:1990

Armouring of Electric cables --- Ks 04-290:1987

The successful Sub-Contractor will, at the Engineers discretion be required to submit samples of cables for the Engineers approval; the Engineer reserves the right to call for the cables of an alternative manufacture without any extra cost being incurred.

P.V.C. insulated cables shall be 500/1000 volt grade. No cables smaller than 1.5mm<sup>2</sup> shall be used unless otherwise specified. The installation and the finish of cables shall be as detailed in later clauses. The colour of cables shall conform to the details stated in the "Cable Braid and insulation Colours" Clause.

#### 2.9 ARMOURED P.V.C. INSULATED AND SHEATHED CABLES:

Shall be 600/1000-volt grade manufactured to Ks 04-194:1988 and Ks 04-187/188 with copper stranded conductors.

The wire armour of the cable shall be used wholly as an earth continuity conductor and the resistance of the wire armour shall have a resistance not more than twice of the largest current carrying conductor of the cable.

P.V.C./S.W.A./P.V.C. cables shall be terminated using "Telecom" "B" type or approved equal or approved equal glands and a P.V.C. tapered sleeve shall be provided to shroud each gland.

#### 2.10 CABLE SUPPORTS, MARKERS AND TILES

All PVC/SWA/PVC cables run inside the building shall be fixed in rising ducts or on ceilings by means of die cast cable hooks or clamps, of appropriate size to suit cables, fixed by studs and back nuts to their channel sections.

Alternatively, fixing shall be by BICC claw type cleating system with die-cast cleats and galvanized mild steel back straps or similar approved equal method. For one or two cables run together the cleats shall be fixed a special channel section supports or backstraps described above which shall in turn be secured to walls or ceilings of ducts by rawbolts.

In excessively damp or corrosive atmospheric conditions special finishes may be required and the Sub-contractor shall apply to the Engineer for further instructions before ordering cleats and channels for such areas.

The above type of hooks and clamps and channels or cleats and blackstraps shall also be used for securing cables in vertical ducts.

Cables supports shall be fixed at 600mm maximum intervals, the supports being supplied and erected under this Sub-contract. Saddles shall not be used for supporting cables nor any other type of fixing other than one of the two methods described above or other system which has received prior approval of the Engineer;

Cables are to be kept clear of all pipe work and the Sub-contractor shall work in close liaison with other services Sub-contractors.

The Sub-Contractor shall include for the provision of fixing of approved type coloured slip on cables end markers to indicate permanently the correct phase and neutral colours on all ends.

Provision shall be made for supplying and fixing approved non-corrosive metal cable markers to be attached to the outside of all PVC/SWA/PVC cables at 15mm intervals indicating cable size and distinction.

Where PVC/SWA/PVC cables are outside the building they shall be laid underground 750mm deep with protecting concrete interlocking cover tiles laid over which shall be provided and laid under this Sub-contract.

All necessary excavations and reinstatement of ground including sanding or trenches will be carried out by the Sub-Contractor, unless otherwise stated.

#### 2.11 PVC INSULATED CABLES

Shall be of non-braided type as CMA reference 6491  $\times$  600/1000/1000 volt grade cables, or equal approved.

PVC cables shall conform to the details of the "Cables and Flexible cords" and "Cable Braid and Insulation Colours" clauses.

#### 2.12 HEAT RESISTING CABLES

Final connections to cookers, water heaters, etc., shall be made using butyl rubber insulated cable as CMA reference 610 butyl (Single core 600/1000 Volt).

This type of cable shall be used in all instances where a temperature exceeding 100°F, but not exceeding 150°F is likely to be experienced. Final connections to all lighting fittings (and other equipment where a temperature in excess of 150°c likely to be experienced) shall be made using silicon rubber insulated cable or equal and approved.

#### 2.13 FLEXIBLE CORDS

Shall be in accordance with the "Cable and Flexible Cords" clause. No cord shall be less than 24/0.2mm in size unless otherwise specified.

Circular white twin TRS flex shall be used for plain pendant fittings up to 100 watts. For all other types of lighting fittings the flexible cable shall be silicone rubber insulated.

No polythene insulated flexible cable shall be used in any lighting fitting or other appliance (see "Heat Resisting Cables" Clause 30).

#### 2.14 CABLE ENDS AND PHASE COLOURS

All cable ends connected up in switchgear, MCB panels etc;, shall have the insulation carefully cut back and the ends sealed with Hellerman rubber slip on cable end markers.

The markers shall be of appropriate phase colour for switch and all other live feeds to the details of the "Cable Insulation Colours" clause. Black cable with black end markers shall only be used for neutral cables.

#### 2.15 CABLE INSULATION COLOURS

Unless otherwise stated in later clauses the insulation colours shall be in accordance with the following table.

Where other systems are installed the cable colours shall be in accordance with the details stated in the appropriate clause.

<u>SYSTEM</u>		INSULATION COLOUR	CABLE END
			<u>MARKER</u>
1) <b>M</b> a	in and Sub-Main		
a)	Phase	Red	Red
b)	Neutral	Black	Black
2) <b>Sub</b>	o-Circuits Single Phase		
a)	Phase	Red	Red
b)	Neutral	Black	Black

### 2.16 SUB-CIRCUIT WIRING

For all lighting and sockets wiring shall be carried out in the "looping in" system and there shall be no joints whatsoever. No lighting circuits shall comprise more than 20 points when protected by 10A MCB. Cables with different cross-section area of copper shall not be used in combination.

Lighting circuits P.V.C. cable.

(i) 1.5mm<sup>2</sup> for all lighting circuits indicated on the drawing.

Power circuits P.V.C cable (minimum sizes).

- (i) 2.5mm<sup>2</sup> for one, two or three 5Amp sockets wired in parallel.
- (ii) 2.5mm<sup>2</sup> for one 15Amp socket.
- (iii) 2.5mm² for maximum of ten switched 13 Amp sockets wired from 30 Amp MCB.

The wiring sizes for lighting circuits and sockets are shown on the drawings. In such cases, the sizes shown on the drawings shall prevail over the sizes specified.

Wiring sizes for other appliances shall be shown on the drawing or specified in later clauses of this specification.

#### 2.17 SPACE FACTOR

The maximum number of cables that may be accommodated in a given size of conduit or trunking or duct is not to exceed the number in Tables B.5 and B.6 or as stated in Regulation B.91, B.117 and B.118 of the I.E.E Regulations whichever is appropriate.

#### 2.18 INSULATION

The insulation resistance to earth and between poles of the whole wiring system, fittings and lumps, shall not be less than the requirements of the latest edition of the I.E.E Regulations. Complete tests shall be made on all circuits by the Sub-contractor before the installations are handed over.

A report of all tests shall be furnished by the Sub-Contractor to the Engineer. The Engineer will then check test with his own instruments if necessary.

### 2.19 LIGHTING SWITCHES

These shall be mounted flush with the walls, shall be contained in steel or alloy boxes and shall be of the gangs' ratings and type shown in the drawings. They shall be as manufactured by M.K. Electrical Ltd., or other equal and approved to KS 04 - 247: 1988

#### 2.20 SOCKETS AND SWITCHED SOCKETS

These shall be flush pattern in steel/pvc box and shall be of the gangs and type specified in the drawings.

They shall be 13- Amp, 3-pin, shuttered, switched and as manufactured by "M.K. Electrical Co. Ltd.", or other approved equal to KS 04 – 246: 1987

#### 2.21 FUSED SPUR BOXES

These shall be flush, D.P switched as in steel/pvc box and of type and make specified in the drawings complete with pilot light and as manufactured by "M. K. Electrical Company Ltd", or other approved equal. KS 04 - 247: 1988

#### 2.22 COOKER OUTLETS

These shall be flush mounted with 13-A switched socket outlet and neon indicator Lamps.

The cooker control units shall be as manufactured by "M.K. Electrical Company Ltd", or other approved equal KS 04 - 247: 1988

#### 2.23 CONNECTORS

Shall be specified in the drawings and appropriate rating. These shall be fitted at all conduit box lighting point outlets for jointing of looped P.V.C cables with flexible cables of specified quality.

#### 2.24 LAMPHOLDERS

Shall be of extra heavy H.O skirted and shall be provided for every specified lighting fitting and shall be B.C;, E.S;, or G.E.S as required. All E.S. and G.E.S. holders shall be heavy brass type (except for plain pendants where the reinforced bakelite type shall be used). The screwed cap of the E.S and G.E.S. holders shall be connected to the neutral.

Where lampholders are supported by flexible cable, the holders shall have "cord grip" arrangements and in the case of metal shades earthing screws shall be provided on each of the holders.

The Sub-Contractor must order the appropriate type of holder when ordering lighting fittings, to ensure that the correct types of holders are provided irrespective of the type normally supplied by the manufacturers.

#### 2.25 **LAMPS**

All lamps shall be suitable for normal stated supply voltage and the number and sizes of lamps detailed on the drawings shall be supplied and fixed. The Sub-Contractor must verify the actual supply voltage with the supply authority before ordering the lamps.

Tungsten filament lamps shall be manufactured in accordance with KS 04 - 112:1978 for general service lamps and KS 04 - 307:1985 for lamps other than general services. Tubular fluorescent lamps shall comply with KS 04 - 464:1982

Pearl lamps shall be used in all fittings unless otherwise specified.

#### 2.26 LIGHTING FITTINGS AND STREET LIGHTING LANTERNS

This Sub-Contract shall include for the provision, handling charges, taking the delivery, safe storage, wiring (including internal wiring) assembling and erecting of all lighting fittings shown on the drawings.

All fittings and pendants shall be fixed to the conduit boxes with brass R/H screws. These to be in line with metal finish of fittings. The lighting fittings are detailed for the purpose of establishing a high standard of finish and under no circumstances will substitute fittings be permitted.

In case of rectangular shaped ceiling fittings, the extreme ends of the fittings shall be secured to suitable support in addition to the central conduit box fittings. Supports shall be provided and fixed by the Sub-Contractor.

The whole of the metal work of each lighting fittings shall be effectively bonded to earth. In the case of ball and/or knuckle joints short lengths of flexible cable shall be provided, bonded to the metal work on either side of the joints. If the above provisions are not made by the manufacturers -, the Sub-contractor shall include cost of additional work necessary in his tender. See "Flexible Cords" clause for details of internal wiring of lighting fittings.

Minimum size of internal wiring shall be 20/0.20mm (23/0067). Each lighting fitting shall be provided with number type and size of lamps as detailed on the drawings. It is to be noted that some fittings are suspended as shown on the drawings.

Where two or more points are shown adjacent to each other on the drawings, e.g socket outlet and telephone outlet, they shall be lined up vertically or horizontally on the centre lines of the units concerned.

Normally, the units shall be lined up on vertical centre lines, but where it is necessary to mount units at low level they shall be lined up horizontally.

#### 2.27 POSITIONS OF POINTS AND SWITCHES

Although the approximate positions of all points are shown on the drawings, enquiry shall be made as to the exact positions of all M.C.B panels, lighting points, socket outlets etc, before work is actually commenced. The Sub-contractor must approach the Architect with regard to the final layout of all lights on the ceiling and walls.

The Sub-contractor must consult with the Engineer in liaison with the Clerk of Works, or the General Foreman on site regarding the positions of all points before fixing any conduit etc. The Sub-Contractor shall be responsible for all alterations made necessary by the non-compliance with the clause.

### 2.28 CURRENT OPERATED EARTH LEAKAGE CIRCUIT BREAKER

Current operated earth leakage circuit breaker shall conform to B.S.S. 4293:68 rated at 240 volts D.P. 50 cycles A.C. Mains.

The breaker shall be provided with test switch and fitted in weather proof enclosure for surface mounting. The rated load current and earth fault operating current shall be as specified in the drawings. These shall be as manufactured by Crabtree, Siemens or other equal and approved. When switches are arranged in their formation all necessary horizontal and vertical barriers shall be provided to ensure segregation from adjacent units. Means of locking the switch in the "OFF"

# 2.29 M.V. SWITCHBOARD AND SWITCHGEAR

position shall be provided.

The switchboard shall be manufactured in accordance with KS04-226 which co-ordinates the requirements for electrical power switchgear and associated apparatus. It is not intended that this K.S. should cover the requirements for specified apparatus for which separate Kenyan Standard exist. All equipment and material used in the switchboard shall be in accordance with the appropriate Kenya Standard.

The switchboard shall comprise the equipment shown on the drawings together with all current transformers, auxiliary fuses, labels, small wiring and interconnections necessary for the satisfactory operation of the switchboard.

The Switchboard shall be of the flush fronted, enclosed, metal clad type with full front or rear access as called for in the particular specifications, suitable for indoor use, sectionalized as necessary to facilitate transport and erection. The maximum height of the switchboard is to be approximately 2.0 metres. A suitable connection chamber containing all field terminals shall be provided at the top or bottom of the switchboard as appropriate.

Before manufacture, the Sub-Contractor shall submit to the consulting Engineer for approval of detailed drawings showing the layout, construction and connection of the switchboard.

All bus-bars and bus-bar connections shall consist of high conductivity copper and be provided in accordance with KS 04-226: 1985. The bus-bars shall be clearly marked with the appropriate phase and neutral colours which should be red, yellow, blue for the phases and black for neutral. The busbars shall be so arranged in the switchboard that the extensions to the left and right may be made in the future with ease should the need arise.

Small wiring, which will be neatly arranged and cleated, shall be executed in accordance with B.S. 158 and the insulation of the wiring shall be coloured according to the phase or neutral connection. Switches and fuse switches, shall be in strict accordance with KSO4-183:1978 Class 2 switches. Means of locking the switch in the "OFF" position shall be provided.

All fuse switches shall comply with KS04-183:1978, PARTS 2 and 3 a fault rating at least equal to the fault rating of the switchboard in which they are installed. Cartridge fuse links to KS 04-183:1978 category A.C. 46, class Q1 and fusing factor not exceeding 1.5 shall be supplied with each fused switch.

Mounting arrangements shall be such that individual complete fuse switches may be disconnected and withdrawn when necessary without extensive dismantling work.

When switches are arranged in their formation all necessary horizontal and vertical barriers shall be provided to ensure segregation from adjacent units. Means of locking the switch in the "OFF" position shall be provided.

#### 2.30 STEEL CONDUITS AND STEEL TRUNKING

Conduits shall be of heavy gauge class "B" welded to Standard specification KS 04-180:1985. In no case will conduit smaller than 20mm diameter be used on the works. Conduits installed within buildings shall be black enamelled finish except where specified otherwise. Where installed externally or in damp conditions they shall be galvanised. Conduit fittings, accessories or equipment used in conjunction with galvanised conduits shall also be galvanised or otherwise as approved by the service engineer.

Metal trunking shall be fabricated from mild steel of not less than 18 swg. All sections of trunking shall be rigidly fixed together and attached to the framework or fabric or the building at intervals of not less than 1.2m. Joint trunking shall not overhang fixing points by more than 0.5m.

All trunking shall be made electrically continuous by means of 25 x 3mm copper links across each joint and where the trunking is galvanised, the links shall be made by galvanised flat iron strips.

All trunking fittings (i.e. Bends, tees, etc) shall leave the main through completely clear of obstructions and continuously open except through walls and floors at which points suitable fire resisting barriers shall be provided as may be necessary. The inner edge of bends and tees shall be chamfered where cables larger than 35mm<sup>2</sup> are employed.

Where trunking passes through ceilings and walls the cover shall be solidly fixed to 150mm either side of ceilings and floors and 50mm either side of walls.

Screws and bolts securing covers to trunking or sections of covers together shall be arranged so that damage to cables cannot occur either when fixing covers or when installing cables in the trough.

Where trunking is used to connect switchgear of fuseboards, such connections shall be made by trunking fittings manufactured for this purpose and not by multiple conduit couplings.

Where vertical sections of trunking are used which exceed 4.5m in length, staggered tie off points shall be provided at 4.5m intervals to support the weight of cables.

Unless otherwise stated, all trunking systems shall be painted as for conduit.

Where a wiring system incorporates galvanised conduit and trunking, the trunking shall be deemed to be galvanised unless specified otherwise.

The number of cables to be installed in trunking shall be such as to permit easy drawing in without damage to the cables, and shall in no circumstances be such that a space factor of 45% is exceeded.

Conduit and trunking shall be mechanically and electrically continuous. Conduit shall be tightly screwed between the various lengths so that they butt at the socketed joints. The internal edges of conduit and all fittings shall be smooth, free from burrs and other defects.

Oil and any other insulating substance shall be removed from the screw threads; where conduits terminate in fuse-gear, distribution boards, adaptable boxes, non-spouted switchboxes, etc., they shall, unless otherwise stated, be connected thereto by means of smooth bore male brass bushes, compression washers and sockets. All exposed threads and abrasions shall be painted using an oil paint for black enameled tubing and galvanizing paint for galvanised tubing immediately after the conduits are erected. All bends and sets shall be made cold without altering the section of the conduit.

The inner radius of the bed shall not be less than four (4) times the outside diameter of the conduit. Not more than two right angle bends will be permitted without the inter-position of a draw-in-box. Where straight runs of conduit are installed, draw-in-boxes shall be provided at distances not exceeding 15mm. No tees, elbows, sleeves, either of inspection or solid type, will be permitted.

Conduit shall be swabbed out prior to drawing in cables, and they shall be laid so as to drain of all condensed moisture without injury to end connections.

Conduits and trunking shall be run at least 150mm clear of hot water and steam pipes, and at least 75mm clear of cold water and other services unless otherwise approved by the services engineer.

All boxes shall conform to KS 04 - 668: 1986, to be of malleable iron, and black enamelled or galvanised according to the type of conduit specified. All accessory boxes shall have threaded brass inserts.

Box lids where required shall be heavy gauge metal, secured by means of zinc plated or cadmium plated steel screws.

All adaptable boxes and lids of the same size shall be interchangeable.

Boxes used on surface work are to be tapped or drilled to line up with the conduit fixed in distance type saddles allowing clearance between the conduit and wall without the need for setting the conduit.

Where used in conjunction with mineral insulated copper sheathed cable, galvanized boxes shall be used and painted after erection.

Draw-in boxes in the floors are generally to be avoided but where they are essential they must be grouped in positions approved by the services engineer and covered and by the suitable floor traps, with non-ferrous trays and covers.

The floor trap covers are to be recessed and filled in with a material to match the floor surface.

The Sub-contractor must take full responsibility for the filling in of all covers, but the filling in material will be supplied and the filling carried out by the main building contractor.

Where buried in the ground outside the building the whole of the buried conduit is to be painted with two coats of approved bitumastic composition before covering up.

Where run on the surface, unpainted fittings and joints shall be painted with two coats of oil bound enamel applied to rust and grease free metalwork.

#### 2.31 TESTING ON SITE

The Sub-contractor shall conduct during and at the completion of the installation and, if required, again at the expiration of the maintenance period, tests in accordance with the relevant section of the

current edition of the Regulations for the electrical equipment of buildings issued by the I.E.E of Great Britain, the Government Electrical Specification and the Electric Supply Company's By-Laws.

- (a) Tests shall be carried out to prove that all single pole switches are installed in the 'live' conductor.
- (b) Tests shall be carried out to prove that all socket outlets and switched socket outlets are connected to the 'live' conductor in the terminal marked as such, and that each earth pin is effectively bonded to the earth continuity system. Tests shall be carried out to verify the continuity of all conductors of each 'ring' circuit.
- (c) Phase tests shall be carried out on completion of the installation to ensure that correct phase sequence is maintained throughout the installation. Triplicate copies of the results of the above tests shall be provided within 14 days of the witnessed tests and the Sub-contractor will be required to issue to the service engineer the requisite certificate upon completion as required by the regulations referred to above.
- (d) Any faults, defects or omissions or faulty workmanship, incorrectly positioned or installed parts of the installation made apparently by such inspections or tests shall be rectified by the Subcontractor at his own expense.
- (e) The Sub-contractor shall provide accurate instruments and apparatus and all labour required to carry out the above tests. The instruments and apparatus shall be made available to the services engineer to enable him to carry out such tests as he may require.
- (f) The Sub-contractor shall generally attend on other contractors employed on the project and carry out such electrical tests as may be necessary.
- (g) The Sub-contractor shall test to the services engineer's approval and as specified elsewhere in this specification or in standards and regulations already referred to, all equipment, plant and apparatus forming part of the works and before connecting to any power or other supply and setting to work.
- (h) Where such equipment, etc., forms part of or is connected to a system whether primarily or of an electrical nature or otherwise (e.g. air conditioning system) the Sub-contractor shall attend on and assist in balancing, regulating testing and commissioning, or if primarily an electrical or other system forming part of works, shall balance, regulate, test and commission the system to the service engineer's approval.

# APPENDIX TO GENERAL SPECIFICATIONS OF MATERIALS AND WORKS

The electrical sub-contractor shall comply with the following:-

- 1. Government Electrical Specifications No. 1 and No. 2.
- 2. All requirements of Kenya Power Company Limited

# SECTION C

PARTICULAR SPECIFICATIONS

OF

MATERIALS AND WORKS

ITEM	CONTENTS
1.1	LOCATION OF SITE
1.2	EXTENT OF WORKS
1.3	REGULATION AND STANDARDS
1.4	ELECTRICAL REQUIREMENTS
1.5	MANDATORY REQUIREMENTS
1.6	PART A – ELECTRICAL INSTALLATION WORKS
1.7	PART B - STRUCTURED CABLING INSTALLATION WORKS
1.8	PART C - GENERATOR SET INSTALLATION WORKS

# PARTICULAR AND TECHNICAL SPECIFICATIONS FOR ELECTRICAL, STRUCTURED CABLING, CCTV AND STANDBY GENERATOR INSTALLATION.

#### PART A – ELECTRICAL INSTALLATION WORKS

#### 1. Location of site

The site is located in Malindi - Kilifi County

### 2. SCOPE OF WORKS

The works to be carried out under this sub-contract comprise supply, installation, testing and commissioning of the following: -

#### a) Electrical Works

This shall include Conduiting, Cabling, Trunking, fittings and accessories.

#### b) Structured cabling works

This shall include cabling, fittings and telephone/data outlet plates.

#### c) Structured cabling works

This shall include cabling, fittings and CCTV outlet plates

#### d) Generator Installation works

This shall include Diesel Engine, ATS, Auxiliary fuel tank and cabling.

#### 3. MATERIALS FOR THE WORKS

Materials shall be as specified in Section C and in the Bills of Quantities of this document which shall be read in conjunction with contract drawings. Alternative materials shall be accepted only after approval by the Project Manager.

#### 4. Extent of The Works

The works to be carried out include the supply, delivery, installation, testing, commissioning and leaving in servicing condition the Electrical, Structured Cabling and Solar systems in the proposed Site as herein described in this specification. The works shall include, but not limited to the supply and installation of the following:

- Electrical cabling and fittings;
- Structured Cabling;
- > CCTV; and
- Gen Set System

## 5. Regulation and Standard

The works shall comply with the provisions of the following as necessary and relevant:

- > ISO/IEC, CCK, ATM CENELEC 11801
- > ANSI/EIA/TIA 56
- > Latest Edition of IEE Regulation
- Kenya Bureau of Standards (KEBS)
- Institution of Electrical Engineers (I.E.E) Wiring Regulations
- Current recommendation of CCITT and CC1R
- Electric Power Act and Rules made there under.

### 6. ELECTRICAL REQUIREMENTS

The equipment to be supplied shall be capable of being operated from 240V AC 50Hz power supply.

# 7. MANDATORY REQUIREMENTS

- **A.** All equipment and materials used shall be standard components that are regularly manufactured and used in the manufacturer's system.
- **B.** All systems and components shall have been thoroughly tested and proven in actual use.
- **C.** All systems and components shall be provided with the availability of a, 24-hour technical assistance program (TAP) from the manufacturer. The TAP shall allow for immediate technical assistance for either the dealer/installer or the end user at no charge.
- **D.** All systems and components shall be provided with a one-day turn around repair express and 24-hour parts replacement. The repair and parts express shall be guaranteed by the manufacturer on warranty and non-warranty items.
- **E.** The supplier shall be the manufacturer, or the manufacturer appointed agent (proof to be submitted).
- **F.** The Offered system has been installed and commissioned by the supplier in other locations.

# PART A: PARTICULAR SPECIFICATIONS FOR ELECTRICAL INSTALLATION WORKS

# MINIMUM TECHNICAL SPECIFICATIONS FOR LED LAMPS/ LIGHTING FITTINGS

LED TUBES, PA	LED TUBES, PANELS & BULBS LIGHT FITTING			
TECHNICAL SF	TECHNICAL SPECIFICATIONS			
IEC Compliant		ı		
Item	Minimum Specifications	Proposed solution		
Brand	State the brand, model and attach Technical Brochure (Mandatory)			
Operating	➤ Voltage range: 130-300 V ac			
	Frequency range: 50-60Hz			
	➤ Power factor ≥ 0.9 lagging			
	Total Harmonic Distortion (THD)<15%			
	<ul> <li>Ambient temperature range -10 to +35</li> <li>Operating</li> </ul>			
	Colour Consistency ≤ 5SDCM			
Performance	<ul> <li>System efficacy ≥= 100lm/W</li> <li>Lamp colour temperature: 4000K - 6500K</li> <li>Colour Rendering Index &gt;=80</li> </ul>			
	Median useful life >= 30000 h			
Standards Compliance	CB/EMC/CE			
	Driver/power unit/transformer - PSU-E			
General	<ul> <li>Optical cover/lens type - Polystyrene bowl/cover prismatic</li> </ul>			
	<ul><li>Protection class IEC - Safety class II (II)</li></ul>			

### PART B: PARTICULAR SPECIFICATIONS FOR STRUCTURED CABLING WORKS

#### 1. DESCRIPTION OF THE PROJECT

The works to be carried out comprise the following;

- i) Proposed supply, installation, testing and commissioning of a structured cabling system to cater for computer data points and telephone points.
- ii) Configure and set up the structured cabling system to be used on LAN,
- iii) Produce test result, warranty certification, reports and as installed drawings. The Network will be capable of supporting approximately 150 data/voice points.
- **iv)** Supply, install telephone cables to interconnect the data cabinets to the IP-PBX to be located in the Server Room. The works shall include inter-wiring, programming and activating all voice points.

#### 2. REGULATIONS

The contractor shall, in execution and completion of the works in the detailed design for which he is responsible, comply with the provisions of the following as necessary and relevant;

- a) ISO/IEC, CCK, ATM CENELEC 11801
- b) ANSI/EIA/TIA 56
- c) Latest Edition of IEE Regulation
- d) Kenya Bureau of Standards
- e) Electric Power Act and Rules made there under.

#### 3. WORKING DRAWINGS

The Contractor shall submit to the Project Manager working drawings for the proposed system for approval. The drawings will show the locations of and identifiers for all cable routing and terminations, telecommunication outlets/connectors. Location of core switch and Edge switches.

# 1. NETWORK CABINETS

DATA CABINE	DATA CABINET AND ACCESSORIES				
RACKS TECHN	RACKS TECHNICAL SPECIFICATIONS				
Standards: Cor	mply with ANSI/EIA-310-D, CEA 310E, IEC60297-3				
ltem	Minimum Specifications	Proposed Solution			
Brand	State the brand, model and attach Technical Brochure (Mandatory)				
Product type	Ventilated rack with fans where applicable				
Construction	Detachable composite structure				
	<ul> <li>Material: SPCC quality cold rolled steel</li> </ul>				
	<ul> <li>Thickness: Square hole strips 2.0mm, others 1.2mm</li> </ul>				
Power	Pre-wired 240V AC conditioned grounded power circuit				
	<ul> <li>Supplied with Earth Bond Kit and Cage nuts</li> </ul>				
Warranty	Comprehensive Manufacturer's Warranty (Attach Manufacturer's Warranty Statement) Minimum 3 Years				

# 2. CABLES

i) HORIZONTAL CABLING & PATCH CORDS				
	Category 6A UTP 4-Pair Cable			
ltem	Minimum specifications	Proposed Solution		
Brand	State the brand, model and attach Technical Brochure (Mandatory)			
Construction	<ul><li>UTP</li><li>Solid (non-tinned) copper</li><li>Centre Isolation Member</li></ul>			
Jacket	8.5mm with Sequential meter markings			
Warranty	End-to-End Manufacturer's Warranty on Cabling System ( <i>Attach Manufacturer's</i> <i>Warranty Statement</i> ) Minimum 15 Years Warranty			

ii) CAT 6A PATCH PANELS			
ltem	Minimum specifications	Proposed Solution	
Brand	State the brand, model and attach Technical Brochure (Mandatory)		
Industry Compliance	STANDARDS COMPLIANCE  • IEEE 802.3af (PoE)  • IEEE 802.3at (PoE+)  • ANSI/TIA-1096-A		
Warranty	End-to-End Manufacturer's Warranty on Cabling System ( <i>Attach Manufacturer's Warranty Statement</i> ) Minimum 15Years		

# iii) FACE PLATES - COMPLETE WITH TWIN SCREENED MAX MODULES

Item	Minimum Specifications	Proposed Solution
Brand	State the brand, model and attach Technical Brochure (Mandatory)	
Construction	Complete with Twin MAX RJ45 Modules	
	Double gang faceplates for each designated work area point.	
	UV resistant, high impact plastic	
Wiring	T568A and T568B	
Face Plate Characteristics	<ul> <li>Twin</li> <li>Label Covers- Faceplates include pressure-release designation label covers for quick, tool-less removal</li> <li>With icon/label provision</li> <li>With doors/shutters</li> <li>White</li> </ul>	
Module Characteristics	<ul><li>1000/100/10Gbs</li><li>Backward compatible</li></ul>	
Standards	<ul> <li>ISO/IEC 11801: 2002 2<sup>nd</sup> Edition (Category 6)</li> <li>UL CMX</li> <li>UL CMP and CSA FT6</li> </ul>	
Warranty	End-to-End Manufacturer's Warranty on Cabling System ( <i>Attach Manufacturer's</i> <i>Warranty Statement</i> ) Minimum 15 Years	

# 3. FIBRE

# i) BACKBONE MULTIMODE FIBRE OPTIC CABLE

ltem	Minimum Specifications	Proposed Solution
Brand	tate the brand, model and attach Technical Brochure (Mandatory)	
Construction	Steel Tape armoured with Glass Yarn	
Armour	Corrugated Steel Tape Armour	
Cable characteristics	<ul> <li>Support for 10GBASE-T</li> <li>Low Density Polyethylene Sheath</li> <li>Gel Filled Loose Buffer Tube</li> <li>Level 1 Rodent Protection</li> <li>Crash(N) at least 2500</li> <li>Torsion (Turns/M) not more than 5</li> <li>Multimode</li> </ul>	
Warranty	End-to-End Manufacturer's Warranty on Cabling System(Attach Manufacturer's Warranty Statement) Minimum 15 Years	

# ii) BACKBONE FIBRE CABLING INTERCONNECT

.,			
	Rack Mount Interconnect Center (RIC)		
ltem	Minimum Specifications	Proposed Solution	
Brand	State the brand, model and attach Technical Brochure (Mandatory)		
Construction	Spring loaded quick-release hinges		
	Include laser-printable labels, cable ties, rack mounting hardware and pre-installed fiber management clips		
Industry Compliance	IEEE802.3ae, EMC/EMI Specifications		
Warranty	End-to-End Manufacturer's Warranty on Cabling System (Attach Manufacturer's Warranty Statement) Minimum 15 Years		

# iii) BACKBONE FIBRE CONNECT PANELS

	Fibre connect panels	
Item	Minimum Specifications	Proposed Solution
Brand	State the brand, model and attach Technical Brochure (Mandatory)	
Construction	<ul> <li>Lanced Tabs</li> <li>Front Fiber Clips</li> <li>Label Holder</li> <li>Rear Fiber Clips</li> </ul>	

Industry Compliance	Meets or exceeds IEEE802.3ae standard	
	EMC/EMI Specifications	
	End-to-End Manufacturer's Warranty on	
Warranty	Cabling System (Attach Manufacturer's	
	Warranty Statement)	
	Minimum 15 Years	

# iv) BACKBONE DISTRIBUTION FIBRE PATCH CORDS

Item	Minimum Specifications	Proposed Solution
Brand	State the brand, model and attach Technical Brochure (Mandatory)	
Construction	Precision cable assembly	
Features	<ul> <li>Easy Identification- Connectors color coded per ANSI/TIA/EIA-568-B.3</li> <li>Dust Caps- Dust caps included to protect polished ferrule from dirt and damage</li> <li>Polarity Connection- LC Duplexing clip for polarity correction</li> </ul>	
Warranty	End-to-End Manufacturer's Warranty on Cabling System ( <i>Attach Manufacturer's Warranty Statement</i> ) Minimum 15 Years	

# 4. ACTIVE DEVICES

# i) SWITCH

ltem	Minimum Specifications	Proposed solution
Brand	State the brand, model and attach Technical Brochure (Mandatory).  Item supplied <b>Must</b> currently be supported by the manufacturer and must be on sale life for not less than 5 years from date of tender.	
Features	<ul> <li>10/100/1000 Base-T port of full PoE+ capability</li> <li>Uplink configuration: Modular uplink options (4 No. 10G SFP+) – 48/24 Port switch (2 No. 10G SFP+) – 16/8 Port switch</li> <li>Fans: FRU redundant</li> <li>AES-128 MACsec encryption</li> <li>Layer 3 capabilities, including OSPF, EIGRP, ISIS, RIP, and routed access</li> <li>Advanced network monitoring using Full Flexible Net Flow</li> </ul>	

Specs	<ul> <li>Virtual Networks: 4</li> <li>Power input: 100 to 240VAC, 50 to 60Hz 8Port switch</li> <li>Switching capacity: 17.6 Gbps</li> <li>Forwarding rate: 13.1 Mpps</li> <li>MAC Address table size: 16K entries 16/12/8 Port switch</li> <li>Switching capacity: 12.8 Gbps</li> <li>Forwarding rate: 9.5 Mpps)</li> <li>MAC Address table size: 8K entries</li> </ul>	
RAM& accessories	<ul><li>SDRAM- 64MB</li><li>Flash- 16MB</li></ul>	
Support	Locally Available Technical Support Services (Manufacturer's Letter of Authorization Mandatory)	
Warranty	Manufacturer's Limited Lifetime Warranty	

Tenderers <u>must</u> enclose together with their submitted bids brochures detailing technical Literature and specifications of all the components of the structured cabling system. The brochures shall be used to evaluate the suitability of these components.

Any bid submitted without the brochures shall be considered **technically non-responsive**, and may subsequently be disqualified.

# PART B: MINIMUM TECHNICAL SPECIFICATIONS FOR IP CCTV SURVEILLANCE SYSTEM

#### a) IP Video System Overview:

- Transmit and Receive H.265, H.264 and MPEG-4 Video and bi-directional Audio.
- Video and alarm management software under one single front end and should be on open platform with support to renowned IP camera brands (like Axis, Pelco, Samsung Hanwa, Honeywell, Panasonic, Sony etc.)
- Support for multi user and multi user group environment in addition to user hierarchy
- System should allow to be used as a distributed or central architecture with support to any number of cameras and any number of clients that may be added in future.
- System Guarantees Bandwidth & Frame rate control.
- Provides Activity Controlled Frame rate, which in turn reduces the Bandwidth and the Storage requirements.
- Provides Broadcast Quality Video across IP network including Internet.
- Provides multiple failover and network resilience.
- Provides real time recording at 25fps with no frame loss.
- Supports Multiple IP Video Streams.
- Secured recording for evidence purposes and user authentication to protect data integrity.

- Video Stream bit rate selectable from 32 to 4096kbps.or better
- All the IP cameras shall have SD card slot for recording in SD card when network is down/fail
- Inbuilt PoE ports

# **CCTV CAMERA INSTALLATION**

Tender Specifications for Network Video Recorder

Bidders <b>MUST</b> fill the	proposed solution and attach HIGHLIG	HTED datasheets/brochures to		
assess their conformity/compliance with each of the technical specifications.				
ITEM	MINIMUM SPECIFICATIONS	PROPOSED SOLUTION		
Mounting	Rack Mount			
Channels	16 No.			
Ports	16 port PoE			
Storage	4 TB HDD , Expandable up to 16 TB			
Fault Tolerance	1 Drive Failure			
Record Resolution	12MP			
User	128 Simultaneous			
Output	HDMI, VGA Video			
Incoming Bandwidth	320 Mbps			
Compression	H.265/H.264/MJPEG/MPEG-4			
Output and Input	Audio RCA			
Compliance	ONVIF			

# B. Tender Specifications for EMBEDDED IVS

Bidders MUST fill the proposed solution and attach HIGHLIGHTED datasheets/brochures to assess their conformity/compliance with each of the technical specifications. **ITEM** MINIMUM SPECIFICATIONS PROPOSED SOLUTION IVS triggers an alarm and takes a defined action for Intelligence the following events: • Tampering with the camera. • Camera loses or changes focus drastically. • Error writing to an onboard Micro SD card. • Error sending or receiving data over the network. • Unauthorized access to the camera. • Motion - An object moves through any part of the scene. Tripwire - A target crosses a user-defined line. Intrusion - A target enters or exits a defined perimeter. Scene Change Abandoned/Missing Object Facial Detection People Counting Heat Map

# C. Tender Specifications for Bullet camera

Bidders MUST fill the proposed solution and attach HIGHLIGHTED datasheets/brochures to				
assess their conformity/compliance with each of the technical specifications.				
ITEM	MINIMUM SPECIFICATIONS	PROPOSED SOLUTION		
Type	Bullet			
Image Sensor	5MP 1 / 2.7" Progressive CMOS			
Frames Rate	30 Frames Per Second			
Compression	H.265			
Connectivity	Wired PoE 802.3af Class 3			
Focal Length	Automatic Varifocal (2.8 to 12			
	mm)			
Illumination	20 m Auto IR LED Illuminator			
Storage	Local Storage with 64GB SD Card			
Impact Protection	IK10			
Max Power	10W ±5%			
Wide Dynamic Range	120dB			
Interoperability	ONVIF			

# A. Tender Specifications for Dome camera

	proposed solution and attach <b>HIGHLIGHTED</b> ( Iformity/compliance with each of the technica	
ITEM	MINIMUM SPECIFICATIONS	PROPOSED SOLUTION
Туре	Dome	
Image Sensor	5MP 1 / 2.7" Progressive CMOS	
Frames Rate	30 Frames Per Second	
Compression	H.265	
Connectivity	Wired PoE 802.3af Class 3	
Focal Length	Automatic Varifocal (2.8 to 12 mm)	
Illumination	20 m Auto IR LED Illuminator	
Storage	Local Storage with 64GB SD Card	
Impact Protection	IK10	
Max Power	10W ±5%	
Wide Dynamic Range	120dB	
Interoperability	ONVIF	

# B) Tender Specifications for phone

- ❖ 6.8-inch Dynamic AMOLED display with 120Hz refresh rate,
- \$ Snapdragon 8 Gen 2 processor,
- ❖ 5000mAh battery,
- 12gigs of RAM, and 1TB of storage

# PART C: PARTICULAR AND TECHNICAL SPECIFICATIONS FOR THE STANDBY GENERATING SYSTEM.

# 1 Location of site

The site for the proposed Contract Works is at the Malindi Kilifi

### 2 Climatic Condition

The following climatic conditions apply at the site of the contract work and the equipment, materials and the installations shall be suitable for these conditions.

Maximum Temperature : 31.4 °C

Minimum Temperature : 22 °C

Relative humidity range : 40% - 90%

Dust in Atmosphere : Relatively dusty conditions prevail

Longitude (approximately) : 40.116°E Latitude (approximately) : 3.2192° S

Altitude : 7 m above sea level

Extremely heavy rainfall is experienced at certain periods of the year and the contractor shall be deemed to have taken account of this factor both in his prices and his planning of the execution of the contract works.

# 3 Operating Conditions

The equipment and all components shall be suitable for the operation in ambient conditions of 24°C to 36°C and up to 100% relative humidity

- i) in an unheated ventilated building
- ii) In the open air as specified

Unless otherwise stated all ratings of equipment and components shall be interpreted as site rating and NOT sea level or other ratings.

#### 4. Functional Objectives

The set shall be capable of operating continuously and satisfactorily in a medium dust laden atmosphere as defined in BS 1701 and in accordance with BS 649.

The generating set is required for standby duty and will be connected to the switchboard through a circuit. It shall have an automatic mains failure control, appropriately interlocked with the other incoming supply. Provisions shall be made in the control circuit of the generator for automatic and remote push button control, including the terminals and cable glands for all external cables, which will be supplied by others, where specified. It shall also be possible to start, operate and stop the set manually, independent of any automatic features.

Within the operating conditions specified in part 3 above the set shall be capable of starting and accepting full load within the shortest possible time, and in any case, in not more than 10 seconds. Any special features included to achieve this shall be stated in Section

### 5. Scope of the Contract Works

The work covered by this Specification includes the design, manufacture, supply, delivery, installation, commissioning and testing to the satisfaction of the Engineer and maintenance for a period of twelve months of a new generating set complete with all necessary ancillary equipment.

The equipment to comprise 50 KVA, 415 volts/3 phase /50Hz prime rated diesel generator set with all integral accessories, and all necessary equipment for the safe and efficient working of the set. The diesel generator set will be site rated at level of 320 metres, Kenya Datum.

Diesel generator set to include:

- a) Push button starting, starting battery and mains power supply trickle charger to be included.
- b) 72 hour operational running capacity auxiliary fuel oil storage tank, loose transfer pump and duplex oil strainer.
- c) An integral belly/ base fuel tank for daily service with an operational running capacity of 8 hours
- d) All interconnecting pipe work, valves and fittings between the storage tank, base tank and the diesel engine.
- e) An automatic generator control unit
- f) A diesel generator control cubicle
- g) Acoustic enclosure/ sound attenuated canopy
- h) All local wiring
- i) Maintenance tools and spare parts as specified.

# 6 <u>Performance Objective</u>

The output rating of the set in KVA, the voltage, the number of phases and the frequency shall be as specified in Bill No.2 Schedule 1 of the Bills of Quantities.

Within the operating conditions specified the set, equipped with its standard air intake filters, shall be capable of delivering its rated output continuously at rated voltage and 0.8 lagging power factor and of delivering 10% in excess of the continuous maximum rating for a period of one hour in any 12 hour period.

The steady state voltage shall be maintained within 2 ½ % of the rated voltage under control of the voltage regulator between the cold start ambient conditions and the maximum working temperature, from no load to 10% overload and from unity to 0.8 lagging power factor. After any change of load the voltage shall not vary by more than + 15% of the rated voltage and shall return to within +/- 3% within 3 seconds and to within 2 ½ % of rated voltage within 1 seconds. On starting the voltage overshoot shall not exceed 15% and shall return to within 3% in not more than 3 seconds.

The governing of the set shall be such that the steady load speed band shall not exceed 1% of rated speed. Sudden removal of the full load at rated frequency shall not cause the frequency to rise above 110% of the rated frequency and it shall return to within 105% of the rated frequency within 3 seconds. The resultant steady state frequency shall return to 104% within 15 seconds. If full load is then reimposed the frequency shall not fall below 94% of rated frequency and shall return to 99% within 3 seconds and to the rated frequency within 15 seconds. The cyclic irregularity of the set at full load shall not be worse than 1/150.

The deviated interference shall be suppressed to the limit specified in BS 800 and BS 833.

# 7. Generating Set Arrangement

Unless otherwise indicated the set and its auxiliaries shall be mounted on sufficiently substantial under-base. All items which must be held in correct relative alignment shall be located by means of dowels.

The set shall be designed and supplied for operation bolted to the floor on robust antivibration and shock absorbing devices. They shall have adjusting screws for optimum setting and levelling and be so designed and installed that no appreciable engine vibration shall be transmitted to the floor or to any surrounding.

Bearings shall be suitable for operation over long periods without the need for replacement of the lubricant. Oil lubricated bearings shall be fitted with a visible oil level gauge.

# 8. <u>Diesel Engine</u>

### 8.1 General

The engine shall comply in design and performance with BS.649 "Diesel Engines for General purposes" or its approved equivalent. The engine shall be designed for satisfactory operation on fuel oil and lubricating oils complying with BS. 2869.

The engine shall be totally enclosed, with forced lubrication from an integral pump having on the suction side a course strainer and on the delivery side a dual' full flow' fine filter with a changeover cock incorporating pressure by-pass, so that the oil flow to the engine is maintained if the filter should choke. Alternatively, a single filter of the self-cleaning type fitted with a by-pass relief valve and having the same filtration performance may be provided. Manual lubrication of any part of the engine will not be accepted. The capacity of the lubricating oil system shall be sufficient to enable the engine to run continuously for 12 hours at any load without replacement.

A filter with a by-pass relief valve shall be inserted in the fuel line immediately before the pump(s). The fuel filter element shall be incapable of passing particles larger than micrometers. The fuel system shall be so arranged that fuel resulting from filter, pump or pipe spillage shall be incapable of entering the engine sump.

Air filters complying with KS 06-294: 1986, Grade 'A' and Grade 'B' suitable for use in a dusty atmosphere shall be fitted on the engine air intake(s)

No significant critical speed of the complete shaft system, including the generator, shall be within 15% of the rated speed.

A manually reset overspeed trip shall be fitted to stop the engine if its speed exceeds the rated speed by 15%. A mechanical trip is preferred but an electrical overspeed trip may be offered. Both types shall be equipped with a pair of contacts which close on operation of the trip. If the device is belt driven, at least two belts shall be provided and the drive shall be capable of carrying full load with one belt removed.

The set shall be arranged such that on shut-down the cooling water temperature shall not rise with residual heat so that the high water temperature lock-out operates. The engine may be naturally aspirated as pressure charged, or as indicated.

The starting shall be by means of electricity supplied from a starter battery. The starter motor shall be of axial type, de-energizing by a device operated from the engine. A means of manual starting shall also be provided.

Suitable means shall be provided for running by hand the engine main shaft and the associated generator to facilitate inspection and overhaul.

If weekly test runs are insufficient to prevent the drying out of the bearings, means shall be provided to ensure that the bearing surfaces are adequately and automatically wetted with lubricating oil either periodically or immediately prior to every start.

The engine shall be capable of being started from any crank position.

A thermostatically controlled 240-volt immersion heater may be fitted in the engine lubricating oil sump to facilitate starting. The heating surface loading of any lubricating oil heater(s) shall not exceed 0.015 watt per square millimeter to avoid carbonization of oil.

An efficient exhaust silencer with adequate draining facilities shall be supplied, and shall either be mounted on the set or installed in a generator room constructed as shown on the drawing indicated. The exhaust silencer system shall be so arranged that it may be readily relocated if required. Where any additional piping bends and fittings are specified, the manufacturer shall advise on any problems involved.

### 8.2 Fuel Oil System

An auxiliary fuel storage tank whose minimum capacity shall be sufficient to run the engine continuously on full load for 72 hours shall be installed in the position indicated in the contract drawing. It shall be supplied complete with supports.

The tank shall be fitted with a hand operated fuel with a flexible suction hose to permit filling from a drum on the floor.

A three way cock shall be fitted in the line from tank to the engine to enable the fuel to be supplied from a source other than the storage tank.

The position of the cock shall be clearly marked 'MANUAL, AUTOMATIC, OFF' as applicable.

A duplex oil filter shall be supplied between the storage tank and the diesel engine. The duplex filter shall be capable of being cleaned without dismantling, or in interruption of the fuel flow, and shall be easily maintainable. The tank shall be equipped with a graduated dipstick, a clearly visible contents' gauge (not of the site glass type) and with drain, vent, overflow and inlet and outlet connection.

The set shall also have an integral belly/base fuel tank for daily services with an operational running capacity of 8 hours.

### 8.3 <u>Lubricating Oil System</u>

An engine driven integral gear type lubricating oil pump shall be provided. The lubricating oil system shall include an oil cooler and fine mesh filters, together with devices to indicate lubricating oil pressure and to initiate a 240 volt A.C. Lubricating oil Low pressure Alarm, Lubricating Oil High Temperature Alarm and Cooling Water High Temperature Alarm.

As separate 240 volt A.C. Motor driven automatic lubricating oil priming pump shall be provided for intermittent operation when the diesel is lying idle.

#### 8.4 Starting of Engine

The diesel generator set shall have facilities for local and remote push button starting, with a Local/Remote/ Automatic selector switch at the local panel.

On mains failure the engine shall be capable of being automatically started from battery located near the generator set.

The battery shall be complete with drip tray and trickle charger.

All necessary relays, contacts, switches and miscellaneous items for the starting sequence shall be supplied and installed in the local control panel.

The system shall be designed to give maximum reliability in starting.

The Contractor shall state in detail his proposals to ensure reliable starting and prevention of deterioration of the diesel engine, generator and exciter during idle periods.

All manually operated valves and controls on whose setting the correct operation of the automatic starting equipment depends shall be provided with locking devices.

### 8.5 Cooling System

The engine may be air or water cooled unless a preference is indicated.

#### 8.5.1 Air Cooling of Engine

Cooling air for the engine and lubricating oil shall be provided by fan(s) mechanically driven from the engine. The cooling system shall be adequate for the total requirements of the engine when running on continuous full load and on 10% overload for one hour in accordance with BS 649 and under the conditions of Section 3.

The engine shall be so designed that the cooling air discharges into or is drawn through a reasonably airtight ducted assembly enclosing the lubricating oil cooler, the cylinder barrels and the cylinder heads of the engine.

This assembly shall terminate in a flanged outlet to which trunking may be readily attached when necessary, to enable hot air from the cooling system to be discharged outside the building.

Belt driven fans shall have at least two belts and the drive shall be capable of transmitting the full load with one belt removed. The cooling air temperature shall be controlled so as to maintain a safe working temperature of the cylinder hand(s) and the engine shall shut down if the maximum is exceeded.

# 8.5.2 Water Cooling of Engine

A radiator of the air blast type shall be provided. It shall either have separate sections for water and for lubricating oil or be arranged for jacket water cooling only.

The radiator shall be mounted on the set and the fan(s) shall be mechanically driven from the engine. Where indicated the radiators shall be suitable for remote wall or floor mounting, in which case the fan shall be electric motor driven from a supply similar in voltage, phase and frequency to the alternator output and shall be started on line.

Where remotely mounted, the fan shall only operate when generating set is running and shall be controlled by a thermostat mounted in the radiator such that the fan motor will start on rising temperature 50°C and stop on falling temperature.

Belt driven fans shall be provided with at least two belts and the drive shall be capable of transmitting the full load with one belt removed. Circulation of the jacket water and lubricating oil through the respective radiator sections and /or heat exchanger shall be by means of pumps mechanically driven by the engine. Belt driven pumps shall be provided with at least two belts and drive shall be capable of transmitting the full load with one belt removed.

Circulation by thermo-syphon will be accepted provided the engine will operate under the conditions of section 6 and in accordance with BS 649.

An easily visible flow indicator provided with contacts shall be fitted in the water outlet from the engine; the contacts shall close in the 'no flow' condition and shut down the set.

Alternatively in thermo syphon systems and sealed or pressurized radiator systems the flow indicator may be dispensed with providing the engine shuts down by the operation of the high temperature or low oil pressure safety devices in accordance with section 8.3.

A thermostatically controlled diverter valve shall be inserted in the engine water discharge pipe with a return to the circulating pipe section, to maintain the circulating water at the optimum temperature irrespective of the load. Alternatively a thermostatic bypass will be accepted.

A radiator make-up/expansion tank, fitted with float control inlet, shall be provided. If a sealed or pressurized unit is offered the tank may be dispensed with. Where indicated provision shall be made on the radiator framework to permit the attachment of ducting for the discharge air.

A thermometer shall be mounted near the cylinder head(s) to indicate water temperature. Where a lubricating oil cooler is fitted, thermometers shall be mounted at the oil inlet too and outlet from the engine. Alternatively, thermocouple may be provided at all thermometer positions and taken to an instrument panel.

Adequate drains shall be provided at low points in the water and lubricating oil systems of the radiator and, where applicable, of the heat exchanger.

### 8.6 Governing System

Governing shall conform to B.S. 640 Class A. The governor shall control the frequency within the limits stated in Section 6 Part. Manual speed adjustment shall be provided over a range of +/-15% of the rated speed at any load. The governor system shall be of the mechanical or hydraulic type. In addition the engine shall be fitted with an approved over speed trip device which shall operate independently of the normal speed governor and shall act directly upon the fuel supply to the engine.

The over speed shall act at a speed of 12% to 15% in excess of normal operating speed.

### 8.7 <u>Exhaust System</u>

The diesel engine shall be provided with a suitable exhaust system for horizontal discharge outside the diesel generator room.

The silencer shall be of spark arresting type and shall be equipped with cleaning and draining arrangements.

If an exhaust driven turbo-charger is supplied it shall include air intake filters, mani-folds and outlet manifolds.

All necessary ducting, piping, supports and lagging required for the system shall be included.

Weatherproof wall boxes permitting expansion shall be fitted where the exhaust piping passes through the building wall or roof. Pipe work shall be connected at site by butt weld connections or use of flanged joints. The use of screwed connectors shall be avoided.

Flanges shall conform to the appropriate Table of B.S.10: 1962. Welding of flanges at site shall be carried out in accordance with B.S.806. The faces of flanges shall be machined and the backs shall be machined or spot faced to receive the bolt heads.

Valves and fittings shall be of approved design and manufacture and shall be subject to the same tests as the highest pressure piping or vessel to which they are connected.

#### 8.8 Engine Instruments

Unless otherwise indicated the following instruments shall be provided:

- (a) a lubricating oil pressure gauge
- (b) a running hours meter
- (c) a tachometer
- (d) a water thermometer
- (e) an exhaust gas pyrometer or thermometer mounted near the mani-fold
- (f) lubricating oil thermometers on the inlet to and outlet from the engine, when a lubricating oil cooler if fitted
- (g) Exhaust turbo-blower pressure gauge(s) as applicable

# 8.9 Pipe work, Valves and Fittings

All piping shall comply with requirements of KS-259:11989 for mild steel pipes. Provision shall be made for ready handing of all parts of the plant during assembly or disassembly of the unit.

Adequate provision shall be made for attaching lifting devices, slings and eyebolts.

#### 9.0 The Generator (Alternator and Exciter)

# 9.1 General

The generator shall comply with B.S.2613:197, for service in tropical conditions, and shall withstand being idle for considerable periods without any harmful drop in the insulation resistance.

The generator shall have a prime rated net output of **50 KVA** as specified in the schedules of the Bills of Quantities, at 0.8 lagging power factor, 415 volts, 3 phase, 4 wire, 50 Hertz with brushless rotating rectifier excitation system and voltage regulator. It shall be directly coupled to the engine and be sized such that it will accept the maximum output of the engine including overload. The output voltage shall be maintained within plus or minus 2 ½ % from no load to full load conditions. The alternator shall be capable of operating within the range of plus or minus 15% of the nominal voltage according to the automatic voltage regulator.

Three phase machines shall be star connected, and a diagram showing the terminal marking and phase rotation shall be provided in the terminal box. Cables connecting the machine winding and machine terminals shall not have a higher de-rating factor for temperature than the windings.

The insulation shall comply with BS 2757 excluding Classes Y and A. The insulation shall have an oil, moisture and fungus proof finish, with a surface which will not retain dust or condensation. It shall be possible to put the set in service after long periods in unheated storage without necessarily drying out the insulation.

The alternator shall be capable of withstanding a short circuit for three seconds when under the control of the automatic voltage regulator.

#### 9.2 Excitation

Excitation shall be by means of brushless direct coupled exciter armature.

The alternators shall be designed for an excitation voltage at full load of not less than 50 Volts unless prior approval is given.

### 9.3 <u>ELECTRICAL CONTROL PANEL</u>

The Automatic Mains Failure control panel shall be provided and fitted with the following:-

- a) Two four pole contactors and two TP & N incoming MCCB's each of suitable rating for controlling the supply from the mains transformer and standby generator.
- b) An automatic voltage regulator for the set.
- c) Control equipments as necessary including phase failure protection relay for both the mains supply and the generator supply (with both under and over voltage protection) and phase sequence protection relay for the mains supply all to fulfill the functional requirements and automatic changeover as detailed in Part 9.3.2
- d) One ammeter and a selector switch to measure each phase current and neutral current
- e) One voltmeter and a selector switch to read line to line and line to neutral voltage
- f) A frequency meter The meters shall comply with BS 89, table 7.

#### 9.3.1 General

The set is to be used for mains failure duty and an automatic starting panel shall be provided which shall contain all necessary equipment for controlling the automatic starting and stopping of the set, lubricating oil priming (if necessary), all auxiliaries, fault warnings and shut downs. All faults, warning and shut-downs shall be separately indicated. There shall be test facilities for indication lamps, etc, preferably by means of a single test button.

Means shall be provided for isolating all supplies to the starting panel either by an isolating switch or by withdrawable fuses.

When the set is stopped other than under lock-out conditions, it shall be self-resetting ready for the next start.

The set shall be suitable for starting by manual means. e.g. by cranking or direct operation of the starter solenoid.

All switches and push buttons shall be clearly marked to indicate their function. It shall be possible to operate the 'Start' and 'Stop' buttons and to see the 'Set Failure' indications without opening the panel doors.

# 9.3.2 <u>Automatic Changeover Controls</u>

The controls shall be installed and wired in the machine control panel.

The control shall be provided such that on failure of the normal electricity supply, it will automatically initiate the starting of and effect the transfer of load to the standby generator. The schematic for the controls shall be approved by the Electrical Engineer before manufacture commences.

Where failure of the normal supply is referred to, it shall be defined as follows:

- a) Complete loss of voltage in one line Or in all the three lines
- b) Falling of voltage below 85% of the normal voltage between two lines or line and neutral

- c) Voltage overshoot to 110% of the normal voltage between two lines or line and neutral
- d) Incorrect phase sequence

On failure of the normal supply, the unit shall operate in the following manner:

- a) After a delay, adjustable from 0 to 15 seconds (to avoid operation by a transient dip in voltage) a signal shall be given to start the standby generating set.
- b) On receipt of a signal from the standby generating set that it is ready to take load, and providing that the failure of the normal supply still persists, the normal supply contactor in the control panel shall open and the standby contactor shall close. If the normal supply has been restored before the changeover has taken place, the contactor shall not operate and the starting relay contacts shall open to initiate the shutting down of the standby generating set.

When the standby supply is in operation and the normal supply is restored and remains within 10% of rated voltage on all phases for a pre-set time (adjustable up to 120 second) the standby contactor shall open and the normal supply contactor shall close; the starting relay contacts shall then open to shut down the generating set.

Provision shall be made so that automatic return to normal supply can be prevented if required.

Once a start signal has been sent to standby generating set, the engine starting sequence shall be allowed to continue until the set is ready to take the load before a stopping signal is sent.

A push button labelled 'Test' shall be provided to enable a failure of normal supply to be simulated. If the button is pressed and released the equipment shall complete the starting sequence, and when the set is ready to take load it shall be shut down. If the button is held depressed the equipment shall change over to the standby supply when the set is ready to take load.

Indicating lamps or illuminated panels shall be provided on the front of the panel. They shall be appropriately labelled, easily visible and shall give the following information:

'Main Supply Available'

'Generator Supply Available'

'Mains Supply on load'

'Generator Supply on load'

## 9.4 Lock out

#### 9.4.1 General

The set shall stop and lock out to prevent further starting when:

- a) It fails to start when the electric starter motor has been in operation for 20 seconds under automatic start condition.
- b) The lubricating oil pressure falls to a value at which it would be unsafe to continue running the engine.
- c) The cooling water does not flow, when the engine is fitted with a visible flow indicator on the cooling water system.
- d) (i) In water cooled engines the cooling water temperature exceeds a predetermined limit.
  - (ii) In air cooled engines the cylinder head temperature exceeds a safe maximum.

e) The overspeed trip has operated.

**9.4.2** Failure of the circuits concerned in sub-section 9.4.1 (b) to 9.4.1(e) shall cause a set to shut down. Reset of lock out shall be by hand.

### 9.5 Fault indication

Each lock-out detailed in section 9.4.1 shall be indicated by a lamp on the panel together with an indication of the fault causing the shut-down. The fault warning lights shall be set to operate before the lock-out.

## 9.6 Starting Battery and Charger

The battery shall be 24 volts and capable of with-standing the loads imposed upon it by its specified duties. It may be of lead-acid or alkaline type and shall be of sufficient capacity for four starts in succession once in an eight-hour period. Auxiliary circuits connected to the battery shall be protected by fuses.

The battery shall be used to supply an automatic starting and control equipment, and relay operation shall not be impaired when the battery is supplying current to the starter motor.

A single phase supply for battery charging shall be available from the main M.V SWITCHBOARD.

A charger shall be provided which will recharge the battery after engine starting and maintain it in a charged condition when the set is standing or is in service. It may also supply the load of any automatic starting and control equipments, and an additional load up to 24 watts when the set is running and in service.

An alternative quick charge rate shall be provided. The charger shall be fitted with an ammeter to measure the charger and discharge current excluding the starter motor current.

#### 9.7 Wiring and Earthing

Power cables and small wiring cables interconnecting major components shall be of the heat and oil resistant type and shall be metal sheathed or run in metal ducts or metal conduit, which shall be coded and terminated with lugs or eyes or to be soldered, the terminations shall be clearly marked with the numbers and letters of the terminals to which they are connected. Terminals shall be numbered or lettered, easily accessible and fitted with individual insulating barriers or adequately spaced. Barriers shall be fitted to separate control terminals from power wiring terminals.

All metal work housing electrical equipment shall be bonded to a brass earthing terminal and connected to station Earth and as detailed in the schedule.

#### 9.8 Contactors

Contactors shall have magnetic circuits designed for a.c or d.c operation and shall be rated in accordance with ks 04-182:1982. Four pole- contactors shall be fitted for three phase-equipment and two-pole contactors for single phase equipments. Main and auxiliary contacts shall be silver faced or better.

#### 9.9 Relays

Relays shall preferably be of sealed type mounted in approved plug-in bias with spring loaded retainers but if this is not practicable they shall be mounted on individual sub-bases and wired so that easy access is obtained to soldered connections. Unsealed relays shall be enclosed in individual or common dust protecting cases.

Time delays, if of the pneumatic type, shall operate on filtered air. The thermal type of time delay relay will not be accepted.

#### 9.10 <u>Fuses</u>

Fuses shall comply with KS-183:1978. A spare fuse cartridge for each pole shall be mounted inside each equipment.

## 9.11 Rectifiers, Capacitors and solid State components

Rectifiers, capacitors and solid state components shall be suitable for any transient voltage and high currents likely to be uncounted during the operation of the equipment and for the internal operating temperature of the enclosures at the specified maximum external ambient temperature.

## 9.12 Enclosures for Equipment

Enclosures for electrical and control equipment shall be drip proof and dust protecting, with adequate front and rear access as necessary for maintenance and repair. Special attention shall be given to the method of construction and to the mounting of the components to minimize the effect of vibration. Diagrams of connections in durable form shall be mounted inside the enclosures.

## 10 <u>Lifting Gear and Handling.</u>

Provision shall be made for ready handling of all parts of the plant during assembly or disassembly of the unit. Adequate provision shall be made for attaching lifting devices, slings and eyebolts.

#### 11 Commissioning

The Contractor shall include for fully commissioning the set and its control equipment and for the purpose of the required tests, shall provide all necessary instrument s, tools, fuel and lubricating oil.

The following tests and checks as applicable shall be carried out by the contractor in the presence of the electrical engineer or his representative.

- a) Check that the main frame is level in all directions, engine and generator shafts are in proper alignment and the vibration absorbing devices are properly installed and located.
- b) Check water and sump oil levels and that the water jacket and radiation eaters (if fitted) are in working order.
- c) Check the battery electrolyte levels and the specific gravity.
- d) Examine the containers in which the fuel and lubricating oils were delivered and check that the type and grade of oils are as recommended for the unit.

- e) Ensure that sufficient fuel oil is in the fuel tank for a two hours test run.
- f) Check that all radiator and engine block water drain points are free from sludge and other blockages.
- g) Check engine bolts, main drive coupling, valve clearance, fuel pumps settings, governor settings, pipeline connections, water hose, exhaust couplings, flexible pipe work etc, and where a separate cooling water tank is fitted, that the water levels is satisfactory and the ball valve and overflow work.
- h) Check all outgoing connections on the generator and the control panel. All lugs for principal connections shall have clean and bright contact surfaces. A suitable abrasive shall be used where necessary.
- i) Check access panels and doors for proper opening and closing and for functioning of any interlocks fitted.
- j) With the set isolated from the main supply and the selector switch in the 'manual' position, start the engine by means of the 'start' push button and allow it to run up to normal speed. Check that the main battery charger is automatically switched off to avoid its being overloaded by the reduction in voltage across the battery. Where a battery charging dynamo is fitted, check that the main battery charger is disconnected by the operation of the auxiliary contact during the time the engine is running.
- k) Check instruments and gauges for normal operation and response and that the generator voltage is being maintained within the prescribed limits, making due allowance for noload conditions. Compare the reading of the frequency meter with that of engine tachometer, where both are fitted
- i) Stop engine by turning selector switch to off position and verify that the generator contactor opens at between 95% and 85% of normal voltage. Re-check water and oil levels.
- m) Turn selector switch to 'Auto' position. Disconnect the sensing circuit supply and check that the set starts, the mains contactor opens, and the generator contactor closes in correct order. Reconnect the sensing circuit to verify that the engine stops on restoration of the mains supply and the contactors operate correctly. Check voltage sensing and time delays on each phase in turn and also the push buttons for mains failure simulation and engine stopping operate correctly.

**NOTE:** Running of the engine for any length of time under no load condition is undesirable and tests calling for such operation should be carried out in as short time as possible consistent with thoroughness.

- n) Operate the necessary isolators and switches to put the set on standby for essential services network with the mains failure simulation push, verify that the set operates correctly with the appropriate time delay for taking up load and that the carrying of the load and its distribution over three phases are satisfactory.
- o) Run the set at various loads for periods totaling at least 30 minutes. Check that the voltage and frequency are being maintained within the required limits with large alterations of load. Note the rate of charge on the dynamo ammeter with the engine running (if a dynamo is fitted), and the rate of charge on the battery charging ammeter with the engine stopped. Check against manufacturers recommendations and adjust charging rates if necessary.
- p) Check that the various engine safeguards operate satisfactorily.

- q) Check the vibration absorbing devices for proper operation and that performance of all flexible connections, both mechanical and electrical, is satisfactory.
- r) When all tests are satisfactory and agreed with the Engineer or his representative, the lubricating oil and water levels shall be finally checked, the fuel oil tank replenished and set left in normal operating order.
- s) An initial supply of all lubricating oils and greases shall be provided by the Contractor.
- t) Additional lubricating oil shall be provided for recharging the engine sump once together with a supply of lubricating oils and greases to cover the normal use and serving of the set during the 12 months maintenance period referred to in Part 14 of Section D.

# 1. INFORMATION OF THE SET TO BE SUPPLIED

ITEM	EQUIPMENT	DETAILS
1	Diesel Engine	
1.	Diesel Engine	
	Make	
	Type	
	Net continuous rating (B.S.649)	
	(a) at sea level	KVA
	(b) at site	KVA
	Speed	Rev/min
	Supercharger	
	Make	
	Туре	
	Air cooling	Not Applicable
	Quantity of air required	
	Details of ducting	
	Water cooling	To be Applicable
	Details of water cooling circuits	
	Radiator:	
	Make	
	Туре	
	Length	mm
	Breadth	mm
	Height	mm
	Aspiration Method	

ITEM	EQUIPMENT	DETAILS
	Quantity of air required	
	<u>Auxiliaries</u>	
2.	Filters	
	Coolers	
	Primary pumps	
	Tachometer and drive	
	Governor	
	Special cold start devices	
	Running hours meter	
	Safety devices	
	High temperature	
	Low pressure (lubricating oil)	
	Cooling water flow trip over speed trip	
	Speed sensing devices	
	Lubricating oil thermometers:	
	Number	
	Position (s)	
	Water thermometer	
	Position Exhaust thermometer	
	Position	
	Starting Battery	
	Battery charger	
	Immersion Heater	
	<u>Lubrication</u>	
3.	Recommended oil (s)	
	a) Sump	
	b) Elsewhere (state where)	
	Alternator and Exciter	Grade /quantity (litres)
4.	Make and type	

ITEM	EQUIPMENT	DETAILS
	Bearings	
	Insulation class (BS.2757)	
5.	Electrical Control Panel	
	Main circuit breaker	Amps
	Bypass switches	Amps
	Automatic changeover contactor	Amps
	Automatic voltage regulator	Volts
	Ammeter selector switch	
	Voltmeter selector switch	
	Frequency meter	Hertz
	Ammeters No.	Amps
	VoltmetersNo.	Volts
	Power factor meter	KVAR
	Other equipment – give details	
6.	Performance data	Rated Consumption
	Fuel consumption	output
		<u>% (Litres/hour)</u>
		110
		100
		75
		50
	Maximum output	
		Ambient Out-put
		temperature. KVA
		°C
		40
		30
		20
		10

ITEM	EQUIPMENT	DETAILS
6.	Performance Data (cont'd)	
	Voltage regulation	
	Frequency regulation	%
	Time to accept 75% full load	%
	from 5°C	
	Time to accept 100% full load	Seconds
	from 5°C	
	Time to accept 100% full load	Seconds
	from 40°C	
		Seconds
7.	Physical Details	
a)	Auxiliary fuel storage tank for 72 hour	
	operational running capacity	
	Size of Auxiliary tank	Litres
	Size of the tank	Lengthmm
		Radiusmm
		Heightmm
	Size of the Genset	Tieigitt
b)	Total weight of Genset	Kg.
	Overall dimensions of Genset	mm longmm wide mm
		high
		Kg.
	Weight of heaviest component of Genset	
	What have a constant	
	Weather proofing	
	Integral belly/base fuel tank for daily service for 8 hour operation capacity	Litres
	o flour operation capacity	
8.	Operational Details Description of Operation	
	Sequence of the automatic control	
	Details of drawings, literature,	
	etc., included with tender.	
<u> </u>	<u>l</u>	<u>L</u>

# 2. DEVIATIONS FROM THE SPECIFICATION

The tenderer shall give details of any equipment which does not meet the specification, or any other deviations, omissions, additions or alternatives in respect of the set which he is offering.

If none, write none

# SCHEDULE OF CONTRACT DRAWINGS

## **SCHEDULE OF CONTRACT DRAWINGS**

DRAWING NO.	DRAWING TITLE
As shall be issued by the Engineer	

## NOTE:

Tenderers are advised to inspect the electrical drawings at the office of the **Chief Engineer** (Electrical) – State Department for Public Works, at Chief Engineer's (Electrical) Office, Hill Plaza Building, Community area, Nairobi along Ngong road, during normal working hours.

# SECTION E TECHNICAL SCHEDULE

### **TECHNICAL SCHEDULE**

- 1. The technical schedule shall be submitted by tenderers to facilitate and enable the Project Manager to evaluate the tenders, especially where the tenderer intends to supply or has based his tender sum on equipment, which differs in manufacture, type or performance from the specifications indicated by the Project Manager.
- 2. This schedule shall form part of the technical evaluation criterion, and tenderers are therefore advised to complete the schedule as they shall be considered non-responsive.

NB. The tenderer must complete in full the technical schedule. Apart from the information required in the technical schedule, the tenderer **MUST SUBMIT LEGIBLE** comprehensive manufacturer's technical brochures and performance details for all items listed in this schedule and **CLEARLY HIGHLIGHT THE SPECIFIC REQUIRED ITEM ONLY**.

# Technical Schedule

	DESCRIPTION	MAKE	MODEL NO
1.	MCBs and MCCBs		
2.	Socket outlets		
3.	Trunking		
4	SC copper cable		
5	Light Switches		
6.	Lighting fittings  a) Waterproof LED  b) Bulkhead fittings		
7.	Consumer Units/Distribution board		
8.	8 port switch		
9.	12 port patch panel		
10.	Patch code.		
11.	Fibre cable		
12.	Data outlets		
13.	Data Cabinet		
14.	UPS		
15.	4MP CCTV Camera		
16.	NVR		
17.	Display Screen		
18.	50 KVA Generator		
19.	AMF Panel		

# SECTION F SCHEDULE OF UNIT RATES

#### **SCHEDULE OF UNIT RATES**

- 1. The tenderer shall insert unit rates against the items in the following schedules and may add such other items as he considers appropriate.
- 2. The unit rates shall include for supply, transport, insurance, delivery to site, storage as necessary, assembling, cleaning, installing, connecting, profit and maintenance in defects liability and any other obligation under this contract.
- 3. The unit rates will be used to assess the value of additions or omissions arising from authorized variations to the contract works.
- 4. Where trade names or manufacturer's catalogue numbers are mentioned in the specification, the reference is intended as a guide to the type of article or quality of material required. Alternative brands of **equal** and **approved** quality will be accepted.
- 5. The prices quoted shall be deemed to include for all obligations under the sub-contract including but not limited to supply of materials, labour, delivery to site, storage on site, installation, testing, commissioning and all taxes (including V.A.T and all taxes applicable at the time of tender.

## **SCHEDULE OF UNIT RATES**

ITEM	DESCRIPTION	QTY/UNIT	RATE(KSHS)
1.	<u>Cables</u> PVC SWA PVC Cables:-	11.4	
	a) 6 mm sq. 4 core b) 4.0 mm sq 4 core	LM LM	
	c) 10.0 mm sq 4 core	LM	
2.	100A 4-way TPN Distribution Board.	No.	
3.	Blanking Cover for Twin socket outlet points.	No.	
4.	1000VA UPS	No.	
5.	12 port edge switch POE capabilities	No.	
6.	9U Wall Mounted cabinet	No.	

# SECTION G BILLS OF QUANTITIES

#### **BILLS OF QUANTITIES**

#### A) PRICING OF PRELIMINARIES ITEMS.

Prices will be inserted against item of preliminaries in the sub-contractor's Bills of Quantities and specification. These Bills are designated as Bill No.1 in this Section. Where the sub-contractor fails to insert his price in any item he shall be deemed to have made adequate provision for this on various items in the Bills of Quantities. The preliminaries form part of this contract and together with other Bills of Quantities covers for the costs involved in complying with all the requirements for the proper execution of the whole of the works in the contract.

The Bills of Quantities are divided generally into three sections: -

#### a) Preliminaries - Bill 1

Sub-contractor's preliminaries are as per those described in section  $\mathsf{C}$  – sub-contractor preliminaries and conditions of contract. The sub-contractor shall study the conditions and make provision to cover their cost in this Bill. The number of preliminary items to be priced by the Tenderer has been limited to tangible items such as site office, temporary works and others. However, the Tenderer is free to include and price any other items he deems necessary taking into consideration conditions he is likely to encounter on site.

#### b) Installation Items and Other Bills

The brief description of the items in these Bills of Quantities should in no way modify or supersede the detailed descriptions in the contract Drawings, conditions of contract and specifications.

The unit of measurements and observations are as per those described in clause 1.05 of the section C.

#### c) Summary

The summary contains tabulation of the separate parts of the Bills of Quantities carried forward with provisional sum, contingencies and any prime cost sums included. The sub-contractor shall insert his totals and enter his grand total tender sum in the space provided below the summary.

This grand total tender sum shall be entered in the Form of Tender provided elsewhere in this document

#### B) NOTES FOR BILLS OF QUANTITIES

- 1. The Bills of Quantities form part of the contract documents and are to be read in conjunction with the contract drawings and general specifications of materials and works.
- 2. The prices quoted shall be deemed to include for all obligations under the sub-contract including but not limited to supply of materials, labour, delivery to site, storage on site, installation, testing, commissioning and all taxes (including V.A.T and all taxes applicable at the time of tender.
- 3 All prices omitted from any item, section or part of the Bills of Quantities shall be deemed to have been included to another item, section or part.
- 4. The brief description of the items given in the Bills of Quantities are for the purpose of establishing a standard to which the sub-contractor shall adhere to. Otherwise, alternative brands of **equal** and **approved** quality will be accepted.
  - Should the sub-contractor install any material not specified here in before receiving approval from the Project Manager, the sub-contractor shall remove the material in question and, at his own cost, install the proper material.
- 5. The grand total of prices in the price summary page must be carried forward to the **Form of Tender**.
- 6. Tenderers must enclose, together with their submitted tenders, **detailed manufacturer's Brochure**s detailing Technical Literature and specifications on the items they intend to offer.

This shall be used in the tender evaluation to determine the first line aesthetics and quality of fittings offered.

#### Proposed Construction of Malindi Electrical Installation Works

## **ELECTRICAL INSTALLATION SERVICES BILL NO.1: SUB-CONTRACT PRELIMINARIES ITEM** DESCRIPTION **RATE AMOUNT** OTY **UNIT** (Kshs) (Kshs) Samples and materials generally clause - The Subcontractor shall, when required, provide for approval at no extra cost, samples of all materials to 1 be incorporated in the works. Such samples, when Item approved, shall be retained by the Engineer and shall form the standard for all such materials incorporated. 2 Bills of quantities clause - All the Quantities are based Item on the Contract Drawings and are provisional and they shall not be held to gauge or to limit the amount or description of the work to be executed by the Sub- contractor but the value thereof shall be deducted from the Sub-contract Sum and the value of the work ordered by the Engineer and executed there under shall be measured and valued by the Engineer in accordance with the contract. All work liable to adjustment under this Sub-contract shall be left uncovered for a reasonable time to allow measurements needed for such adjustment to be taken by the Quantity Surveyor or Engineer. Immediately the work is ready for measuring the Subcontractor shall give notice to the Quantity Surveyor or Engineer to carry out measurements before covering up. If the Sub-contractor shall make default in these respects he shall, if the Architect so directs, uncover the work to enable the necessary measurements to be taken and afterwards reinstate at his own expense. 1 Setting to work and regulating system clause- No Item testing or commissioning shall be undertaken except in the presence of and to the satisfaction of the Engineer unless otherwise stated by him (Subcontractor's own preliminary and proving tests excepted). It will be deemed that the Sub-contractor has included in the Sub-contract Sum for the costs of all fuel, power, water and the like, for testing and commissioning as required. Sub Total carried to next page

## Proposed Construction of Malindi Electrical Installation Works

		QTY			AMOUNT
		_	UNIT	RATE	(Kshs)
	Sub-Total B/F from Previous Page	_			
6 6	Identification of plant components clause - Sub- contractor shall supply and fix identification labels to all plant, starters, switches and items of control equipment etc with white traffolyte or equal labels engraved in red lettering denoting its name, function and section controlled.	1	ltem		
# C 6	Working drawings clause - Sub-contractor shall prepare such Working Drawings as may be necessary. The Working Drawings shall be complete in such detail not only that the Sub-contract Works can be executed on site but also that the Engineer can approve the Sub-contractor's proposals, detailed designs and intentions in the execution of the Sub-contract Works.	1	Item		
6 [ <u>9</u>	Records Drawings (As Installed) and instructions clause - Record Drawings, will be subject to the approval of the Engineer, include approved Working Drawings adjusted as necessary and certified by the Sub-contractor as a correct record of the installation of the Sub-contract Works.	1	Item		
0	Maintenance Manual clause - Upon Practical Completion of the Sub-contract Works, the Sub-contractor shall furnish the Engineer four copies of a Maintenance Manual relating to the installation forming part of all of the Sub-contract Works.	1	Item		
t t s a t	Hand over clause - The Sub-contract Works shall be considered complete and the Maintenance and Defects Liability Period shall commence only when the Sub-contract Works and supporting services have been tested, commissioned and operated to the satisfaction of the Engineer and officially approved and accepted by the Employer, provided always that the handing over of the Sub- contract Works shall be coincident with the handing over of the Main Contract Works.	1	ltem		
	Sub Total carried to next page				

## Proposed Construction of Malindi Electrical Installation Works

	D.E.CO.IDETION I				AMOUNT
ITEM	DESCRIPTION Sub-Total B/F from Previous Page	QTY	UNIT	RATE	(Kshs)
9	Testing and inspection - manufactured plant clause - The Engineer reserves the right to inspect and test or witness of all manufactured plant equipment and materials. The right of the Engineer relating to the inspection, examination and testing of plant during manufacture. Sub-contractor shall give two weeks' notice to the Engineer of his intention to carry out any inspection or tests and the Engineer or his representative shall be entitled to witness such tests and inspections	1	ltem		
10	Initial Maintenance Clause - The sub-contractor shall make routine maintenance once a month during the liability for the Defects Period and shall carry out all necessary adjustments and repairs, cleaning and oiling of moving parts. A monthly report of the inspection and any works done upon the installation shall be supplied to the Engineer. Shall allow in the sub-contract Sum of the initial maintenance, inspection and break-down service	1	Item		
11	Supervision by Project Electrical Engineer - The sub-contractor shall in his tender allow for the provision of management meetings and site inspections, as instructed by the Engineer, and also profit and attendance on these funds. The funds shall be expended according to Project Manager's instructions to the contractor.				
12	Profit and Attendance for the above item				
13	Any other preliminaries				
	Total for Bill No. 1: Sub-Contract Preliminaries C/F to	Summ	ary Page		

BILL NO.2 - ELECTRICAL INSTALLATION WORKS					
ITEM	DESCRIPTION	QTY	UNIT	RATE (Ksh)	AMOUNT (Ksh)
	Supply, install, test and commission the following ;-				
	LIGHTING POINTS				
1.01	Lighting points wired in 3x1.5 mm <sup>2</sup> SC CU cables drawn in the <b>EXISTING</b> concealed 20mm diameter HG P.V.C conduits for:-				
	a) One way switching b) Two way switching	16 23	No. No.		
1.02	SWITCHES  10 Amps, switch plate as CLIPSAL, BG NEXUS, MK or approved equivalent				
	a) 1 gang 1 way	11	No.		
	b) 1 gang 2 way  LIGHTING FITTINGS	6	No.		
1.03	Lighting fittings complete with bulbs or tubes as follows:-				
	a) 2x36w, 1200mm, waterproof IP65 ceiling mounted led light fitting with polycarbonate diffuser cover as philips or approved equivalent	10	No		
	b)1x36w, 1200mm, waterproof IP65 ceiling mounted led light fitting with polycarbonate diffuser cover as philips or approved equivalent	14	No.		
	d) Round LED Light Fitting indoor ceiling mounted LED Light luminaire with polycarbonate diffuser cover, complete with 20 w replaceable LED bulb Philip SmartBright or approved equivalent.	9	No.		
	e) 100 Watts Flood light as PHILIPS or approved equivalent for security lighting around the building	6	No		
	SOCKET OUTLETS AND OTHER POWER POINTS				
1.04	13 Amps. Socket outlet points wired ring comprising of 3x2.5 mm sq. single core PVCI copper cables drawn in the <b>EXISTING</b> concealed 25mm HG PVC conduits including all accessories.	18	No.		
1.05	13 Amps. <b>WATERPROO</b> F moulded ivory white switched socket outlet As BG or Approved Equivalent a) Twin switched	10	No.		
1.06	13A, moulded ivory white switched socket outlet plates as MK or approved equivalent as follows:		,,		
	a) Twin switched	8	No.		

	BILL NO.2 ELECTRICAL INSTALLATION WORKS CONT'D				
ITEM	DESCRIPTION	QTY	UNIT	RATE (Ksh)	AMOUNT (Ksh)
	Supply, install, test and commission the following :-				
	Sub Total B/F From PREVIOUS PAGE				
1.07	OTHER POWER POINT  Fan power points comprising wiring in 3 x 2.5 mm2  PVC/SC/CU cables drawn in the EXISTING 25mm dia surface  HG PVC conduits	10	No.		
1.08	20A, Speed control faceplate with rotary knob and cord outlet for item above as PANASONIC or approved equivalent	10	No.		
1.09	Hand drier power points comprising wiring in 3 x 4mm2 PVC/SC/CU cables <b>the EXISTING</b> drawn in 25mm dia HG/PVC conduits complete with all necessary accessories	2	No.		
1.10	20A, DP control switch with neon light and cord outlet for item above as MK or approved equivalent	2	No.		
1.11	Power outlet points comprising wiring in 5 x6 mm2 PVC/SC/CU cables drawn in the EXISTING 25mm dia HG PVC conduits for Ice and Cold Room Machine	40			
1.12	32A TPN, 415V, 50Hz metal clad isolator c/w waterproof housing for item above as Legrand or approved equivalent	4	No.		
1.13	32A 5 Pin Watertight Industrial Schuko socket outlets labelled "As per application" as Legrand or approved equivalent	4	No.		
1.14	100x50mm 2-compartment HG PVC trunking complete with bends As Manufactured by Power Technics	20	No.		
	SUB TOTAL C/F TO THE NEXT PAGE				

BILL NO.2 ELECTRICAL INSTALLATION WORKS CONT'D					
ITEM	DESCRIPTION	QTY	UNIT	RATE (Ksh)	AMOUNT (Ksh)
	Supply, install, test and commission the following ;- Sub Total B/F From PREVIOUS PAGE				
1.15	DISTRIBUTION BOARD 125A, 8-Way, TPN DB surface/flush mounted as EATON or approved equivalent	1	No.		
1.16	Miniature circuit breakers for above item i) 10A ii) 20A iii) 32A SP iv) 32A TP v)TP blanking plates	3 7 4 4 6	No. No. No. No.		
1.17	METERBOARD 415V, Metal clad, Wall mounted lockable meterboard to house 1No. KPLC Three Phase Post-pay Meter, 1No. KPLC cut out and MCB Isolator complete with bonding screw and viewing glass	1	item		
1.18	SUBMAIN DISTRIBUTION BOARD Submains comprising 4 Core 16 mm2 PVC/SWA/PVC CU cable drawn in 50 mm dia complete with all the necessary accessories from the Meterboard to the Distribution Board.	10	Lm		
1.19	Earthing of the meter above, comprising of the following:-  a) 15 mm x 1800 mm earth rod as FURSE b) 15 mm dia. Driving stud as FURSE c) Rod to tape clamp as FURSE. d) Concrete inspection pit as FURSE (or a well made 320mm x 320mmx 210 mm depth pit.) e) 6mm2 copper cable	1 1 1 1	No. No. No. No.		
1.20	PMHC-450 x 600 x 600 mm deep manhole with concrete metal cover to Engineer's approval	1	No.		
	SUB TOTAL C/F TO THE NEXT PAGE				

BILL NO.2 ELECTRICAL INSTALLATION WORKS CONT'D							
ITEM	DESCRIPTION	QTY	UNIT	RATE (Ksh)	AMOUNT (Ksh)		
	Supply, install, test and commission the following ;-						
	Sub Total B/F From PREVIOUS PAGE  FIRE DETECTION AND ALARM SYSTEM  Supply, deliver, install and commission a complete Fire  Detection and Alarm system, IP addressable type and in accordance with BS 5839 :2000, P2 and L2						
1.21	1 Loop Addressable fire detection and alarm panel complete with 72 hour stand by batteries, zone indicator lights, test and reset buttons and supervisory buzzer as Honewel ID3000 or equal and approved equivalent.	1	No.				
1.22	Fire alarm control panel power point completely wired in 3x2.5mm2 heat resistant screened cables drawn in the <b>EXISTING</b> 20mmØ concealed HG PVC conduits including all accessories but excluding the detector.	1	No.				
1.23	20A, unswitched fused spur DP control switch with neon light and cord outlet for item above as MK or approved equivalent	1	No.				
1.24	Fire alarm point completely wired in 3x2.5mm2 heat resistant screened cables drawn in the <b>EXISTING</b> 20mmØ concealed HG PVC conduits including all accessories.	16	No.				
1.25	Addressable Electronic Fire Alarm sounder complete with Red Flashing beacon as MENVIER or approved equivalent.	2	No.				
1.26	Addressable photoelectric smoke detector as MENVIER or equal and approved.	11	No.				
1.27	Fire break glass Manual call point unit as MENVIER or approved equivalent complete with a packet of 5 spare glasses, a packet of 5 spare test keys, a spare back box and a hinged cover.	3	No.				
	SUB TOTAL C/F TO THE NEXT PAGE			<u> </u>			

	BILL NO.2 ELECTRICAL INSTALLATION WORKS CONT'D						
ITEM	DESCRIPTION	QTY	UNIT	RATE (Ksh)	AMOUNT (Ksh)		
	Supply, install, test and commission the following ;-						
	Sub Total B/F From PREVIOUS PAGE						
1.28	CCTV CAMERA  Ooutdoor IP 5 Megapixel dome Camera , as Wisenet QNO or approved equivalent.	4	No.				
1.29	Indoor IP 5 Megapixel dome Camera , as Wisenet QNO or approved equivalent.	5	No				
1.30	Cat 6-E, 4 pair STP terminated in RJ 45 as appropriate and drawn in new conduits and trunking.	150	LM				
1.31	SamSung Galaxy Ultra S23 series as described in the Particular Specifications	1	No.				
1.32	DATA CABINET						
1.32	12 U Wall mounted, Network Cabinet as Described in the Particular Specifications as SIEMON or Approved Equivalent.	1	No.				
1.33	8 Port Patch panel as SIEMON or Approved Equivalent.	1	No.				
1.34	1M RJ45 - RJ45 Cat 6A STP Factory Terminated Patch Cord as SIEMON or Approved Equivalent for Cabinet	5	No.				
1.35	240V, 50Hz 1500VA,APC smart un-interupted power supply unit (UPS) with USB and Serial Port as APC or Approved Equivalent.	1	No.				
1.36	LCD LED panel display 32", HDMI input, Component video input, composite video input, S-video input, VGA input, VGA output and composite video output.	1	No				
	NVR SYSTEM						
1.37	16 Channel Input/Output Network Video recorder with Inbuilt poe switch c/w Event trigered recording, External Storage Option, Builtin Server for Recording and Playback, Allow simultaneous display of atleast 4 Video Channels, Events Configurations e.g Analytics, Sensors and Motion Detection, Remote access functionalities with minimum internal storage capacity of 2 terabyte and exapandable 32 TB as Hanwha or equal and approved equivalent complete with the hard disk drivers.	1	No				
1.38	IP Surveillance Central Management software for viewing and Recording live video of premises with option for remote recording and Viewing Live and Map monitoring simultaneously, System events log messaging, Alarm Monitoring, Device Management Upto 10 simulteneous videos playback complete with license.  SUB TOTAL C/F TO MAIN SUMMARY PAGE	1	Lot				

# BILL NO.3 SCHEDULE 1 - GENERATOR SET

			OK 3L1	RATE	AMOUNT
ITEM	DESCRIPTION	QTY	UNIT	(KSHS)	(KSHS)
1.01	Supply, deliver to site, install, test and commission of the following A prime rated 50 KVA 3 phase, 415V, 50Hz Syncronizable diesel generating set with a continuous power factor of 0.8 lagging. The generator set is to be complete with an acoustic enclosure and an integral base/belly daily service fuel tank with an operational running capacity of not less than 8 hours.	1	No		
1.02	Supply, deliver to site and install a steel exhaust pipe of not less than 14 SWG and of adequate diameter running from the generating set to the outside of the generator house	10	LM		
1.03	Connect the exhaust pipe above in item above using steel pipes of adequate diameter, and flexible piping off engine exhaust manifold complete with heavy duty silencer	1	ltem		
1.04	Complete earthing of generating set to electrical engineer's approval (inclusive of manhole with watertight cover)	1	ltem		
	SUB TOTAL C/F TO COLLECTION PAGE				

	BILL NO.3 SCHEDULE 2- AMF CONTROL PANEL							
ITEM	DESCRIPTION	QTY	UNIT	RATE (KSHS)	AMOUNT (KSHS)			
	Supply, deliver to site, install, test and commission the following:							
2.01	Electrical control panel complete with suitable rated incoming MCCBs and contactors for Automatic change over operation and complete with all other control accessories as described in the particular specifications	1	No					
2.02	Suitable rated manual by-pass switch with clearly labeled NORMAL-OFF-BYPASS positions, and shall such be wired that when the switch is on either OFF or BYPASS position, the generator shall receive no signal to start	1	No.					
2.03	240V AC/12V DC trickle battery charger as specified in the specifications. The trickle charger shall charge the battery when the set is on IDLE mode, otherwise when the set is RUNNING, the battery shall be charged by the generator charger. Wiring shall be done such that the two chargers shall not operate at the same time.	1	No.					
2.40	24 volts battery as specified in the particular specifications	2	No.					
2.04	Amoured cables complete with glands and pvc sleeves (from the Generator to the control panel):							
	<ul> <li>(a) 35 mm sq. 4 core PVC/SWA/PVC copper cable</li> <li>(b) 2.5mm<sup>2</sup> 4 core, PVC/SWA/PVC copper</li> </ul>	20	LM					
	cable	20	LM					
2.05	Trenching, cable laying, Hatari tiling and backfilling for item above	15	LM					
	SUB-TOTAL C/F TO COLLECTION	PAGE						

	BILL NO.3 SCHEDULE NO 3- RECOMMENDED SPARE PARTS AND LUBRICATORS							
ITEM	DESCRIPTION	QTY	UNIT	RATE (KSHS)	AMOUNT (KSHS)			
	For the supply to the site of the following spare parts and lubricators:							
3.01	Oil Filters	4	No					
3.02	Air Filters	4	No					
3.03	Injector set to suit the generating set	1	No					
3.04	Set of Fan belts to suit the generating set	1	No					
3.05	20 litres container of sump oil of grade*	1	No					
3.06	2 kilogram tin greases of grade*	1	No					
3.07	10 litre plastic container of distilled water	1	No					
3.08	Any other spare parts recommended by Tenderer							
	*The tenderer to fill in the Grade quality to be supplied							
	**The tenderer to fill in the details and price of items but the price not to be included in total carried forward to summary page							
	SUB-TOTAL C/F TO COLLECTION	PAGE						

	BILL NO.3 SCHEDULE 4 - TOOLS TO BE SUPPLIED WITH THE SET						
ITEM	DESCRIPTION	QTY	UNIT	RATE (KSHS)	AMOUNT (KSHS)		
	Supply, deliver to site the following:				, ,		
4.01	Metal tool box with lock and two keys	1	No				
4.02	Set of 8 No. Chrome vanadium ring spanners in sizes to suit the set	1	No				
4.03	Set of 3 screwdrivers, 75mm, 200mm and 300mm plus one 200mm Philips type	1	No				
4.04	- ditto -but open ended spanners	1	No				
4.05	Set of feeler gauges	1	No				
4.06	Grease gun to suit greasing points	1	No				
4.07	Oil can, trigger type	1	No				
	SUB-TOTAL C/F TO THE COLLECTION	N PAGE					

175. 1	BILL NO.3 SCHEDULE 5 – AUXILIARY FUEL TANK						
ITEM	DESCRIPTION	QTY	UNIT	RATE (KSHS)	AMOUNT (KSHS)		
5.01	Supply, deliver to site and install, to the approval of the project manager, and connect to the daily service base/belly fuel tank, a 2,000 litres capacity auxiliary fuel tank with level indicator. The tank is to be CYLINDRICAL complete with stand and all interconnecting G.I pipe work.	1	No				
5.02	Supply, install, test and commission a 240V AC fuel booster pump complete with a suitable rated motor DOL starter, all control accessories and G. I piping	1	ltem				
5.03	Supply, install, test and commission a manually operated fuel pump complete with all interconnecting accessories and G. I piping	1	ltem				
5.04	Supply and deliver to site generator diesel	1,500	Ltrs				
	SUB-TOTAL C/F TO COLLECTION						

	COLLECTION PAGE FOR GENERATING SET					
ITEM	DESCRIPTION	AMOUNT (KSHS)				
A	Sub total B/F from SCHEDULE No. 1 - <b>50 KVA GENERATOR SET</b>					
В	Sub total B/F from SCHEDULE No. 2 - A.M.F. CONTROL PANEL					
С	Sub total B/F from SCHEDULE No. 3- <b>RECOMMENDED SPARE PARTS AND LUBRICATORS</b>					
D	Sub total B/F from SCHEDULE No. 4 -TOOLS TO BE SUPPLIED WITH THE SET					
Е	Sub total B/F from SCHEDULE No. 5- AUXILIARY FUEL TANK					
	SUB TOTAL C/F SUMMARY PAGE					

	BILL NO. 4- ENGINEER'S STATIONERY							
ITEM	DESCRIPTION	QTY	TINU	RATE	AMOUNT			
1.01	Photocopy paper A4 (80gm3) white	10	Ream					
1.02	Photocopy paper A3 (80g/cm3) white	1	Ream					
1.03	Printer cartridge 26A	2	No					
1.04	HP laser Jet pro printer M420-M403 Series	1	No					
1.05	Toner cartridge for above item	5	No.					
	SUB TOTAL C/F TO COLLECTION SUMMARY							

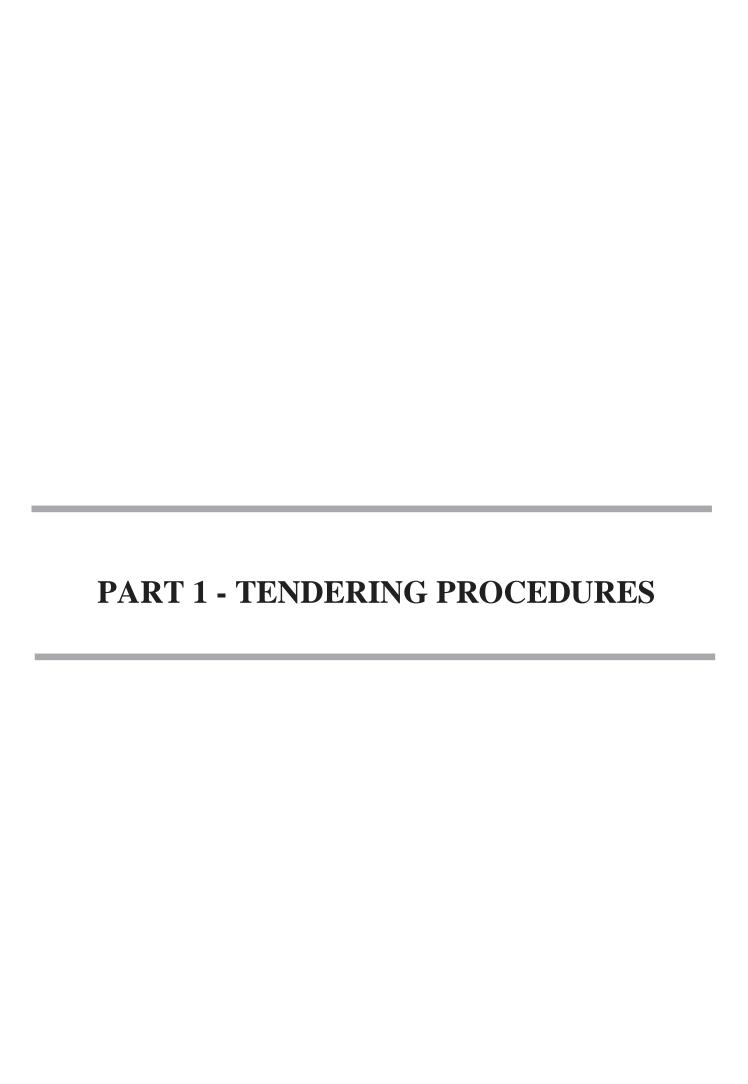
	SUMMARY PAGE	
ITEM	DESCRIPTION	AMOUNT (KShs
1.00	Sub total B/F from BILL No.1 PRELIMINARIES	
2.00	Sub total B/F from BILL No.2 ELECTRICAL INSTALLATION WORKS	
3.00	Sub total B/F from BILL No.3: GENERATOR INSTALLATION SYSTEM	
4.00	Sub total B/F from BILL No.3- STATIONERY	
5.00	Provision Sum for service line and 3 phase power meter connection	500,000.00
6.00	Allow for 4 sets of 'AS INSTALLED DRAWINGS'	
7.00	Contingency Sum	600,000.0
	TOTAL	

ure	Date
PIN NoVA	T Certificate No
ness	Address
Signature of witness	Date

MECHANICAL INSTALLATION WORKS		
	MECHANICAL INSTALLATION WORKS	

# COMPLETION OF PROPOSED CONSTRUCTION OF A FISH BANDA AT MALINDI.

MECHANICAL WORKS - EVALUATION AND QUALIFICATION CRITERIA



#### SECTION III - EVALUATION AND QUALIFICATION CRITERIA

#### 1. General Provision

Wherever a Tenderer is required to state a monetary amount, Tenderers should indicate the Kenya Shilling equivalent using the rate of exchange determined as follows:

- a) For construction turnover or financial data required for each Year-Exchange rate prevailing on the last day of the respective calendar year (in which the amounts for that year is to be converted) was originally established.
- b) Value of single Contract-Exchange rate prevailing on the date of the contract signature.
- c) Exchange rates shall be taken from the publicly available source identified in the ITT. Any error in determining the exchange rates in the Tender may be corrected by the Procuring Entity.

This section contains the criteria that the Employer shall use to evaluate tender and qualify tenderers. No other factors, methods or criteria shall be used other than specified in this tender document. The Tenderer shall provide all the information requested in the forms included in Section IV, Tendering Forms. The Procuring Entity should use **the Standard Tender Evaluation Report for Goods and Works** for evaluating Tenders.

#### **Evaluation and contract award Criteria**

The Procuring Entity shall use the criteria and methodologies listed in this Section to evaluate tenders and arrive at the Lowest Evaluated Tender. The tender that (i) meets the qualification criteria, (ii) has been determined to be substantially responsive to the Tender Documents, and (iii) is determined to have the Lowest Evaluated Tender price shall be selected for award of contract.

#### 2. Preliminary examination for Determination of Responsiveness

The Procuring Entity will start by examining all tenders to ensure they meet in all respects the eligibility criteria and other requirements in the ITT, and that the tender is complete *in all* aspects in meeting the requirements of "Part 2–Procuring Entity's Services Requirements", including checking for tenders with unacceptable errors, abnormally low tenders, abnormally high tenders and tenders that are front loaded. The Standard Tender Evaluation Report for Goods and Works for evaluating Tenders provides clear guidelines on how to deal with review of these requirements. Tenders that do not pass the Preliminary Examination will be considered irresponsive and will not be considered further.

S/No	PRELIMINARY EVALUATION CRITERIA / MANDATORY REQUIREMENTS		
Mechani	Mechanical Installation Works		
MR1	Company Certificate of incorporation/registration;		
MR2	Valid Tax Compliance Certificate;		
MR3	Current certificate of Registration with National Construction Authority (NCA 5 and above)		
	in Sanitary Fittings, Plumbing & Drainage Installation Works;		
MR4	Current and Valid NCA contractor's practicing licence		

## TECHNICAL EVALUATION

At this stage technical evaluation shall be done by comparing each tender to the technical requirements in the tender document

Item	Description	YES/NO
1.	Compliance with Technical Specifications (Note: See Compliance to Technical Specifications section on the next page )	
2.	Qualification and Experience of Key Personnel	
	Academic Qualification and Experience (Provide evidence)	
	a) Director of the firm	
	Holder of at least a diploma with 5 years' experience in Mechanical Engineering field	
	b) Project Manager	
	Holder of at least a degree with 5 years' experience in Mechanical Engineering field	
	c) At least 3 No artisans	
	Holder of at least a certificate with 5 years' experience in relevant Engineering field	
	The tenderer MUST fill the forms listed below in the format provided and attach the	
	necessary qualification certificates:	
	1. Form PER - 1 Contractor's Representative and Key Personnel Schedule	
	2. Form PER - 2 Resume and Declaration - Contractor's Representative and Key Personnel.	
3.	Experience of the firm in similar services: Mechanical Installation Works	
	a) Provide Three (3No.) projects of similar nature, complexity and magnitude) between the	
	Period 2019 – 2023: ( <b>Provide evidence</b> )	
	The tenderer MUST fill the forms listed below in the format provided	
	1. Form EXP – 3.4 Current contract commitments/works in progress	
	2. Form EXP – 4.1 General Construction and contract Experience	
	3. Form EXP – 4.2.a Specific and Contract Management Experience	
	4. Form EXP – 4.2.b Construction Experience and Key Activities	
	QUALIFIED YES / NO	
	QUALIFIED IES/NO	

## **COMPLIANCE TO TECHNICAL SPECIFICATIONS**

Tenderers shall submit offers that comply with the requirements of the tendering documents, including the basic technical design as indicated in the Drawings and Specifications. Tenderers shall be required;

- a) On compliance with Technical Specifications, bidders shall supply equipment/items that comply with the technical specifications set out in the bid document. In this regard, the bidders will be required to submit relevant technical brochures/catalogues with the tender document, highlighting (using a mark-pen or highlighter) the Catalogue Number/model of the proposed items. Such brochures/catalogues should indicate comprehensive relevant data of the proposed equipment/items which should include but not limited to the following:
  - (i) Standards of manufacture;
  - (ii) Performance ratings/characteristics/ features;
  - (iii) Material of manufacture;
  - (iv) Electrical power ratings; and
  - (v) All other requirements as indicated in the technical specifications of the bid.

The bid will then be analyzed, using the information in the technical brochures, to determine compliance with <u>key technical specifications</u> for the works/items as indicated in the tender document.

The tenderer shall fill in the Technical Schedule as specified in the tender document for Equipment and Items indicating the Model/Make/Manufacturer and catalogue numbers of the Items/Equipments they propose to supply. Bidders not complying with any of the <u>key technical specifications</u> shall be considered noncompliant to the technical specifications while those meeting all the key technical specifications shall be considered compliant.

Compliance in this section shall be as shown below:

Descri	ption	COMPLIANT /
		NON-
		COMPLIANT
Comp	liance with Technical Specifications	
(Note:		
1)	Tender Evaluation Committee to evaluate compliance to all technical specifications for the Mechanical Installation Works as detailed in the Particular specifications of this document	
2)	Bidders who do not highlight catalogue number and model of the proposed items shall be considered non-compliant.	
3)	Non-compliance to any of the specifications shall render the whole system non-compliant	

#### **SECTION V - SPECIFICATIONS**

Notes for preparing Specifications

- 1. Specifications must be drafted to present a clear and precise statement of the required standards of materials, and workmanship for tenderers to respond realistically and competitively to the requirements of the Procuring Entity and ensure responsiveness of tenders. The Specifications should require that all materials, plant, and other supplies to be permanently incorporated in the Works be new, unused, of the most recent or current models, and incorporating all recent improvements in design and materials unless provided otherwise in the Contract. Where the Contractor is responsible for the design of any part of the permanent Works, the extent of his obligations must be stated.
- 2. Specifications from previous similar projects are useful and may not be necessary to re-write specifications for every Works Contract.
- 3. There are considerable advantages in standardizing **General Specifications** for repetitive Works in recognized public sectors, such as high ways, urban housing, irrigation and water supply. The General Specifications should cover all classes of workmanship, materials and equipment commonly involved in constructions, although not necessarily to be used in a particular works contract. Deletions or addenda should then adapt the General Specifications to the particular Works.
- 4. Care must be taken in drafting Specifications to ensure they are not restrictive. In the Specifications of standards for materials, plant and workmanship, existing Kenya Standards should be used as much as possible, otherwise recognized international standards may also be used.
- 5. The Procuring Entity should decide whether technical solutions to specified parts of the Works are to be permitted. Alternatives are appropriate in cases where obvious (and potentially less costly) alternatives are possible to the technical solutions indicated in tender documents for certain elements of the Works, taking into consideration the comparative specialized advantage of potential tenderers.
- 6. The Procuring Entity should provide a description of the selected parts of the Works with appropriate reference to Drawings, Specifications, Bills of Quantities, and Design or Performance criteria, stating that the alternative solutions shall be at least structurally and functionally equivalent to the basic design parameters and Specifications.
- 7. Such alternative solutions shall be accompanied by all information necessary for a complete evaluation by the Procuring Entity, including drawings, design calculations, technical specifications, breakdown of prices, proposed construction methodology, and other relevant details. Technical alternatives permitted in this manner shall be considered by the Procuring Entity each on its own merits and independently of whether the tenderer has priced the item as described in the Procuring Entity's design included with the tender documents.

GENERAL MECHANICAL SPECIFICATONS

#### GENERAL MECHANICAL SPECIFICATION

#### 2.1 General

This section specifies the general requirement for plant, equipment and materials forming part of the Sub-contract Works and shall apply except where specifically stated elsewhere in the Specification or on the Contract Drawings.

## 2.2 Quality of Materials

All plant, equipment and materials supplied as part of the Sub-contract Works shall be new and of first-class commercial quality, shall be free from defects and imperfections and where indicated shall be of grades and classifications designated herein.

All products or materials not manufactured by the Sub-contractor shall be products of reputable manufacturers and so far as the provisions of the Specification is concerned shall be as if they had been manufactured by the Sub-contractor.

Materials and apparatus required for the complete installation as called for by the Specification and Contract Drawings shall be supplied by the Sub-contractor unless mention is made otherwise.

Materials and apparatus supplied by others for installation and connection by the Sub-contractor shall be carefully examined on receipt. Should any defects be noted, the Sub-contractor shall immediately notify the Engineer.

Defective equipment or that damaged in the course of installation or tests shall be replaced as required to the approval of the Engineer.

## 2.3 Regulations and Standards

The Sub-contract Works shall comply with the current editions of the following:

- a) The Kenya Government Regulations.
- b) The United Kingdom Institution of Electrical Engineers (IEE) Regulations for the Electrical Equipment of Buildings.
- c) The United Kingdom Chartered Institute of Building Services Engineers (CIBSE) Guides.
- d) British Standard and Codes of Practice as published by the British Standards Institution (BSI)
- e) The Local Council By-laws.
- f) The Electricity Supply Authority By-laws.
- g) Local Authority By-laws.
- h) The Kenya Building Code Regulations.
- i) The Kenya Bureau of Standards

## 2.4 Electrical Requirements

Plant and equipment supplied under this Sub-contract shall be complete with all necessary motor starters, control boards, and other control apparatus. Where control panels incorporating several starters are supplied, they shall be complete with a main isolator.

The supply power up to and including local isolators shall be provided and installed by the Electrical Sub-contractor. All other wiring and connections to equipment shall form part of this Sub-contract and be the responsibility of the Sub-contractor.

The Sub-contractor shall supply three copies of all schematic, cabling and wiring diagrams for the Engineer's approval.

The starting current of all electric motors and equipment shall not exceed the maximum permissible starting currents described in the Kenya Power and Lighting Company (KPLC) By-laws.

All electrical plant and equipment supplied by the Sub-contractor shall be rated for the supply voltage and frequency obtained in Kenya, that is 415 Volts, 50Hz, 3-Phase or 240Volts, 50Hz, 1-phase.

Any equipment that is not rated for the above voltages and frequencies shall be rejected by the Engineer.

## 2.5 Transport and Storage

All plant and equipment shall, during transportation be suitably packed, crated and protected to minimize the possibility of damage and to prevent corrosion or other deterioration.

On arrival at site all plant and equipment shall be examined and any damage to parts and protective priming coats made good before storage or installation.

Adequate measures shall be taken by the Sub-contractor to ensure that plant and equipment do not suffer any deterioration during storage.

Prior to installation all piping and equipment shall be thoroughly cleaned.

If, in the opinion of the Engineer any equipment has deteriorated or been damaged to such an extent that it is not suitable for installation, the Sub-contractor shall replace this equipment at his own cost.

## 2.6 Site Supervision

The Sub-contractor shall ensure that there is an English-speaking supervisor on the site at all times during normal working hours.

#### 2.7 Installation

Installation of all special plant and equipment shall be carried out by the Sub-contractor under adequate supervision from skilled staff provided by the plant and equipment manufacturer or his appointed agent in accordance with the best standards of modern practice and to the relevant regulations and standards described under Clause 2.03 of this Section.

## 2.8 Testing

#### 2.8.1 General

The Sub-contractor's attention is drawn to Part 'C' Clause 1.38 of the "Preliminaries and General Conditions".

## 2.8.2 Material Tests

All material for plant and equipment to be installed under this Sub-contract shall be tested, unless otherwise directed, in accordance with the relevant B.S Specification concerned.

For materials where no B.S. Specification exists, tests are to be made in accordance with the best modern commercial methods to the approval of the Engineer, having regard to the particular type of the materials concerned.

The Sub-contractor shall prepare specimens and performance tests and analyses to demonstrate conformance of the various materials with the applicable standards.

If stock material, which has not been specially manufactured for the plant and equipment specified is used, then the Sub-contractor shall submit satisfactory evidence to the Engineer that such materials conform to the requirements stated herein in which case tests of material may be partially or completely waived.

Certified mill test reports of plates, piping and other materials shall be deemed acceptable.

## 2.8.3 Manufactured Plant and Equipment – Work Tests

The rights of the Engineer relating to the inspection, examination and testing of plant and equipment during manufacture shall be applicable to the Insurance Companies or Inspection Authorities so nominated by the Engineer.

The Sub-contractor shall give two weeks' notice to the Engineer of the manufacturer's intention to carry out such tests and inspections.

The Engineer or his representative shall be entitled to witness such tests and inspections. The cost of such tests and inspections shall be borne by the Sub-contractor.

Six copies of all test and inspection certificates and performance graphs shall be submitted to the Engineer for his approval as soon as possible after the completion of such tests and inspections.

Plant and equipment which is shipped before the relevant test certificate has been approved by the Engineer shall be shipped at the Sub-contractor's own risk and should the test and inspection certificates not be approved; new tests may be ordered by the Engineer at the Sub-contractor's expense.

## 2.8.4 Pressure Testing

All pipe work installations shall be pressure tested in accordance with the requirements of the various sections of this Specification. The installations may be tested in sections to suit the progress of the works but all tests must be carried out before the work is buried or concealed behind building finishes. All tests must be witnessed by the Engineer or his representative and the Sub-contractor shall give 48 hours' notice to the Engineer of his intention to carry out such tests.

Any pipe work that is buried or concealed before witnessed pressure tests have been carried out shall be exposed at the expense of the Sub-contractor and the specified tests shall then be applied.

The Sub-contractor shall prepare test certificates for signature by the Engineer and shall keep a progressive and up-to-date record of the section of the work that has been tested.

## 2.8.5 Shop drawings

Before manufacture or Fabrication is commenced the contractor shall submit Two copies of detailed drawings of all water tanks, fire hose reel pump, water booster pump and any other equipment including their components showing all pertinent information including sizes, capacities, construction details, etc., as may be required to determine

the suitability of the equipment for the approval of the Engineer. Approval of the detailed drawings shall not relieve the contractor of the full responsibility of errors or the necessity of checking the drawings himself or of furnishing the materials and equipment and performing the work required by the plans and specifications.

## 2.9 Colour Coding

Unless stated otherwise in the Particular Specification all pipe work shall be color coded in accordance with the latest edition of B.S 1710 and to the approval of the Engineer or Architect.

## 2.10 Welding

#### 2.10.1 Preparation

Joints to be made by welding shall be accurately cut to size with edges sheared, flame cut or machined to suit the required type of joint. The prepared surface shall be free from all visible defects such as lamination, surface imperfection due to shearing or flame cutting operation, etc., and shall be free from rust scale, grease and other foreign matter.

## 2.10.2 Method

All welding shall be carried out by the electric arc processing using covered electrodes in accordance with B.S. 639.

Gas welding may be employed in certain circumstances provided that prior approval is obtained from the Engineer.

## 2.10.3 Welding Code and Construction

All welded joints shall be carried out in accordance with the following Specifications:

## a) Pipe Welding

All pipe welds shall be carried out in accordance with the requirements of B.S.806.

## b) General Welding

All welding of mild steel components other than pipework shall comply with the general requirements of B.S. 1856.

#### 2.10.4 Welders Qualifications

Any welder employed on this Sub-contractor shall have passed the trade tests as laid down by the Government of Kenya.

The Engineer may require to see the appropriate to see the appropriate certificate obtained by any welder and should it be proved that the welder does not have the necessary qualifications the Engineer may instruct the Sub- contractor to replace him by a qualified welder.

R SPECIFICAT AINAGE INST	PLUMBING AI WORK	ΝD

## 3.1 GENERAL

## SITE LOCATION

The site of the proposed works is at KISM Ruaraka, Nairobi County.

#### **SCOPE OF WORKS**

The works to be carried out under this sub-contract comprise supply, installation, testing and commissioning of the following: -

## a) Plumbing and drainage installation works

#### **BROCHURES FOR DEVICES**

For consideration and qualification tenderers shall, at their own cost, provide coloured manufacturer's brochures detailing technical literature and specifications where applicable. This section specifies the general requirements for plant, equipment and materials forming part of the plumbing and drainage installations.

## 3.2 MATERIALS AND STANDARDS

## 3.2.1 Pipework and Fittings

Pipework materials are to be used as follows:

## a) Polypropylene Pipes –Random (PP-R) Type 3

PP-R type3 pipe work shall be manufactured in accordance with B.S. 7291part 2001. Dimensions and quality of PP-R Pipes shall be in accordance with DIN 8077 and pipelines in plastics materials joints, Components parts, Installation to be in accordance DIN 16928. Joints and fittings to be in accordance DIN16962.

## b) <u>Galvanized Steel Pipework</u>

Galvanized steel pipe work up to 65mm nominal bore shall be manufactured in accordance with B.S. 1387 Medium Grade, with tapered pipe threads in accordance with B.S. 21. All fittings shall be malleable iron and manufactured in accordance with B.S. 143.

Pipe joints shall be screwed and socketed and sufficient coupling unions shall be allowed so that fittings can be disconnected without cutting the pipe. Running nipples and long screws shall not be permitted unless exceptionally approved by the Engineer.

Galvanized steel pipe work, 80mm nominal bore up to 150mm nominal bore shall be manufactured to comply in all respects with the specification for 65mm pipe, except that screwed and bolted flanges shall replace unions and couplings for the jointing of pipes to valves and other items of plant. All flanges shall comply with the requirements of B.S. 10 to the relevant classifications contained hereinafter under Section 'C' of the Specification.

Galvanizing shall be carried out in accordance with the requirements of B.S. 1387 and B.S. 143 respectively.

## c) Copper Tubing

All copper tubing shall be manufactured in accordance with B.S. 2871 from C.160 'Phosphorous De-oxidized Non-Arsenical Copper' in accordance with B.S. 1172.

Pipe joints shall be made with soldered capillary fittings and connections to equipment shall be with compression fittings manufactured in accordance with B.S. 864.

#### d) CPVC Piping

PVC (polyvinyl chloride) that has been chlorinated via a free radical chlorination reaction. CPVC is produced by adding chlorine to PVC in a water slurry or fluidized bed chlorination

process. The chlorination reaction is initiated by ultraviolet light. The chlorinated PVC is compounded with ingredients necessary for the desired properties for further processing.

The chlorine added to PVC gives CPVC higher temperature performance and improved fire and corrosion resistance.

Should conform to ASTM D2846 standard and ASTM F441 Standard for chlorinated poly vinyl chloride pipes.

Short copper connection tubes between galvanized pipe work and sanitary fitments shall not be used because of the risk of galvanic action.

If, as may occur in certain circumstances, it is not possible to make the connection in any way than the use of copper tubing, then a brass straight connector shall be positioned between the galvanized pipe and the copper tube in order to prevent direct contact.

## e) P.V.C. (Hard) Pressure Pipes and Fittings

All P.V.C. pipes and fittings shall be manufactured in accordance with B.S. 3505: 1968. Jointing

The method of jointing to be employed shall be that of solvent welding, using the pipe and manufacturer's approved cement. Seal ring joint shall be introduced where it is necessary to accommodate thermal expansion.

## **Testing**

Pipelines shall be tested in sections under an internal water pressure normally one and a half times the maximum allowable working pressure of the class of pipe used. Testing shall be carried out as soon as practical after laying and when the pipeline is adequately anchored. Precautions shall be taken to eliminate all air from the test section and to fill the pipe slowly to avoid risk of damage due to surge.

## f) A.B.S. Waste System

Where indicated on the Drawings and Schedules, the Sub-contractor shall supply and fix A.B.S. waste pipes and fittings.

The pipes, traps and fittings shall be in accordance with the relevant British Standards, including B.S. 3943, and fixed generally in accordance with manufacturer's instructions and B.S. 5572: 1978.

Jointing of pipes shall be carried out by means of solvent welding, the manufacturer's instructions and B.S. 5572: 1978.

Jointing of pipes shall be carried out by means of solvent welding. The manufacturer's recommended method of joint preparation and fixing shall be followed.

Standard brackets, as supplied for use with this system, shall be used wherever possible. Where the building structure renders this impracticable the Sub-contractor shall provide purpose made supports, centers of which shall not exceed one meter.

Expansion joints shall be provided as indicated. Supporting brackets and pipe clips shall be fixed on each side of these joints.

## g) PVC Soil System

The Sub-contractor shall supply and fix PVC soil pipes and fittings as indicated on the Drawings and Schedules.

Pipes and fittings shall be in accordance with relevant British Standards, including B.S. 4514 and fixed to the manufacturer's instructions and B.S. 5572.

The soil system shall incorporate synthetic rubber gaskets as provided by the manufacturer whose fixing instructions shall be strictly adhere to.

Connections to WC pans shall be effected by the use of a WC connector, gasket and cover, fixed to suit pan outlet.

Suitable supporting brackets and pipe clips shall be provided at maximum of one metre centres.

The Sub-contractor shall be responsible for the joint into the Gully Trap on Drain as indicated on the Drawings.

## 3.2.2 Valves

## a) <u>Draw-off Taps and Stop Valves (Up to 50mm Nominal Bore)</u>

Draw-off taps and valves up to 50mm nominal bore, unless otherwise stated or specified for attachment or connection to sanitary fitment shall be manufactured in accordance with the requirements of B.S.1010.

## b) Gate Valves

All gate valves 80mm nominal bore and above, other than those required for fitting to buried water mains shall be of cast iron construction, in accordance with the requirements of B.S. 3464. All gate valves required for fitting to bury water mains shall be of cast iron construction in accordance with the requirements of B.S.1218.

All gate valves up to and including 65mm nominal bore shall be of bronze construction in accordance with the requirements of B.S. 1952.

The pressure classification of all valves shall depend upon the pressure conditions pertaining to the site of works.

## c) Globe Valves

All globe valves up to and including 65mm nominal bore shall be of bronze construction in accordance with the requirements of B.S.3061.

The pressure classification of all globe valves shall depend upon the pressure conditions pertaining to the site of works.

## 3.2.3 Waste Fitment Traps

## a) Standard and Deep Seal P & S Traps

Where standard or deep seal traps are specified, they shall be manufactured in suitable non-ferrous materials in accordance with the full requirements of B.S. 1184.

In certain circumstances, cast iron traps may be required for cast iron baths and in these instances bath traps shall be provided which are manufactured in accordance with the full requirements of B.S.1291.

## b) Anti-Syphon Traps

Where anti-syphon traps are specified, these shall be similar or equal to the range of traps manufactured by Greenwood and Hughes Limited, Deacon Works Littles Hampton, Sussex, England.

The trade name for traps manufactured by this company is 'Grevak'.

## 3.2.4 Pipe Supports

#### a) General

This sub-clause deals with pipe supports securing pipes to the structure of buildings for above ground application.

The variety and type of support shall be kept to a minimum and their design shall be such as to facilitate quick and secure fixings to metal, concrete, masonry or wood.

Consideration shall be given, when designing supports, to the maintenance of desired pipe falls and the restraining of pipe movements to a longitudinal axial direction only.

The Sub-contractor shall supply and install all steelwork forming part of the pipe support assemblies and shall be responsible for making good damage to builders work associated with the pipe support installation.

The Sub-contractor shall submit all his proposals for pipe supports to the Engineer for approval before any erection works commence.

## b) PP-R Pipe work

The pipe work for the plumbing installation shall be Polypropylene Pipes –Random (PP-R) tubing which meets the requirements of DIN 8077 and be suitable for potable water installations.

The pipe fittings shall be PP-R pipe fittings and shall meet or exceed the requirements of DIN 16962 and DIN 16928.

All changes in direction will be with standard bends or long radius fittings.

All socket type joints shall be assembled employing solvent cements that meet or exceed the requirements of ASTM F493 and primers that meet or exceed the requirements of ASTM F656. The standard practice for safe handling of solvent cements shall be in accordance with ASTM F402. Solvent cement and primer shall be listed by NSF International for use with potable water, and approved by the pipe and fittings manufacturers.

## c) Steel and Copper Pipes and Tubes

Pipe runs shall be secured by clips connected to pipe angers, wall brackets, or trapeze type supports. 'U' bolts shall not be used as a substitute for pipe clips without the prior approval of the Engineer.

An approximate guide to the maximum permissible supports spacing in metres for steel and copper pipe and tube is given in the following table for horizontal runs.

Size Nominal Bores	Copper Tube to B.S. 659	Steel Tube to B.S. 1387
15mm	1.25m	2.0m
20mm	2.0m	2.5m
25mm	2.0m	2.5m
32mm	2.5m	3.0m
40mm	2.5m	3.0m
50mm	2.5m	3.0m
65mm	3.0m	3.5m
80mm	3.0m	3.5m
100mm	3.0m	4.0m
125mm	3.0m	4.5m
150mm	3.5m	4.5m

The support spacing for vertical runs shall not exceed one and a half times the distances given for horizontal runs.

## d) Expansion Joints and Anchors

Where practicable, cold pipework systems shall be arranged with sufficient bends and changes of direction to absorb pipe expansion providing that the pipe stresses are contained within the working limits prescribed in the relevant B.S. specification.

Where piping anchors are supplied, they shall be fixed to the main structure only. Details of all anchor design proposals shall be submitted to the Engineer for approval before erection commences.

The Sub-contractor when arranging his piping shall ensure that no expansion movements are transmitted directly to connections and flanges on pumps or other items of plant.

The Sub-contractor shall supply flexible joints to prevent vibrations and other movements being transmitted from pumps to piping systems or vice versa.

## 3.2.5 Sanitary Appliances

All sanitary appliances supplied and installed as part of the Sub-contract works shall comply with the general requirements of B.S. Code of Practice 305 and the particular requirements of the latest B.S. Specifications. They shall be as described in the bill of quantities.

## 3.2.6 Pipe Sleeves

Main runs of pipework are to be fitted with sleeves where they pass through walls and floors. Generally, the sleeves shall be of P.V.C. except where they pass through the structure, where they shall be mild steel. The sleeves shall have 6mm – 12mm clearance all around the pipe or for insulated pipework all around the installation. The sleeve will then be packed with slag wool or similar.

## 3.3 <u>INSTALLATION</u>

## 3.3.1 General

Installation of all pipework, valves, fittings and equipment shall be carried out under adequate supervision from skilled staff to the relevant codes and standards as specified herein. The Subcontractor shall be responsible to the Main Contractor for ensuring that all builders work associated with his piping installation is carried out in a satisfactory manner to the approval of the Engineer.

## 3.3.2 Above Ground Installation

#### a) Water Services

Before any joint is made, the pipes shall be hung in their supports and adjusted to ensure that the joining faces are parallel and any falls which shall be required are achieved without springing the pipe.

Where falls are not shown on the Contract Drawings or stated elsewhere in the Specification, pipework shall be installed parallel to the lines of the buildings and as close to the walls, ceilings, columns, etc., as is practicable.

All water systems shall be provided with sufficient drain points and automatic air vents to enable them to function correctly.

Valves and other user equipment shall be installed with adequate access for operation and maintenance.

Where valves and other operational equipment are unavoidably installed beyond normal reach or in such position as to be difficult to reach from a small step ladder, extension spindles with floor or wall pedestals shall be provided.

Screwed piping shall be installed with sufficient number of unions to facilitate easy removal of valves and fittings, and to enable alterations of pipework to be carried out without the need to cut the pipe.

Full allowances shall be made for the expansion and contraction of pipework, precautions being taken to ensure that any force produced by the pipe movements are not transmitted to valves, equipment or plant.

All screwed joints to piping and fittings shall be made with P.T.F.E. tape.

The test pressure shall be maintained by the pump for about one hour and if there is any leakage, it shall be measured by the quantity of water pumped into the main in that time. A general leakage of 4.5 litres per 25mm of diameter, per 1.6 kilometres per 24 hours per 30 metres head, may be considered reasonable but any visible individual leak shall be repaired.

## b) Sanitary Services

Soil, waste and vent pipe system shall be installed in accordance with the best standard of modern practice as described in B.S. 5572 to the approval of the Engineer.

The Sub-contractor shall be responsible for ensuring that all ground waste fittings are discharged to a gully trap before passing to the sewer via a manhole.

The Sub-contractor shall provide all necessary rodding and inspection facilities within the draining system in positions where easy accessibility is available.

Where a branch requires rodding facilities in a position to which normal access is unobtainable, then that branch shall be extended so as to provide a suitable purpose made rodding eye in the nearest adjacent wall or floor to which easy access is available.

The vent stacks shall terminate above roof level and where stack passes through roof, a weather skirt shall be provided. The Sub-contractor shall be responsible for sealing the roof after installation of the stacks.

The open end of each stack shall be fitted with a plastic coated or galvanized steel wire guard. Access for rodding and testing shall be provided at the foot of each stack.

## c) Sanitary Appliances

All sanitary appliances associated with the Sub-contract works shall be installed in accordance with the best standard of modern practice as described in C.P. 305 to the approval of the Engineer.

#### **TESTING AND INSPECTION**

## 3.4. Site Tests – Pipework Systems

## a) Above Ground Internal Water Services Installation

All water service pipe system installed above ground shall be tested hydraulically for a period of ten hours to not less than one and half times to design working pressure.

If preferred, the Sub-contractor may test the pipelines in sections. Any such section found to be satisfactory need not be the subject of a further test when system has been completed, unless specifically requested by the Engineer.

During the test, each branch and joint shall be examined carefully for leaks and any defects revealed shall be made good by the Sub-contractor and the section re-tested.

The Sub-contractor shall take all necessary precautions to prevent damage occurring to special valves and fittings during the tests. Any item damaged shall be repaired or replaced at the Sub-contractor's expenses.

## b) Above Ground Soil Waste and Ventilation System

All soil, waste and ventilating pipe system forming part of the above ground installation, shall be given appropriate test procedures as described in B.S. 5572, 1972.

Smoke tests on above ground soil, waste and ventilating pipe system shall not be permitted. Pressure tests shall be carried out before any work which is to be concealed is finally enclosed. In all respects, tests shall comply with the requirements of B.S. 5572.

#### 3.4.1. Site Test – Performance

Following satisfactory pressure test on the pipework system operational tests shall be carried out in accordance with the relevant B. S. Code of practice on the systems as a whole to establish that special valves, gauges, control, fittings, equipment and plant are functioning correctly to the satisfaction of the Engineer.

All hot water pipework shall be installed with pre-formed fibre glass lagging to a thickness of 25mm where the pipe runs above a false ceiling or in areas where the ambient temperature is higher than normal with the result that pipe "sweating", due to condensation will cause nuisance.

All lagged pipes which run in a visible position after erection shall be given a canvas cover and prepared for painting as follows:

- i) Apply a coating of suitable filler until the canvas weave disappears and allow to dry.
- ii) Apply two coats of an approved paint and finish in suitable gloss enamel to colors approved by the Engineer.

All lagging for cold and hot water pipes erected in crawlways, ducts and above false ceiling which after erection are not visible from the corridors of rooms, shall be covered with a reinforced aluminium foil finish banded in colours to be approved by the Engineer.

In all respects, unless otherwise stated, the hot and cold-water installation shall be carried out in accordance with the best standard of modern practice and described in C.P.342 and C.P.310 respectively to the approval of the Engineer.

The test pressure shall be applied by means of a manually operated test pump or, in the case of long main or mains of large diameter, by a power-driven test pump which shall not be left unattended. In either case precautions shall be taken to ensure that the required pressure is not exceeded.

Pressure gauges should be recalibrated before the tests.

The Sub-contractor shall be deemed to have included in his price for all test pumps, and other equipment required under this specification.

The test pressure shall be one and a half times the maximum working pressure except where a pipe is manufactured from a material for which the relevant B.S. specification designates a maximum test pressure.

#### 3.5 STERILISATION OF COLD-WATER SYSTEM

All water distribution system shall be thoroughly sterilized and flushed out after the completion of all tests and before being fully commissioned for handover.

The sterilization procedures shall be carried out by the Sub-contractor in accordance with the requirements of B.S. Code of Practice 301, Clause 409 and to the approval of the Engineer.



## 4.0 GENERAL

The particular specification details the requirements for the supply and installation and commissioning of the Portable Fire Extinguishers and Boosted Hose Reel System. The Subcontractor shall include for all appurtenances and appliances not necessarily called for in this specification or shown on the contract drawings but which are necessary for the completion and satisfactory functioning of the works.

If in the opinion of the Sub-contractor there is a difference between the requirements of the Specifications and the Contract Drawings, he shall clarify these differences with the Engineer before tendering.

#### 4.1 SCOPE OF WORKS

The Sub-contractor shall supply, deliver, erect, test and commission all the portable fire extinguishers and Hose Reel which are called for in these Specifications and as shown on the Contract Drawings.

## 4.2 WATER/CO2 EXTINGUISHERS

These shall be 9-litre water filled CO2 cartridge operated portable fire extinguishers and shall comply with B.S. 1382: 1948 and to the requirements of B.S.4523: 1977. Unless manufactured with stainless steel, bodies shall have all internal surfaces completely coated with either a lead tin, lead alloy or zinc applied by hot dipping. There shall be no visibly uncoated areas.

The extinguishers shall be clearly marked with the following:

- a) Method of operation.
- b) The words 'WATER TYPE' (GAS PRESSURE) in prominent letters.
- c) Name and address of the manufacturer or responsible vendor.
- d) The nominal charge of the liquid in imperial gallons and litres.
- e) The liquid level to which the extinguisher is to be charged.
- f) The year of manufacture.
- g) A declaration to the effect that the extinguisher has been tested to a pressure of 24.1 bar (350 psi.).
- h) The number of British Standard 'B.S' 1382 or B.S. 5423: 1977.

## 4.3 PORTABLE CARBON DIOXIDE FIRE EXTINGUISHERS

These shall be portable carbon dioxide fire extinguishers and shall comply with B.S. 3326: 1960 and B.S. 5423: 1977.

The body of extinguisher shall be a seamless steel cylinder manufactured to one of the following British Standards; B.S. 401 or B.S. 1288.

The filling ratio shall comply with B.S. 5355 with valves fittings for compressed gas cylinders to B.S.341. Where a hose is fitted it shall be flexible and have a minimum working pressure of 206.85 bar (3000 p.s.i.). The hose is not to be under internal pressure until the extinguisher is operated.

The nozzle shall be manufactured of brass gunmetal, aluminium or stainless steel and may be fitted with a suitable valve for temporarily stopping the discharge if such means are not incorporated in the operating head.

The discharge horn shall be designed and constructed so as to direct the discharge and limit the entrainment of air. It shall be constructed of electrically non-conductive material.

The following markings shall be applied to the extinguishers: -

- a) The words "Carbon Dioxide Fire Extinguisher" and to include the appropriate nominal gas content.
- b) Method of operation.
- c) The words "Re-charge immediately after use".
- d) Instructions for periodic checking.

- e) The number of the British Standard B.S. 3326: 1960 or B.S. 5423.
- f) The manufacturers name or identification markings

## 4.4 DRY CHEMICAL POWDER PORTABLE FIRE EXTINGUISHER

The portable dry powder fire extinguishers shall comply with B\$3465: 1962 and B\$ 5423. The body shall be constructed to steel not less than the requirements of B\$ 1449 or aluminium to B\$ 1470: 1972 and shall be suitably protected against corrosion.

The dry powder charge shall be not-toxic and retain its free-flowing properties under normal storage conditions. Any pressurizing agent used as an expellant shall be in dry state; in particular compressed air.

The discharge tube and gas tube if either is fitted shall be made of steel, brass, copper or other not less suitable material. Where a hose is provided it shall not exceed 1,060mm and shall be acid and alkali resistant. Provision shall be made for securing the nozzle when not in use.

The extinguisher shall be clearly marked with the following information

- a) The word "Dry Powder Fire Extinguisher"
- b) Method of operation in prominent letters.
- c) The working pressure and the weight of the powder charge in Kilogram.
- d) Manufacturers name or identification mark
- e) The words "RECHARGE AFTER USE" if rechargeable type.
- f) Instructions to regularly check the weight of the pressure container (gas Cartridge) or inspect the pressure indicator on stored pressure types when fitted, and remedy any loss indicated by either.
- g) The year of manufacture.
- h) The Pressure to which the extinguisher was tested.
- i) The number of this British Standard BS 3465 or BS 5423: 1977.
- j) When appropriate complete instructions for charging the extinguisher shall be clearly marked on the extinguisher or otherwise be supplied with the refill.

#### 4.5 AIR FOAM FIRE EXTINGUISHER

These shall be of 9 litres capacity complete with refills cartridges and wall fixing brackets and complying with B.S. 5423 with the following specifications: -

Cylinder: to B.S. 1449

Necking: to be 76mm outside diameter steel EN 3A 2<sup>3</sup>/<sub>4</sub> X 8TPI female thread.

**Head cap:** to be plastic moulding acetyl resin.

CO<sub>2</sub> Cylinder: to be 75gm P.V.C coated.

**Internal Finish:** to be polythene lining on phosphate coating.

**External finish:** to be phosphated - One coat primer paint and one coat stove enamel B.S.

381 C.

## 4.6 FIRE BLANKET

The fire blanket shall be made from cloth woven with pre-asbestos yarn or any other fire proof material and to measure  $1800 \times 1210$  mm and shall be fitted with special tapes folded so as to offer instantaneous single action to release blanket from storing jacket to BS 1721.

## 4.7 SIGNAGE

## 4.7.1 Fire Exit Sign

Print Fire Exit signs on the Perspex plate, 4mm thick, with white colour background as follows:

- 1. Lettering IN RED COLOUR of not less than 50mm in height.
- 2. A pendant sign bearing words, FIRE EXIT and with a directional arrow.

The sign must be capable of being read from both approaches to exit and so is double sided.

## 4.7.2 Fire Instruction Notice

Print fire instruction on the Perspex plates with White Colour Background measuring 510mm length x 380mm width x 4mm thick as follows;

## FIRE INSTRUCTION NOTICE

In the event of fire:

- 1. Raise the alarm by actuating the nearest alarm system point, Sound Siren /gong or Shout Fire
- 2. Attack fire using the nearest available equipment
- 3. Call nearest fire Brigade or Police 999 and inform your switchboard (PABX) Operator
- 4. Ensure that all personnel not involved in firefighting evacuation to safety outside the building.
- 5. Close but DO NOT LOCK doors behind as you leave.
- 6. Evacuate the building using stairs or fire escapes. Do not use Lifts/Escalators. Walk calmly. Avoid panic. Do not stop or return for personal belongings.
- 7. Assemble as per floor outside the building for roll call

#### 5 BOOSTED HOSE REEL SYSTEM

## 5.1 General

The Particular Specification details the requirements for the supply, installation and commissioning of the hose reel installation. The hose reel installation shall comply in all respects to the requirements set out in C.O.P 5306 Part 1: 1976, B.S 5041 and B.S 5274. The System shall comprise of a pumped system.

## 5.2 Hose Reel Pumps

The fire hose reel pumps shall consist of a duplicate set of multi-line centrifugal pumps from approved manufacturers. The pumps shall be capable of delivering 5M3/hr at a running pressure of 2 bars.

The pump casing shall be of cast iron construction with the impeller shaft of stainless steel with mechanical seal.

#### 5.3 Control Panel

The control panel shall be constructed of mild steel 1.0mm thick sheet, be moisture, insect and rodent proof and shall be provided complete with circuit breakers and a wiring diagram enclosed in plastic laminate.

The pump shall be controlled by a flow switch therefore, the control panel shall include the following facilities:

- (a) 'On' push button for setting the control panel to live.
- (b) Green indicator light for indicating control panel live.
- (c) Duty / Stand-by pump auto change over.
- (d) Duty pump run green indicator light.
- (e) Stand-by pump run green indicator light.
- (f) Duty pump fail red indicator light.
- (g) Stand-by pump fail red indicator light.
- (h) Low water condition pump cut-out with red indicator light.

The pumps are to be protected by a low-level cut-out switch to prevent dry pump run when low level water conditions occur in the water storage tank.

#### 5.4 Hose Reel

The hose reel to the installation shall consist of a recessed, swing-type hose reel as Angus Fire Armour Model III or from other approved manufacturers.

The hose reel shall comply with B.S. 5274: 1975 and B.S 3161: 1970 and is to be installed to the requirements of C.P. 5306 Part 1: 1976.

The hose reel shall be supplied and installed complete with a first-aid non-kinking hose 30 or 45 meters long with a nylon spray / jet / shut-off nozzle fitted. A screw down chrome - plated globe valve to B.\$ 1010 to the inlet to the reel is to be supplied.

The orifice to the nozzle is to be not less than 4.8mm to maintain a minimum flow of 0.4 lit / sec to jet.

The hose reels shall be installed complete with electro-galvanized cabinet recessed on the wall. The hose reels shall be installed at 1.5 metres centre above the finished floor level in locations shown in the contract drawings.

#### 5.5 Pipe Work

The pipe work for the hose reel installation shall be galvanized wrought steel tubing heavy grade Class C to B.S 1387: 1967 with pipe threads to B.S 21. The pipe work and all associated fittings shall be in approved colour for fire fittings.

## 5.6 Pipe Fittings

The pipe fittings shall be wrought steel pipe fittings, welded or seamless fittings conforming to B.S. 1740 or malleable iron fittings to B.S 143.

All changes in direction will be with standard bends or long radius fittings. No elbows will be provided.

## 5.7 Non-return Valves

The non-return valves up to and including 80mm diameter shall be to B.S. 5153: 1974.

The valves shall be of cast iron construction with gunmetal seat and bronze hinge pin.

#### 5.8 Gate Valves

The gate valves up to and including 80mm diameter shall be non-rising stem and wedge disc to B.S 5154: 1974 with screwed threads to B.S. 21 tapes thread

## 5.9 Sleeves

Where pipe work passes through walls, floors or ceilings, a sleeve shall be provided one diameter larger than the diameter of the pipe, the space between them to be packed with mineral wool, to the Engineer's approval.

## 5.9.1 Earthing

The hose reel installation shall be electrically earthed by a direct earth connection. The installation of the earthing shall be carried out by the Electrical Sub- contractor.

## 5.9.2 Finish Painting

Upon completion of testing and commissioning the hose reel installation, the pipework shall be primed and finish painted with 2 No. coats of paints to the Engineer's requirements.

## 5.9.3 <u>Testing and Commissioning</u>

The hose reel installation shall be flushed out before testing to ensure that no builder's debris has entered the system. The installation is to be then tested to one and half times the working pressure of the installation to the approval of the Engineer. Simulated fault conditions of the pumping equipment are to be carried out before acceptance of the System by the Engineer.

## 5.9.4 Instruction Period

The Sub-contractor shall allow in his contract sum for instructing of the use of the equipment to the Client's maintenance staff. The period of instruction may be within the contract period but may also be required after the contract period has expired.

The period of time required shall be stipulated by the Client but will not exceed two days in which time the Client's staff shall be instructed on the operation and maintenance of the equipment.

## 5.9.5 Hose Reel Label

Print Fire Exit signs on the Perspex plate, 4mm thick, with white colour background as follows:

- 1. Lettering IN RED COLOUR of not less than 50mm in height.
- 2. A pendant sign bearing words, HOSE REEL and with a directional arrow.

The sign must be capable of being read from both approaches to exit and so is double sided.

PARTICULAR SPECIFICATIONS FOR RAIN WATER HARVESTING

## 6.0 INTRODUCTION

The specification is for rain water harvesting systems. Necessary design considerations and operation requirements are also outlined.

Rainwater harvesting is an ancient technique practiced in rural areas but now enjoying a revival even in urban areas.

Reasons for this include but is not limited to; -

- -Inherent quality of the water.
- -The need to enhance water supply by local authority's utility companies.
- -Need to reduce flooding. Harvesting the rain water reduces the flow into storm water drains.
- -Interest in reducing consumption of treated water
- -Minimal cost since the only cost incurred is in the distribution systems.

#### 6.1 **DEFINITIONS**

Within the context of this publication, the following definitions apply; -

#### 6.2 Rainwater

Water which falls from the sky.

## 6.3 Rainwater Harvesting

The collection, trapping, conveyance and storage of rain water.

## 6.4 Catchment Surface

The roof of a building or an open-sided barn used for purpose of trapping and collection of rainwater.

#### 6.5 Gutters

Channels all-round the edge of a sloping roof to collect and transport rainwater.

## 6.6 Downspouts

Conduits/pipelines that carry the water from the gutters down to the storage tank.

## 6.7 First-Flushing Diverters

A diversion valve, placed along the downspout that routes the first flow of water from the catchment surface away from the storage tank.

#### 6.8 Leaf screen

A coarse mesh placed along the gutter or the downspout that prevent the passage of debris to the storage tank.

#### 6.9 Filter

A device with a chamber filled with a filter media installed to remove finer pollutants (debris and dirt), that may have passed through the coarse leaf screen.

## 6.9.1 Storage facility.

Tanks constructed and installed for storing the harvested rainwater

**7 DESIGN OVERVIEW** of key components (Source; -CIBSE Knowledge Series on Reclaimed Water).

## 7.1 Storage Tank

The sizing of storage tanks requires assessment of the actual volume of water available and the likely demand for its use within the building.

The maximum amount of rainwater retrievable each year may be calculated from the equation:

 $Yr = Ac \times Rm \times Cr \times F$ 

Where

Yr is the annual rainwater yield (litre/year)

Ac is the collection area(m2). The plan area, rather than the slope area, available for rainwater collection.

Rm is the average annual rainfall (mm). The average annual rainfall for the particular location. Can be read in the Meteorological Weather book.

Cr is the run-off co-efficient; the percentage of water actually coming off the roof/paved area after allowing for evaporation, and absorption by the materials. See table 1 below; -

F is the fractional collector efficiency; the percentage of water captured by rainwater collection filters. Typically, between 80-90% but can be confirmed from the manufacturer.

Table 1; -Run-off co-efficient, Cr

Catchment Area	Run-off Co-efficient
Guttering around pitched	
roof;	0.8-0.9
-slate tiles	0.75-0.8
-concrete tiles	0.4-0.5
-Guttering around flat roof	
Permeable paving;	0.5-0.7
-concrete blocks with wide	0.15-0.3
joints	
-gravel covered	

## 7.2 Gutters, Downspouts etc

The sizing of gutters, gutter boxes, gutter outlets and downpipes/downspouts shall be as outlined for rainwater systems in the Plumbing Engineering Services Design Guide, Section C. However, the following table, Table 2, gives an idea about the diameter of pipe required for draining out rainwater based on rainfall intensity and roof area; -

Table2; -Sizing of Rainwater Pipe For Roof Drainage (source; National Building Code-USA)

Diameter of							
Pipe(millim	eter)	Average ra	Average rate of rainfall in mm/H(millimeters per hour)				
	50	75	100	125	150	200	
50	13.4	8.9	6.6	5.3	4.4	3.3	
65	24.1	16.0	12.0	9.6	8.0	6.0	
75	40.8	27.0	20.4	16.3	13.6	10.2	
100	85.4	57.0	42.7	34.2	28.5	21.3	
125	-	-	80.5	64.3	53.5	40.0	
150	-	-	-	-	83.6	62.7	

## 7.3 SPECIFICATIONS

## 7.3.1 Catchment Surface

As water quality is a function of the type of roof material, beside climatic conditions and the surrounding environment it is important that the catchment area material be well selected.

Suitable roofing shall be of either of the following materials; -

- i) Metal; To be either aluminum/zinc alloy-coated sheet steel (Coating with epoxy paint acceptable), galvanized iron sheet (SWG 20 to 22) or corrugated sheets
- ii) Clay/Concrete tiles.

Will contribute 10% loss of water due to texture, inefficient flow or evaporation. To reduce this the roof to be coated with a sealant or painted. This shall also prevent bacterial growth.

iii) Composite or Asphalt Shingle.

Not suitable for portable water. May be used for irrigation water.

iv) Other Materials; - these include wood Shingle, tar, gravel etc.

## 7.3.2 Gutters

These shall be continuous or seamless. For portable water, lead shall not be used as the slightly acidic rain water could dissolve lead and thus contaminate the water supply.

The gutters to be half-round PVC, Vinyl, Seamless aluminium or galvanized steel and complete with brackets, straps and other hardware necessary to fasten the gutters to the fascia.

Other materials for gutters include bamboo or betel trunks cut vertically or other locally available materials mostly used in rural traditional systems.

## 7.3.3 Downspouts

The materials for these pipes to be compatible with materials used for the gutters as described above.

## 7.3.4 First-Flushing Diverters

This shall be constructed from approved material and act as a diversion valve. Shall route the first flow of water from the catchments surface away from the storage tank. Each shall be capable of diverting a minimum of 10 gallons for every 1000 square feet of collection surface.

#### 7.3.5 Leaf screen

To remove debris that gather on the catchment, a leaf screed shall be incorporated in the system along the gutter or in the down sprout. This shall be a coarse mesh screen of approved non-corrosive material. To be in PVC, stainless steel, or galvanized steel.

Alternatively, a funnel-type downspout filter made of PVC or galvanized steel fitted with a stainless steel or brass screen should be installed.

## 7.3.6 Roof Washers

To be placed just ahead of the storage tank. To be capable of filtering small debris for portable systems.

To consist of a tank of approximate capacity 30-50 gallons with leaf strainers and a filter

## 7.3.7 Filter

For portable water the filter to be capable of removing particles of size 3 micron. A wide range of Filters from the simplest to complicated ones are available in the market. Selection shall depend on the size and complexity of the system.

## 7.4 Storage facility.

#### 7.4.1 Location

Tanks to be located as close to supply as possible to reduce the distance water is conveyed. To be either at ground level or beneath ground or partly beneath ground, but must be fully accessible for cleaning, disinfecting and servicing of the internal.

To be placed on a stable, level bed/base.

#### 7.4.2 Construction

The tank to be opaque, either upon purchase or painted later, to inhibit algae growth. The shape to be either cylindrical, rectangular or square.

The tank to be vented to prevent the build-up of gases.

The cover to be strong and secure to minimize the risk of accidents.

Underground level tank should be raised slightly above ground level to prevent the ingress of surrounding dirt or vegetation.

#### 7.4.3 Material

For portable water the tank shall be of either of the following materials; -

i) Reinforced cement concrete

The concrete to be either in situ or prefabricated. For portable system, the tank to be plastered with a high-quality approved material

ii) Ferrocement masonry,

The concrete, sand and mortar to be applied under pressure from a gun over the formwork.

iii) Plastic(polypropylene)

To mostly be installed above ground. Specially reinforced tanks will be necessary for buried installation.

iv) Metal (galvanized iron).

To be made from galvanized sheet metal or corrugated galvanized steel dipped in hot zinc for corrosion resistance.

For portable use the inside to be lined with an approved food-grade liner (e.g. polyethylene or PVC, or coated with an approved epoxy paint.

v) Fiberglass and wood tanks.

These must be lined with a food-grade liner to store portable water.

vi) Rain barrel/drum.

This to be used for simple rain water installations

PARTICULAR SPECIFICATION FOR FLAKE ICE AND COLD/CHILL ROOM MACHINES AND INSTALLATION

#### 8.1 SCOPE OF CONTRACT WORKS

The works to be carried out comprises of the supply, delivery, installation, setting to work, testing and commissioning of all materials and equipment called for in this specification and /or shown on the contract documents.

The contractor shall include for all appurtenances and appliances not particularly called for in this specification or on the contract drawings but which are necessary for the completion and satisfactory functioning of the system.

No claim for extra payment shall be accepted from the contractor for non-compliance with the above requirements.

If in the opinion of the tenderer there exists difference between the specification and the contract drawings, the tenderer shall clarify the difference with the engineer before tendering.

All the work shall be performed in a straight forward manner by competent workmen under the skilled supervision to the satisfaction of the Engineer and Client.

## 8.1.2 CLIMATIC CONDITIONS

The following climatic conditions apply at the sites of the works and all materials and equipment used shall be suitable for these conditions:-

PARAMETERS	MALINDI
Maximum Design Temperature	35℃ DB
Relative Humidity	60 - 90%

#### 8.1.3 DESIGN CONDITIONS

Design temperatures : Ice Cold Room - 1.5°C +/- 0.5°C

Compressor operating time : 16 hrs in 24 hours

Total Ice Flake Production : 5tons / 24 hrs

#### 8.1.4 PARTICULAR SCOPE OF THE WORKS

Supply, delivery, installation, testing and commissioning of the works for the corrosion-proof ice block production facility shall comprise, but not restricted to, the following:-

- Plumbing and drainage works.
- Installation of cold rooms using modular insulation panels.
- ❖ Supply of 1 No. 5 ton/24hr capacity corrosion-proof ice flake equipment.
- ❖ Supply of 9kW capacity corrosion-proof refrigeration equipment.

- ❖ Installation of associated water well pipe work and submersible pump.
- ❖ Water storage tanks and Rain water harvesting.
- ❖ Associated electro-mechanical services installations.
- Associated Electrical Works
- Control panels and bulkhead light fittings
- Testing and commissioning.

#### 8.1.5 COLD ROOMS – MODULAR PANELS

The contractor shall provide insulation to the following cold rooms:

- Ice flake production / storage room of dimensions 5,800 x 3,900 x 3000 mm high
- Fish cold room of dimensions 5800 x 3900 x 3000 m high

The cold rooms shall be of the modular principle. The insulating material shall be pre-fabricated rigid injected polyurethane foam or equal and approved with a conductivity of approximately 0.0315 W/MOC and a density of approximately 40Kgs/m3. It shall be CFC free and have a weight of approximately 14.5kg/m2. The insulating material shall be encased in sheet metal in aluminium, coloured with white lacquer and 80microns of protective film (0.63mm)

The external panels (ceiling, floor and the sides) shall be of 100mm thickness. It shall be finished with galvanized sheet with stainless steel front and on the sides.

The panels shall be double jointed for smooth assembly. Only Panels with continous joints shall be allowed. A pvc panel fastener approximately every 600mm shall be used to allow a fixed, hermetic join of panel or panels and corners.

The hygecobel fastening system, 'foster locks' or other approved system shall be used to join the panel with a 'turn and pull' movement. They shall be fixed insie by a hexagonal key. The sheet metal covers are cladded on each side and shall have a white, air proof stopper made of hard plastic which shall be highly resistant to wear and tear.

An 'emergency' exit instruction label shall be supplied.

#### 8.1.6 INSULATED DOORS

The cold rooms shall have prefabricated and insulated doors of approximate sizes size 900  $\times$  1820mm high and 1200  $\times$  1820mm high for the fish cold room and ice flake production and storage room respectively. The doors shall open clear outwards.

Door fasteners shall include spring and roller bolt type mechanism. The locking devices shall provide for the doors to be opened from both outside and inside the cold chambers.

The mullion and threshold shall be furnished with 24 volt anti-condensation safety heaters. Door jamb heaters shall be readily accessible for replacement. The heaters shall be rated at 13.1 watts/meter length, 220/240 volts.

Each door shall be complete with enough gaskets to ensure an air-tight seal. The doorjambs and silts shall be metal clad for protection and door fittings shall be chrome plated.

A non-conductive thermal break shall be provided to the doorjamb aperture. Threshold plates shall be provided in heavy duty 304 grade 18/18 stainless steel.

Stainless steel heater capping shall be secured by nylon fixings with mushroom heads for ease of cleaning. Phillips head or similar screws shall not be employed. Wires shall exit to the top of each door jamb.

## 8.1.7 FLOOR AND CEILING

Floor and ceiling panels shall be constructed generally on the same principle as wall panels but shall be furnished with extruded ABS curved edges and spherical corners of 12mm radius, integral with panels ease of cleaning. Perimeters shall be sealed to prevent ingress of water. Curved edges shall be furnished in white to match wall finish. External ABS profiled ceiling capping and corner moldings shall be supplied to exposed wall faces.

#### 8.1.8 FLOOR CONSTRUCTION

The floor interiors shall be constructed in hard wearing aluminium alloy patterned, anti-slip sheet, bonded to foam insulation.

The walk in floor shall withstand loads as specified:

- Distributed load 15.0 KN/m<sup>2</sup> minimum
- Concentrated load on 300mm x 300mm square − 9.0 KN minimum
- Additionally, floor panels shall withstand a rolling load of 250Kgs.
- Concentrated load 25mm x 25mm 325 kgs (shelving supports)
- For heavy duty trolley application, floor panels shall be reinforced to withstand a rolling load of up to 500kgs.

#### 8.1.9 FIRE REDUNDANCY

The insulation shall contain a fire retardant additive. The panels shall have been tested to:

- BS 476 Part 7 Class 1
- BS 476 Part 6 index 1 12, 1-6
- BS 435 Mean extent burnt 55mm

Mean extinction time – 57 secs

Mean burning rate – 0.9 mm/sec

The panels shall conform to the requirements of the latest edition of the Building Regulations on Fire Spread.

#### 9.1 ICE FLAKE MACHINE

This section of the specification covers the supply, delivery, installation, testing and commissioning of one (1 No) corrosion-proof 5 ton/24hrs each flake ice-making machines and accessories. The flake ice is to be used in fish boxes to keep the fish chilled during transportation to and from the facility. The work shall be performed in a straight forward manner by competent workmen under skilled supervision to the entire satisfaction of the Project Manager (PM) or his representative.

The flake ice making equipments shall have a total output of 5 tons/24hrs of flake ice from slightly salty water and shall be as "Ziegra" or other approved models. The unit shall be capable of a minimum block ice production of 5 tons/24 hours with a power supply of approximately 9kW, 415 V, 50 Hz and with the following features:

- Control panel
- Complete refrigeration system
- Suitable for slightly salty water ice production
- Built in pipe connections
- Stainless steel safety plate
- Machine frame welded and hot dipped galvanized
- Safety micro switch
- Stainless steel water tank
- Simple installation and easy to operate, module structure removable for replacement

The machine shall have a remote (separate) air-cooled condensing unit positioned in the plant room. The ice flake making machine shall be of tropical execution suitable for efficient operation in the sea level climatic conditions prevailing at the site.

## 9.1.2 ICE FLAKE MAKING MACHINE – INSTALLATION DETAILS

The corrosion-proof machine shall be light, compact, economical, reliable and quite in operation. The refrigeration system specification as outlined elsewhere shall in general also apply to this part of the contract. A storage container or device which shall ensure that water is taken in at the desire pressure shall be incorporated in the machine. Up to-date safety and control devices such as overload relays and high/low pressure states shall be integral parts of the machine. Water pressure control to be such that should the water pressure drop to a point where ice production is not possible, the machine should be able to switch off and when the pressure is restored, it should automatically switch on again. The fall in water pressure is to be indicated on the control panel. The machine's operation shall be such that it operates for 24 hours after which it will automatically switch off until such a time it is manually restarted. Otherwise it shall be fully automatic, simple to operate with the minimum of supervision and shall have easy maintenance procedures. A control panel similar to the one detailed in part 4 section 3.08 of the specification shall be supplied.

The contractor is to supply an initial stock of vital recommended spares with the equipment the prices of which he shall include in the price schedule below. A separate list of recommended spares for the next 1 year the supply of which shall be guaranteed by the contractor shall be submitted but these shall not be included in the price schedule.

Four (4no.) sets of operation and maintenance manual among other literature, drawings and instructions, shall be supplied. The tenderer must submit with this tender a full description of his equipment and all the manufacture's data and catalogues, failure to do this will result in the tender not being considered.

## 9.1.3 QUALITY AND QUANTITY OF ICE PRODUCTION

Flake ice production in the following configurations; flake ice of size 5mm thick – 10mm thick

## 9.1.4 CONDENSING UNITS FOR THE FLAKE ICE PRODUCTION & STORAGE ROOM

The corrosion-proof condensing unit shall be of such capacity to cope with the evaporator cooling load of 9.0kW while using R-134a refrigerant or other approved ozone friendly refrigerant as a cooling media under the specified conditions. The condensing units shall be air cooled, semi-hermetic with automatic capacity control for evaporator demand.

It shall be provided with suitable vibration mountings and initial oil charge in the compressor. The units shall be complete with compressor, electric motor, air cooled condenser of non-ferrous construction, liquid receiver, all mounted on a common base. The units shall be as Bitzer or other approved equivalent and shall be mounted in the adjoining plant room on the floor slab. The unit shall have automatic capacity controls and of the sufficient size to perform the required duties. Pressure gauges indicating suction and oil pressure shall be standard mountings.

It shall be the responsibility of the contractor to provide a mounting plinth and all the necessary anti-vibration mountings to isolate vibrations and mounting bolts. The unit shall be suitable for 3ph/415V/50Hz.

## 9.1.5 COOLING COIL UNIT / EVAPORATOR

Each coil unit (corrosion-proof) shall consist of a cooling coil, air circulating fan and fan-guard, defrost electric heater element, and a thermostatic expansion valve. The valve shall be pressure equalized and manually adjustable. A timer unit shall be mounted in the control panel to both the de-frosting intervals and defrosting periods, both of which shall be variable.

The cooling coil unit shall be a 9.0 kW cooling capacity under the specified conditions. It shall be of the ceiling type with drip tray fitted with a transparent drain pipe to the outside of the building. The water shall drain into a 32mm dia PVC pipe running behind the insulation and discharge into a floor/gulley trap. The unit shall be as GUNTER or approved equivalent.

The coil shall be manufactured from seamless copper tubing with aluminium fins mechanically bonded to the tubes.

A defrost heater element shall be fitted alongside the cooling coil. Electric defrosting shall occur daily by a time switch. The panel shall be interlocked such that on energizing the heater, the compressor, condenser and evaporator fan shall be re-energized and only re-energized when the heater is switched off by a evaporator mounted thermostat. A manual overriding switch shall bypass the timer switch.

The air-circulating fan shall be manufactured from rigid aluminium sheet and finished in white casing. A drip tray with 25mm diameter connections shall be incorporated in the base of the casing.

## 9.1.6 REFRIGERATION PIPEWORK.

Pipework shall be approved copper tubing and fitting and shall be properly fixed in conformity with 'TRANE REFRIGERATION MANUAL'. Good workmanship shall be required to ensure that all the connections are completely airtight. The suction line shall be insulated with at least 25mm thickness of Armaflex or other approved material, which shall not have insulating properties inferior to those of cork.

## 9.1.7 REFRIGERATION SYSTEM COMPONENTS

The system shall be provided with the following components all similar to or equal to those manufactured by

#### **DANFOSS**

- Filter drier with silica gel
- 15mm dia hard copper tubing for suction line
- ❖ 10mm ditto for liquid line
- Sight glass with moisture indicator
- Solenoid valve
- ❖ HP/LP cut out
- Suction & delivery gauges
- Room thermostat
- ❖ 100mm diameter surface mounted dial thermometer in degree Celsius
- Liquid receiver/blow out plug

## 9.1.8 CONTROL PANEL

Each refrigeration system shall incorporate complete controls to ensure continuous system services. Such controls shall include protection against any possible motor overload and overheat.

Each system shall be provided for with a purpose made corrosion- proof control panel shall be fabricated from mild steel sheet of minimum SWG18 with a hinged door and then powder coated after manufacture. It shall be provided with an integral lock. It shall be complete with;

- !solator
- Contactors
- ❖ Controlling thermostat with temp range from -20°C to +40°C
- ❖ 80mm dial thermometer with temp range from -20°C to +40°C
- MCBs
- ❖ Phase failure relay with over and under voltage protection
- Timer switch for defrost control
- Push buttons for start and stop
- ❖ Audible and visual high temperature alarm with manual reset
- Heater Contactor
- Evaporator fan starter with overload protection
- Compressor starter with overload protection

The panel shall also have the following pilot lamps:

- o Compressor trip Red
- o Fan trip Red
- o Compressor run Green
- o Fan run Green
- Heater on Yellow
- Door open Red light
- o Each pilot lamp should be labeled

## 9.1.9 ELECTRICAL INSTALLATION

The contractor shall note that power has been provided through a standby generator. It has been terminated to a control panel and a fused local Isolator provided. The contractor shall be responsible for the final connections to the above equipment, all control wiring and for all wiring within the control panel.

## 9.2. INTERNAL ELECRICAL FITTINGS

The sub-contractor shall supply and install a bulkhead vapor sealed 60W incandescent light fittings in the cold room and a suitable door operated switch. Upon opening the door, the door switch shall put "on" the light and at the same time put "off" the air circulating fan.

## 9.2.1 PURGING AND CHARGING THE SYSTEM

After completion of erection, the Contractor shall purge the system to get off air, moisture etc. and in order to purge effectively, the system shall be evacuated by drawing of vacuum with a vacuum pump and then feeding in a charge of refrigerant which shall then be evacuated again and so on. The compressor of the system shall be set at 50C – 60OC.

## 9.2.2 TESTING AND COMMISSIONING

Before insulation of the suction pipe the refrigeration system shall be tested for pressure and leaks using the combined pressure and leaks testing method. The refrigeration system shall be charged with R134a refrigerant and entire system raised to test pressure using nitrogen or other inert gas. The test pressure shall be twice the working pressure for the system.

Leaks shall be checked using soap bubble followed by using of electronic leak detector. After system is proved leak proof, it shall be maintained under test pressure for 24 hours. If at the end of this time the gauge pressure has fallen, the complete system shall be re-tested. After the successful completion of the test, the system shall be evacuated using vacuum for 24 hours. If there is loss of vacuum the system shall be dehydrated again and left under vacuum for a further 24 hrs until the system is effectively dehydrated.

After this the system shall be charged with the correct type and quantity of the refrigerant. The system shall then be set to work and adjusted to ensure that it operates correctly and design conditions are archived. It shall be left to operate for 72 Hrs and room temperatures recorded for this period using an automatic room temperature sensor/recorder.

The compressor shall be provided with identification plates stating the type of refrigerant used and the quantity required for the system

## 9.2.3 ELECTRICAL WORKS

## a) POWER SUPPLY

It shall be the responsibility of others to provide electrical power, 3-phase / 415V / 50Hz including local fused isolators to the plant room.

## b) **ELECTRICAL WIRING**

The contractor shall carry out all wiring from the isolators to the equipment and between all equipment. The wiring shall be carried out neatly in conduit of trunking to the requirements of I.E.E regulations.

## c) ELECTRICAL DRAWINGS

The contractor shall supply the PM with the wiring diagram for the control panels and the whole installation within one month after the award of the contract.

## 9.2.4 INTERNAL ELECRICAL FITTINGS

The contractor shall supply and install a bulkhead vapor sealed incandescent light fittings in the cold room and a suitable door operated switch. Upon opening the door, the door switch shall put "on" the light and at the same time put "off" the air circulating fan.

## 9.2.5 RACKS

3 – Tier stainless steel fish rack of sizes  $1200 \times 650 \times 1800$  mm high and  $1800 \times 650 \times 1800$  mm high. Each shelf shall be constructed in stainless sheet with a 50mm up stand all around. The unit frame shall be stainless steel, 32mm square adjustable feet.

#### 9.2.6 WEIGHING SCALE

Weighing scale suitable for efficient utilization in weighing fish up to 500kgs capacity with accuracy. As 'Avery' or approved equivalent.

## 9.2.7 WEIGHING SPRING BALANCE SCALE

Weighing spring balance scale suitable for efficient utilization in weighing fish in small quantities up to 50kgs capacity with accuracy. As 'Avery' or approved equivalent.

## 9.2.8 TROLLEYS

Stainless steel mobile trough trolley, of size 900 x 800 x 900 mm high. The trolley to be constructed sturdily with 25mm diameter stainless steel frame and shall be complete with stainless steel basket with round rib with stainless steel sheet backed with plywood for rigidity and noise / shock absorption. The unit shall run on 4 no. 150 mm diameter heavy-duty castors (2 fixed, 2 swivel).

## 9.2.9 INSECTOCUTOR

Insectocutor of stainless steel housing with powder coated safety grille, removable plastic tray, fully protected high tension grid operating at voltage of about 16000 volts and roof / ceiling mounting brackets. It shall have a facility to emit ultra-violet light and shall be operational on 240V, 50 Hz supply.

## 9.3 PURGING AND CHARGING THE SYSTEM

After completion of erection, the Contractor shall purge the system to get off air, moisture etc. and in order to purge effectively, the system shall be evacuated by drawing of vacuum with a vacuum pump and then feeding in a charge of refrigerant which shall then be evacuated again and so on. Superheat on the cooling shall be set at 50C – 6OC.

## 9.3.1 INSTRUCTION PERIOD

The contractor shall allow in the contract sum for instructing in the use of the installation to the client's maintenance staff. The period of instruction may be within the contract period but may also be required after the contract period has expired.

The period of time required shall be stipulated by the client but will not exceed two weeks in which time the clients staff shall be instructed in the operation and maintenance of the equipment.

## 9.3.2 TESTING AND COMMISSIONING

Before insulation of the suction pipe the refrigeration system shall be tested for pressure and leaks using the combined pressure and leaks testing method. The refrigeration system shall be charged with R134a refrigerant and entire system raised to test pressure using nitrogen or other inert gas. The test pressure shall be twice the working pressure for the system.

Leaks shall be checked using soap bubble followed by using of electronic leak detector. After system is proved leak proof, it shall be maintained under test pressure for 24 hours. If at the end of this time the gauge pressure has fallen, the complete system shall be re-tested. After the successful completion of the test, the system shall be evacuated using vacuum for 24 hours. If there is loss of vacuum the system shall be dehydrated again and left under vacuum for a further 24 hrs until the system is effectively dehydrated.

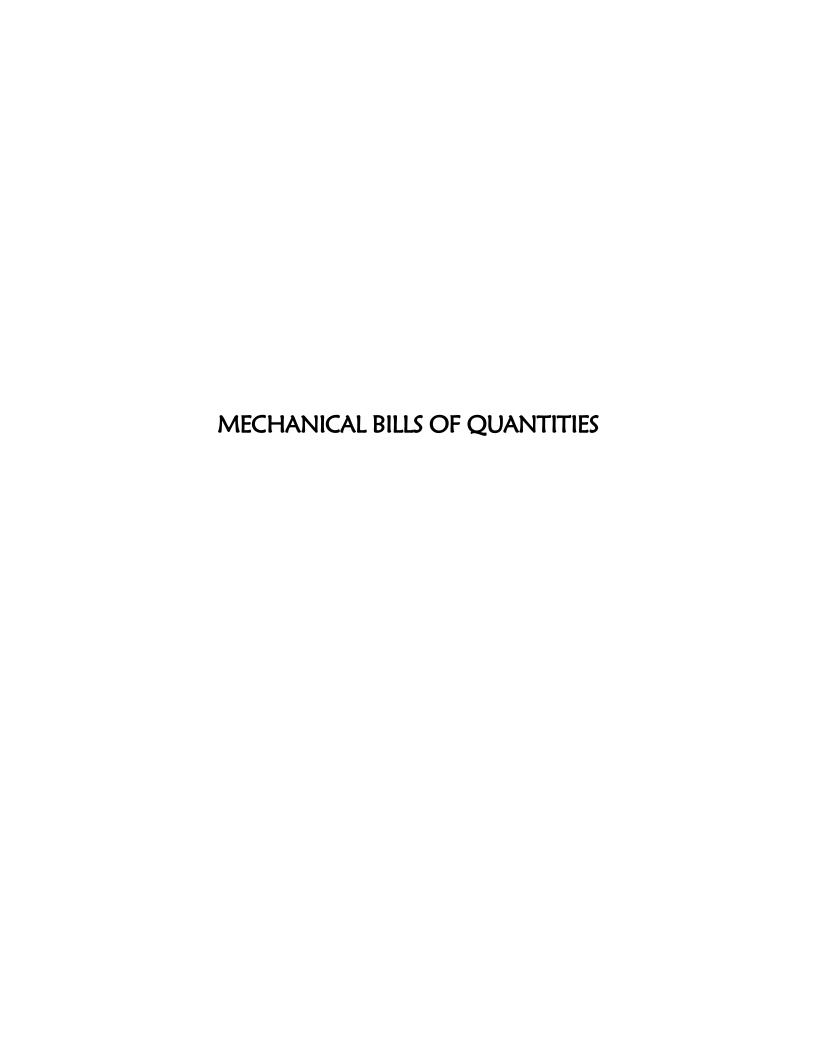
After this the system shall be charged with the correct type and quantity of the refrigerant. The system shall then be set to work and adjusted to ensure that it operates correctly and design conditions are archived. It shall be left to operate for 72 Hrs and room temperatures recorded for this period using an automatic room temperature sensor/recorder.

The compressor shall be provided with identification plates stating the type of refrigerant used and the quantity required for the system. The above activities shall be carried out in the presence of the Engineer or his representative.

The contractor shall run the system testing the performance of the equipment and then commission it to the design requirements. The contractor shall then complete the M.O.W refrigeration systems commissioning report appending a separate section for the ice-maker itself and submit them to the Engineer or his representative.

## 9.3.4 GUARANTEE

From the date of certification of completion, there shall be one year guarantee for the complete work including material and workmanship. Under such guarantee, the contractor shall remedy at his expense any defects, which may develop in that period apart from the routine maintenance service.



## **SPECIAL NOTES**

- 1. The Bills of Quantities form part of the contract documents and are to be read in conjunction with the contract drawings and general specifications of materials and works.
- 2. The prices quoted shall be deemed to include for all obligations under the sub-contract including but not limited to supply of materials, labour, delivery to site, storage on site, installation, testing, commissioning and all taxes (including 16% VAT).
- 3. In accordance with Government policy, 3% Withholding Tax and 6% Withholding VAT shall be deducted from all payments made to the Tenderer, and the same shall be forwarded to the Kenya Revenue Authority (KRA).
- 4. All prices omitted from any item, section or part of the Bills of Quantities shall be deemed to have been included to another item, section or part thereof.
- 5. The brief description of the items given in the Bills of Quantities are for the purpose of establishing a standard to which the sub-contractor shall adhere. Otherwise, alternative brands of equal and approved quality will be accepted.
- 6. Should the sub-contractor install any material not specified here in before receiving written approval from the Project Manager, the sub-contractor shall remove the material in question and, at his own cost, install the proper material.
- 7. The grand total of prices in the price summary page must be carried forward to the Form of Tender for the tender to be deemed valid.
- 8. Tenderers must enclose, together with their submitted tenders, detailed manufacturer's Brochures detailing Technical Literature and specifications on all the equipment they intend to offer.

# COMPLETION OF PROPOSED CONSTRUCTION OF A FISH BANDA AT MALINDI

	SANITARY APPLIANCES, PLUMBING & DRAINAGE WORKS					
Item	Description	Qty	Unit	Rate (Kshs)	Amount (Kshs)	
	SANITARY APPLIANCES Supply, deliver, install, test and commission the following sanitary appliances complete with all the accessories including all connections to the services, waste, jointing to water supply overflows, supports and all plugging and screwing to walls and floors.  Note:					
	(i) All sanitary fittings shall be in approved colour. (ii) The Model and Ref No. indicated is only a guide to the type and quality of fittings. (iii) Equivalent & Approved models may be acceptable. Water Closet (WC) Pan					
A	Floor standing back to wall WC bowl with 'P'-trap in approved white colour complete with horizontal outlet to B\$ 3402, Material as Ceramic and of Dimensions: (W)365 x (D)520 x (H)400mm approximately. All to be as ideal standard' or equal and approved.	2	No.			
В	Heavy duty soft close heavy plastic seat, cover and ring with stainless steel hinges or approved equivalent. To be as Ideal standard or approved equivalent.	2	No.			
С	Outlet/vertical bend 90° to convert P-trap into S trap.	2	No.			
D	Water closet Flush Valves  40mm water closet flush valve for the above water pan complete with, back entry with integral vacuum breaker, non-hold-open features and non- return valve, inlet control stop and flush wall plate comprising flush valve, bent chrome plated flush pipe and rubber pipe connector. The flush valve to be push button type with exposed shutoff. The fittings shall be as Jaguar or equal and approved.  Toilet Roll Holder Wall mounted toilet roll holder and cover in Chrome	2	No.			
	Stainless steel as mediclinics Al0080C or approved equivalent.	4	No.			
	Total carried forward to the next page 43					

Item	Description	Qty	Unit	Rate (Kshs)	Amount (Kshs)
	Total brought forward from the previous page 42				
A	Squatting Water closet bowl Ceramic Squatting Water closet pan complete with back inlet and come complete with non-slip treads. Prefered WC dimensions to be 575 x 460 x 360mm. The pan to come complete with appropriate trap, inlet gaskets and all drainage fitments. The pan to be as "Tapis" or approved equivalent.	2	No.		
В	Chrome plated flush valve 40mm water closet low pressure flush valve for squatting water closets complete with, back entry with integral foot operated flush valve breaker, non-hold- open features and non-return valve, inlet control stop and wall plate comprising flush valve, bent chrome plated flush pipe and rubber pipe connector. The flush valve to be push button type. The fittings shall be as Docol or equal and approved.  Wash Hand Basin	2	No.		
С	Counter top Wash hand basin size 600 x 460mm with single centre tap hole, 32mm diameter chrome plated chain waste, chain stay hole and heavy duty plastic bottle trap (32mm 'P' trap) with 75mm seal. The wash hand basin to be as Ideal standard or equal and approved.	4	No.		
D	Basin Tap Chrome plated 1/4 turn pillar tap to be as as Tapis Ref.12002F2 or approved equivalent.	4	No.		
Е	Soap Dispenser Stainless steel bright finish wall mounted soap dispenser. Top filling lid and a press action soap release mechanism complete with fixing screws with a capacity of about 1.5 litres. Allow for initial soap supply. To be as 'Mediclinics' or approved equivalent.  Mirror	2	No.		
F	6mm thick polished plate glass silver backed mirror with beveled edges, size 610 x 610mm high, plugged and screwed to wall with 4 No. chrome plated dome capped screws. The mirror shall rest against a layer of 5mm thick foam. As 'Impala' approved equivalent.  Robe Hook	4	No.		
G	Robe hook in satin Aluminium to be door mounted by countersunk stainless steel screws with concealing caps.  To be as Ideal Standard or equal and approved.	6	No.		
	Total carried forward to the next page 44				

Item	Description	Qty	Unit	Rate (Kshs)	Amount (Kshs)
	Total brought forward from the previous page 43				
	Shower Fittings				
Α	Concealed shower fitting consisting of 15mm chrome				
	plated riser pipe to connect the concealed single lever				
	shower mixer for hot and cold water to a 150mm				
	diameter swivel/ adjustable shower rose, chrome plated	2	No.		
	handles and stop corks and other necessary fittings and				
	accessories. All to be as Ideal Standard or equal and				
	approved.				
	Soap Dish				
В	Semi recessed built in soap tray in vitreous china of size:				
	150 x 150mm in approved colour as Ideal Standard	2	No.		
	Model Cassara or equal and approved.				
_	Urinal Bowls				
C	Profile 21' rimmed back inlet urinal bowl diameter				
	chrome plated outlet with grating firmly fixed on the	_	<b> </b>		
	wall with chrome plated screws. The bowl to be of	3	No.		
	ceramic material. The fittings shall be as ideal Standard				
D	E5701(01) or equal and approved.  Urinal bowl trap. E6227(67) Urinal syphon connector				
	with 75mm water seal and 40mm outlet. To be as ideal	3	No.		
	or equal and approved.		110.		
E	Urinal bowl spreader. Back inlet Stainless steel urinal				
	bowl spreader for above urinal bowls. To be as ideal	3	No.		
	standard or equal and approved.				
F	Urinal Connecting set. To be as ideal standard product	_	<b> </b>		
	code K7106(67) or equal and approved	3	No.		
G	Urinal bowl hangers. Unrinal bowl stainless steel				
	hangers complete with stainless steel crewing nuts for	3	No.		
	hangering on the wall firmly.				
	Urinal Bowl Flush Valves				
Н	25mm urinal bowl press type flush valve for the above				
	urinal bowls complete with, back entry with integral				
	vacuum breaker, self closing mechanism, non-hold-open	3	No.		
	features and non-return valve, inlet control stop and	,	110.		
	wall plate. The fittings shall be as Jaguar or equal and				
	approved.				
	Urinal Bowl Divisions				
1	Ceramic urinal bowl divisions separating the above				
	described urinal bowls fixed firmly on the wall. The	2	No.		
	fittings shall be as ideal standard or approved				
	equivalent.				
	Total carried forward to the next page 45				

Item	Description	Qty	Unit	Rate (Kshs)	Amount (Kshs)
	Total brought forward from the previous page 44				
A	Elbow Operated Tap Chrome plated 1/4 turn elbow operated pillar tap to be as ASL model or approved equivalent Stainless Steel Grating	12	No.		
В	200mm wide stainless steel grating for covering the fish washing area drain channel.	54	LM		
C	Disabled Persons WC and WHB Facility Wheel chair accessible facility Comprising of the following:- i) Close coupled WC with 7.5 litre cistern with bottom inlet and overflow. The bowl shall be of size 375 x 560 x 420mm high. The bowl and cistern shall be manufactured from vitreous china complying with B.S 3402. The unit shall be complete with valve less cistern fittings including syphon, 1/2" side inlet ball valve, 3/4" side overflow, plastics flush bend, Inlet connector and reversible metallic chrome plated cistern lever. There shall also be a heavy duty seat (25mmhigh) and cover with chrome plated metal hinges, toilet roll holder, 610 x 610 x 6mm thick mirror and robe hook. ii) Semi pedestal wall mounted W.H.B of size 600 x 500 x 545mm high with flexible connectors to waste and taps. The basin shall be manufactured from vitreous china complying with B.S 3402. It shall have one L/H tap hole with 1/2" chrome plated lever action pillar tap, chrome plated waste with height adjustable trap, pedestal and wall fixing bolts. iii) Wall mounted soap dispenser with a capacity of about one litre having a press action soap release mechanism complete with fixing screws. Allow for initial soap supply. To be as Mediclinic soap dispenser or approved equivalent. iv) Hinged support rail with toilet roll holder 770mm long manufactured in nylon coated aluminium and mounted on a wall fixing plate size 230 x 100mm, 4No. 600mm grab rails with covered wall plates. The set shall be as Twyfords DOC.M wheelchair accessible W.C. facility or approved equivalent.  Total carried forward to Collection Page 49	2	No.		

Item	Description	Qty	Unit	Rate (Kshs)	Amount (Kshs)
	INTERNAL PLUMBING				
	Supply, deliver and install Polypropylene Random (PP-				
	R) PN 20 pipework to DIN 8077 with joints, couplings,				
	reducers, tees, adaptors, pipe fixing clips etc all to DIN				
	16962 and DIN 16928 .Pipe jointing shall be by				
	polyfusion or use of electric coupling. Where pipework				
	is not chased proper anchoring using approved fixtures				
	shall be done. No pipework shall be left exposed to the				
	sun. Rates must allow for all Metal/plastic threaded				
	adaptors where required for the connection of sanitary				
	fixtures, valves, sockets, sliding and fixed joints, support				
	raceways, isolating sheaths, elastic materials, expansion				
	arms and bends, crossovers, couplings, clippings,				
	connectors, joints etc. as required in the running lengths				
	of pipework and also where necessary, for pipe fixing				
	clips, holder bats plugged and screwed for the proper				
	and satisfactory functioning of the system.				
	PP-R PIPE WORK				
A	40mm diameter pipe	60	Lm		
В	32mm ditto	20	Lm		
C	25mm ditto	35	Lm		
	Bends		<b> </b>		
D	40mm ditto	10	No.		
E	32mm ditto	20	No.		
F	25mm ditto	12	No.		
	Tees		\ \\ \\ \\ \		
G	40mm diameter equal tee	6 7	No.		
H	32mm ditto 25mm ditto	7	No.		
	40 x 32 mm diameter unequal tee	5	No. No.		
K	40 x 25 mm ditto	6	No.		
L	32 x 25 mm ditto	4	No.		
	Female/Male Threaded Adaptors	-	100.		
М	40mm dia male/female adaptor	4	No.		
N	32mm diameter ditto	6	No.		
0	25mm ditto	16	No.		
$\vdash$	Total carried forward to the next page 47	10	110.		
	1 otal sallica forward to the flext page 47				

ltem	Description	Qty	Unit	Rate (Kshs)	Amount (Kshs)
	Total brought forward from the previous page 46				
	Gate Valves				
	Approved medium pressure screw down full way non-				
	rising stem wedge gate valve to BS5154 PN20 with				
	wheel head and joints to CPVC tubing. The gate valves				
	to be as Pegler or Portsmouth or approved equivalent.				
Α	40mm diameter gate valve	1	No.		
В	32mm ditto	2	No.		
C	25mm ditto	4	No.		
	Flexible Tubing				
D	15mm diameter x 300mm long flexible connectors				
	complete with integral chrome plated angle valve as	4	No.		
	Cobra or equal and approved.				
	Total carried forward to Collection Page 49		-		

ltem	Description	Qty	Unit	Rate (Kshs)	Amount (Kshs)
	DRAINAGE INSTALLATIONS				
	Supply and fix the following uPVC and MuPVC soil and				
	waste system to BS 4514 and BS 5255 with fittings fixed				
	to manufacturer's printed instructions. Tenderers must				
	allow in their prices for all the various sizes of				
	connectors, adaptors, socket reducers, holder bats, clips,				
	sleeves etc required for the satisfactory function of the				
	system.				
	uPVC and MuPVC PIPEWORK				
Α	100mm dia uPVC golden brown pipe	15	Lm		
В	100mm dia MuPVC grey pipe	9	Lm		
C	50mm ditto	16	Lm		
D	40mm ditto	20	Lm		
E	32mm ditto	8	Lm		
	Extra over uPVC and MuPVC soil and waste pipework				
	for the following:				
	Bends				
F	100mm dia sweep bend	6	No.		
G	50mm ditto	10	No.		
Н	40mm ditto	8	No.		
1	32mm ditto	6	No.		
	Tees				
J	100mm dia sweep tee	5	No.		
K	50mm ditto	6	No.		
L	40mm ditto	10	No.		
М	32mm ditto	10	No.		
	Access Caps				
N	100mm dia access cap	4	No.		
0	50mm ditto	8	No.		
P	40mm ditto	8	No.		
Q	32mm ditto	6	No.		
R	100 mm diameter WC connector	4	No.		
S	150 x 150 dia floor drain and grating	12	No.		
Т	100 mm dia weathering slate and vent cowl	1	No.		
,,	Traps	10	,		
U	100 x 50mm diameter floor trap and grating	10	No.		
ν	Allow for a standard 300 x 300 x 450mm masonry	2	No.		
	gully trap complete with mild steel cover.				
W	100mm dia gulley trap with grating	2	No.		
Х	Connection of drainage pipe work to the first	1	Item		
	manholes.  Total carried forward to Collection Page 49				
	Total carried forward to Collection Page 49				

COLLECTION PAGE						
ltem	Description	Amount (Kshs)				
1	Total for Sanitary Appliances					
2	Total for Plumbing					
3	Total for Drainage					
Total						
Summ						

## RAIN WATER HARVESTING AND WATER STORAGE

Item	Description	Qty	Unit	Rate (Kshs)	Amount (Kshs)
	RAIN WATER HARVESTING Supply and fix uPVC soil system to BS 4660 and BS 4515 and MuPVC waste systems to BS 5255 with screwed and socketed joints to BS 21. Solvent welded joints shall be as per the system's manufacturer's written instructions. Tenderers must allow in their pipework prices for all the couplings, clippings, connectors, joints etc. for the proper and satisfactory functioning of the				·
	system.				
	Rain Water Pipes				
A B	100mm diameter heavy gauge grey MuPVC down pipes 50mm diameter waste pipe <b>Bends</b>	40 6	Lm Lm		
C	100mm diameter 45 <sup>0</sup> bend	4	No.		
D	100mm diameter sweep bend	4	No.		
E	50mm diameter sweep bend	4	No.		
F	Tees 100mm diameter sweep tee Rain Water Gutter Drain	4	No.		
G	Mupvc rain water box with a 100mm diameter outlet anchored to the fascia board.	7	No.		
Н	Downpipe outlet Guard	4	No.		
1	Leaf Screan 300 x300mm PVC/Aluminium sloped Debris diverter with mesh screen. First flush diverter	1	No.		
J	250mm diameter and 250mm long diverter chamber complete with floater, inlet and outlet downpipe, downpipe accessories & isolating valve.  Fibre glass pressure sand filter	1	No.		
K	Pressure Sand filter capable of handling 4.0m <sup>3</sup> /hr of water at pressure of 3 bars. The filter to be filled carefully with graded chemically inert silica sand media charged in layers, and complete with a 6-way multiport valve, pressure gauge, automatic air release valve. Pipe connectors and sand media agitatum equipment for back – washing and all other necessary attachments. The filter to be as 'DAYLIFF' Model 'CX 500' or equal and approved.	1	No.		
	back – washing and all other necessary attachments. The filter to be as 'DAYLIFF' Model 'CX 500' or equal				

Item	Description	Qty	Unit	Rate (Kshs)	Amount (Kshs)
	Total brought forward from previous page 50	,			
A	Rain Water Collection Tank Supply, deliver and install vertical close end plastic moulded tank of capacity 16,000 litrres and diameter 2900 x 2800mm high. The tank to be assembled complete with cover and having screwed connections for inlet, outlet, overflow, 32mm high pressure ball valve, drain pipes and any other necessary item for its proper functioning. The tank shall be mounted on ground level concrete plinth and shall be as ROTO Model or approved equivalent.	1	No.		
В	Builders Works Allow for builders works associated with the installation of the above ground tank. This shall include but not limited to ground clearance and levelling, building of circular concrete support plinth to Structural Engineers details	1	ltem		
C	Rain water harvesting transfer pump Allow for 5 cubic metre 40m head booster pump complete with controls & accessores, joining to 4 cubic metre per hour pressure sand filter together with housing, pipework and accessories Allow for testing and commissioning of the rain water harvesting installations to the satisfaction of the Engineer.	1	No.		
	Total carried forward to Collection Page 54				

Item	Description	Qty	Unit	Rate (Kshs)	Amount (Kshs)
	WATER STORAGE				
	Ground Water tank				
Α	Supply, deliver and install vertical close end plastic				
	moulded tank of capacity 16,000 litrres and diameter				
	2900 x 2800mm high. The tank to be assembled				
	complete with cover and having screwed connections		.,		
	for inlet, outlet, overflow, 32mm high pressure ball	1	No.		
	valve, drain pipes and any other necessary item for its				
	proper functioning. The tank shall be mounted on				
	ground level concrete plinth and shall be as ROTO				
	Model or approved equivalent. <b>Builders Works</b>				
В	Allow for builders works associated with the installation				
	of the above ground tank. This shall include but not				
	limited to ground clearance and levelling, building of	1	Item		
	circular concrete support plinth to Structural Engineers				
	details.				
	Water Booster Pumpset				
C	Supply and install a water transfer pumpset comprising				
	the following components:				
	- Two identical centrifugal pumps, one duty, the other				
	standby mounted on a common base frame together				
	with the other components. Each pump shall have a				
	duty of 3.0 m3/hr. against a 25m head as pedrollo				
	model or approved equivalent.				
	-24 L diaphragm tank (pressure vessel) as Varem or approved equivalent).				
	- Pressure switch and pressure gauge	1	Set		
	- GMS Pipe work connections including tank connections,				
	50mm foot valve with strainer, suction & discharge				
	manifold, isolating valves, non-return valves.				
	Control shall be effected via a pressure switch through a				
	pre-wired control panel which shall give automatic				
	change - over from duty to standby pump within 5				
	seconds should the duty pump fail to deliver for any				
	reason.				
	Total carried forward to the next page 53				

Item	Description	Qty	Unit	Rate (Kshs)	Amount (Kshs)
	Total brought forward from the previous page 52				
	Control panel				
A	mounted on the same base frame as pumpset and presure vessel with contactors, over voltage and under voltage protection relays, MCBs, phase failure protection, timer. All these shall be housed in a lockable cabinet (with integral isolator) made from SWG 18 mild steel sheet in oven baked 'fire-red' powder coated colour. It should include a change-over switch to enable the pumps to work alternately.  Electrical Works	I	No.		
В	Allow for electrical works wiring and fitting to all pumps, control panel and float switches, from isolator provided by others with 3 metres distance.	1	ltem		
	Total carried to Collection Page 54		•		

COLLECTION PAGE					
ltem	Description	Amount (Kshs)			
1	Total for Rainwater Harvesting				
2	Total for Ground Water storage				
Total Summ					

# FIRE FIGHTING EQUIPMENT & HOSE REEL SYSTEM

Item	Description	Qty	Unit	Rate (Kshs)	Amount (Kshs)
	PORTABLE FIRE PROTECTION EQUIPMENT				
	Supply, deliver, install, test and commission the				
	following portable fire extinguishers and conforming to				
	BS EN 3 / BS 1449.				
١.	Carbon dioxide Gas Fire Extinguisher				
A	5 Kg carbon dioxide gas portable fire extinguisher				
	complete with pressure gauge, initial charge and	2	No.		
	mounting brackets.				
	Dry Chemical Powder				
В	6 Kg dry chemical powder portable extinguisher	2	No.		
	complete with initial charge and mounting brackets.				
	Water/Carbon dioxide Gas Fire Extinguisher				
C	9 litres water/Carbon dioxide gas portable fire	_	N1-		
	extinguisher complete with pressure gauge, initial charge and mounting brackets.	2	No.		
	Manual Alarm Bell	2	No.		
D	9" (225mm) manual operated alarm bell (Gong)  Fire Notices	2	NO.		
l E	Allow for fire signage for the hose reel system, fire exits				
-	and fire instructions as directed by the Engineer.	6	No.		
	HOSE REEL SYSTEM				
	Supply delivery and installation of hosereels system				
	Hose Reel				
F	Swinging type hose reel fitted with 30 Metres Long,				
	20mm diameter reinforced non-kink rubber hose with				
	5/6 mm lever operated shut-off nozzle, mild steel feed	2	No.		
	pipe, isolation valve, guide and all other accessories as				
	'NAFFCO' or equal and approved.				
	Hosereel Cabinets				
G	Allow for steel fire cabinets $300 \times 800 \times 800$ mm for the				
	hosereel to approval. All shall be FM Approved and UL	2	No.		
	Listed.				
	Roof Water Tank				
Н	Supply, deliver and install vertical close end plastic				
	moulded tank of capacity 1,500 litres and diameter				
	$1,260 \times 1,330$ mm high. The tank to be assembled				
	complete with cover and having screwed connections	1	No.		
	for inlet, outlet, overflow, 32mm high pressure ball	'	110.		
	valve, drain pipes and any other necessary item for its				
	proper functioning. The tank shall be mounted on roof				
	and shall be as ROTO Model or approved equivalent.				
	Total carried forward to the next page 56				

Item	Description	Qty	Unit	Rate (Kshs)	Amount (Kshs)
	Total brought forward from previous page 55				
	Pumps for boosted hose reel system				
	(Brochure/catalogue must be attached)				
Α	Hose reel pump set, one duty, the other standby				
	mounted on a frame with a mild steel base plate. Each				
	pump shall have a duty 3m3/hr. against 25m head as				
	Grundfos CR series or approved equivalent. In addition,				
	there shall be a 60 litres diaphragm pressure vessel (as				
	Varem or approved equivalent), pressure switches, a switch to protect dry run, 50mm foot valve and strainer,				
	tank connections, gate valves and non-return valves. The		Set		
	pressure set to be as Dayliff or equal and approved.	•			
	Control shall be effected via a pressure switch through a				
	pre-wired control panel which shall give automatic				
	change-over from duty to standby pump within 5				
	seconds should the duty pump fail to deliver for any				
	reason. The pump set shall include all non-returns				
	valves, timer, isolating valves and pipe connections.				
_	Control Panel				
В	Control panel for above pumps with contactors, over				
	voltage and under voltage protection relays, MCBs,				
	phase failure protection, timer, 120 meters long float switch control 4-core cable to the roof tanks, start/stop				
	push buttons and indicator lights. All these shall be				
	housed in a lockable cabinet (with integral isolator)	1	Item		
	made from SWG 18 mild steel sheet that is oven powder	•	Itterri		
	coated. There shall also be an adjustable time delay				
	switch to ensure pumping cycles are controlled to not				
	more than 6 per hour. It should include a change-over				
	switch to enable the pumps to work alternately.				
	Electrical Works				
C	Allow for electrical works wiring and fitting to all				
	pumps, control panel and float switches, from isolator	1	Item		
	provided by others with 3 metres distance.				
	Total carried forward to the next page 57				

Item	Description	Qty	Unit	Rate (Kshs)	Amount (Kshs)
	Total carried forward from the previous page 56				
	Associated Pipework				
	Supply and installation of Galvanized mild steel piping				
	and fittings with screwed & socketed joint to medium				
	grade class "B" to BS. 1387.				
	GMS Pipework				
Α	50mm dia. GMS pipes	44	Lm		
В	25mm dia. Ditto	16	Lm		
	Extra over Pipework Bends/Elbows				
C	50mm diameter bend	8	No.		
D	25mm diameter ditto	18	No.		
	Equal Tees				
Е	25mm diameter equal tee	2	No.		
F	50mm diameter equal tee	8	No.		
	Union				
G	50mm diameter union	4	No.		
Н	25mm diameter union	16	No.		
	Reducing bush				
1	50 x 25mm diameter reducer	4	No.		
	Check valve				
J	50mm diameter check valve	2	No.		
	Valves				
Κ	50mm dia. approved medium pressure screw down full				
	way non- rising stem wedge gate valve to BS 1952, with				
	wheel and head joints to tubing. The gate valve to be as	1	No.		
	"Pegler" or approved equivalent.				
L	25mm ditto	2	No.		
	Painting				
М	Allow for painting of the hose reel pipework to signal	1	14		
	red.	1	Item		
	Testing and Commissioning				
Ν	Allow for testing and commissioning of hose reel pump				
	set and associated pipework to the satisfaction of the	1	Item		
	Project Engineer.				
	Total carried forward to the next page 58		•		

Item	Description	Qty	Unit	Rate (Kshs)	Amount (Kshs)
	Total brought forward from previous page 57				
A	Prepare and submit three sets of working drawings for Plumbing & Drainage, Rain water harvesting, Fire hosereel system & Water Storage Tanks Layout, before commencement of works and record (As-built) plan and isometric layout drawings after completion of works to easily readable scale, A1 or A0 paper size format as follows; i) general arrangement drawings of all equipment, plant etc. ii) routes - types and sizes and arrangement of all pipework iii) wiring (electrical & control) details iv) any other details as per specifications Drawings are to be submitted in soft copy (AutoCAD format) & hard copy to the client, the Architect and the	1	Item		
	Engineer. The soft copies to be stored in 32GB flash disk. Allow for preparation & submitting draft and three final copies of operation, instruction and maintenance manuals to Engineer's approval.				
	Fittings approval				
В	Allow Kshs. 60,000. for approved factory/showroom visits with Project engineer for selection and approval of all fittings samples.	1	Item		
C D	Allow for profit and overheads for the above ( %) Allow kshs. 300,000 for training and continous	1	Item		
	proffesional programme for State Department for Public Works Mechanical Engineering staff.	1	Item		
E	Allow for profit and overheads for the above ( %)	1	ltem		
	Total Amount for Fire Fighting Equipment carried forwa 67	rd to S	Summa	ry Page	

# COLD STORAGE AND ICE FLAKE MACHINE

Item	Description	Qty	Unit	Rate (Kshs)	Amount (Kshs)
Α	Supply, deliver and install, test and commission the following equipment as described:- FLAKE ICE MACHINE Ice flake machine shall be fully operational, factory assembled, self contained compact design unit with minimum space requirements. The unit shall be operational on air cooled condenser operating on environmental friendly refrigerant with no ozone depletion characteristics. The unit shall be capable of a total ice flake production of 5 tons/24 hours with a power supply of approximately 9kW, 3 phase, 415 V, 50 Hz. The installation shall be earthed and bonded in accordance eith the requirements of the current edition including amendments of the wiring regulations issued by the IEE. The unit shall be approved by the project mechanical engineer.	1	No.		
В	Allow for setting to work, water and drainage connections to the unit.	1	Item		
С	22mm dia high quality copper refrigeration pipework, with insulation including fittings, isolating valves holderbats, trays, etc	30	Lm		
D	42mm ditto	30	Lm		
Е	Allow for the construction of appropriate supports for the ice flake equipment.	1	Item		
F G	Allow for the instruction and training to the client staff (2 no.) on the operation and maintenance of the ice flake production plant for a period of not less than Two (2) weeks. The contractor to allow for structured training on all equipment including the chill machines on content to be agreed upon with the Engineer or his representative.  Allow for initial service and maintenance including spare parts for the ice flake production plants during the six months defects liability period.	1	Item Item		
	Total carried forward to Collection Page 64				

Item	Description	Qty	Unit	Rate (Kshs)	Amount (Kshs)
	FISH BANDA ASSORTED EQUIPMENT				
Α	Spring hang weighing balance – up to 50kg	4	No.		
В	Balance weighing equipment – up to 500kg	2	No.		
C	Insectocutor	3	No.		
D	65W vapor proof light fittings	4	No.		
Е	Fish storage Racks in stainless steel, each with 3 No. tiers, 1800mm long x 650mm wide x 1800mm high.	9	No.		
F	Ditto but 1200 x 650 x 1800mm high.	9	No.		
G	Fish / ice trough Trolleys $900 \times 560 \times 900$ mm high, in				
	stainless steel, as described in the particular specification	10	No.		
	(clause 9.2.8)				
	Total carried forward to Collection Page 64				

Item	Description	Qty	Unit	Rate (Kshs)	Amount (Kshs)
	ICE COOLING ROOM INSTALLATION			, ,	·
	Evaporator Unit				
Α	9KW evaporator unit as Guntner model or equal and	1	No.		
	approved.	'	INO.		
	Semi-hermetic Condensing Unit				
В	To have capacity matching Item A above. To be as	1	No.		
	BITZER or equal and approved.		110.		
	Coldroom Finishes-Wall insulation				
C	150mm thick fire Rated HF (hidden fastener) insulated				
	panels factory-assembled with a fire resistant mineral				
	fiber core bonded with metal facings, suitable for fire				
	rated wall Panels achieve three hour fire resistance	90	SM		
	ratings with a unique hidden fastener for increased				
	aesthetic sound attenuated, insulating value as shown				
	below.				
D	Concrete cover of 100mm to be done after the floor	30	SM		
	insulation of the cold room amd ice flake room.				
_	Thermal Insulation				
E	Supply and lay 100mm thick pre-fabricated insulation in	120	SM		
	two layers with a coat of vapour seal between layers.  Coldroom Door				
F	Complete insulated kitchen coldroom door size 1900 x				
'	900 x 175mm thick complete with rubber seals on door	1	Item		
	edges.	<b>'</b>	iteiii		
	Control panel and safety controls as described				
G	Thermostat	1	No.		
H	Dial Thermometer	1	No.		
···	Solenoid valve	1	No.		
ز ا	LP/HP Cut – out switch	1	No.		
K	Thermostatic Expansion Valve	1	No.		
L	filter drier	1	No.		
М	sight glass with colour coding	1	No.		
N	Copper piping/Amaflex insulation	36	Lm		
0	High pressure gauge	1	No.		
Р	Low pressure gauge	1	No.		
Q	32mm dia uPVC condensate pipe	18	Lm		
	Total carried forward to the next page 62				

Item	Description	Qty	Unit	Rate (Kshs)	Amount (Kshs)
	Total brought forward from the previous page 61				
	COLD ROOM INSTALLATION				
	Evaporator Unit				
Α	9KW evaporator unit as Guntner model or equal and	1	No.		
	approved.	•	110.		
	Semi-hermetic Condensing Unit				
В	To have capacity matching Item A above. To be as	1	No.		
	BITZER or equal and approved.	•	110.		
	Coldroom Finishes-Wall insulation				
C	150mm thick fire Rated HF (hidden fastener) insulated				
	panels factory-assembled with a fire resistant mineral				
	fiber core bonded with metal facings, suitable for fire				
	rated wall Panels achieve three hour fire resistance	90	SM		
	ratings with a unique hidden fastener for increased				
	aesthetic sound attenuated, insulating value as shown				
	below.				
D	Concrete cover of 100mm to be done after the floor	30	SM		
	insulation of the cold room amd ice flake room.		3141		
	Thermal Insulation-Floor insulation				
E	Supply and lay 100mm thick pre-fabricated insulation in	120	SM		
	two layers with a coat of vapour seal between layers.	120	3141		
	Coldroom Door				
F	Complete insulated kitchen coldroom door size 1900 x				
	900 $\times$ 175mm thick complete with rubber seals on door	1	Item		
	edges.				
	Control panel and safety controls as described				
G	Thermostat	1	No.		
Н	Dial Thermometer	1	No.		
1	Solenoid valve	1	No.		
J	LP/HP Cut – out switch	1	No.		
K	Thermostatic Expansion Valve	1	No.		
L	filter drier	1	No.		
М	sight glass with colour coding	1	No.		
N	Copper piping/Amaflex insulation	36	Lm		
0	High pressure gauge	1	No.		
Р	Low pressure gauge	1	No.		
Q	32mm dia uPVC condensate pipe	18	Lm		
	Total carried forward to the next page 63				

Item	Description	Qty	Unit	Rate (Kshs)	Amount (Kshs)
	Total brought forward from the previous page 62				
	Refrigerant				
A	Allow for the charging of the two refrigeration systems				
	with necessary amount of refrigerant for initial testing	2	Item		
	and eventual operation of the Ice cooling and cold				
	rooms				
_	Anti-Vibration Mountings				
В	Anti-Vibration Mountings for the two condensing units	2	Item		
	as WOODS P.N.50417 or equal and approved.  Associated Electrical Works				
c	Allow for electrical works including but not limited to				
	wiring and conduits from the local isolator provided by				
	others within 2metres in the machine room to the				
	control panel, condenser and evaporator. It shall	1	Item		
	include a push and turn safety switch near the machines				
	in the machine room for isolation during servicing and				
	maintenance.				
	Testing and Commissioning				
D	Allow for setting to work, testing and commissioning of				
	the Ice cooling & cold rooms installation works to the	1	Item		
	satisfaction of the Project Engineer.				
E	Allow for the preparation of Cold Room and Ice				
	Cooling Room record (as installed) drawings,				
	maintenance and operation manuals in both soft and	1	Item		
	hard copies. Three copies of the as-built drawing shall				
	be submitted in A1 paper in a scale of 1:50.				
	Total carried forward to Collection Page 64				

COLLECTION PAGE					
ltem	Description	Amount (Kshs)			
1	Total for Ice Flake machine room work installation				
2	Total for Fish Banda Assorted Equipment				
3	Total for Ice Cooling Room & Cold room work installation				
Total install					

	OFFICE AIR VENTILLATION					
Item	Description	Qty	Unit	Rate (Kshs)	Amount (Kshs)	
	Supply, delivery, installation, testing and commissioning of the following list of items.  Ceiling Sweep Fans					
A	Ceiling mounted sweep fan of sweep diameter 900mm and a drop of 250mm running at approximately 265 r.p.m and delivering about 2750 litres/sec. It shall be complete with anti vibration devices. To be as "Just fans 444122" or approved equivalent.	2	No.			
В	Ceiling mounted sweep fan of sweep diameter 1200mm and a drop of 375mm running at approximately 265 r.p.m and delivering about 3025 litres/sec. It shall be complete with anti vibration devices. It shall be suitable for operation on 240V, 50Hz and shall be class 1 earthed. To be as "Just fans 444122" or approved equivalent.	4	No.			
С	Associated Electrical Work  Electrical works including but not limited to wiring and conduits to both fans and control panels from local isolators provided by others. It shall include a push and turn safety switch near the fan for isolation during servicing and maintenance.  Testing and Commissioning	1	Item			
D	Allow for testing and commissioning all mechanical ventilation installations to the satisfactory of the Engineer.	1	Item			
	Total Amount for Ventilation Fans carried forward to Summary Page					

Item	Description	Qty	Unit	Rate (Kshs)	Amount (Kshs)
	Project Stationery				
Α	HP Spectre x 360 2-in-1 Laptop 14-ef0020na 12th				
	Gen Intel Core i7-1255U 13.5" Touchscreen 16GB		No.		
	RAM 1TB SSD Intel UHD Graphics & Olufsen	'			
	Windows 11.				
В	Transcend 4TB USB 3.1 interface External Hard Disk	2	No.		
C	Toner Cartrige for HP Laser jet Printer as HP 26A	3	No.		
D	Toner Cartrige for HP Laser jet Printer as HP 151A	3	No.		
Е	Conqueror paper, size A4, 100Gsm, Cream, 500 sheets	3	Reams		
F	Photocopy paper, size A4, 80g/cm <sup>3</sup> , White, 500	10	Reams		
	sheets	10	Realits		
Total for Stationery Carried forward to Summary Page					

SUMMARY FOR MECHANICAL INSTALLATION WORKS				
Item	Description	Amount (Kshs)		
1	Total for Sanitary Appliances, Plumbing and Drainage b/f from page 49			
2	Total for Rain Water Harvesting & Ground Water Storage tanks b/f from page 54			
3	Total for Fire Fighting Equipment b/f from page 58			
4	Total for Ice FlaKes machine, Assorted Fish Equipment and Cold room Installation b/f from page 64			
5	Total for Ventilation Fans Installation b/f from page 65			
6	Total for Stationery b/f from page 66			
7	Contigency	2,000,000.00		
TOTAL AMOUNT FOR MECHANICAL SUB-CONTRACT WORKS CARRIED TO GRAND SUMMARY PAGE				

## SCHEDULE OF UNIT RATES

- 1. The tenderer shall insert unit rates against the items in the following schedules and may add such other items as he considers appropriate.
- 2. The unit rates shall include for supply, transport, insurance, delivery to site, storage as necessary, assembling, cleaning, installing, connecting, profit and maintenance in defects liability and any other obligation under this contract.
- 3. The unit rates will be used to assess the value of additions or omissions arising from authorized variations to the contract works.
- 4. Where trade names or manufacturer's catalogue numbers are mentioned in the specification, the reference is intended as a guide to the type of article or quality of material required. Alternative brands of **equal** and **approved** quality will be accepted

ITEM	DESCRIPTION	UNIT	RATE
			(Kshs)
1.	2 tonnes ice making machine	No.	
2.	3 tonnes ice making machine	No.	
3.	4 tonnes ice making machine	No.	
4.	3Kw Condenser	No.	
5.	3Kw Evaporator	No.	
6.	10Kg Automatic Dry Powder Fire Extinguisher complying with B.S 3465 and B.S 5423 to include the appropriate nominal charge of gas and mounting brackets	No.	
7.	10,000Litres Plastic Moulded tank to be as ROTO Model or approved equivalent	No.	
8.	Wall mounted knee operated stainless steel hand wash basin $500 \times 450 \times 220$ mm bowl in stainless steel housing complete with mixer tap	No.	
9.	Mobile Refuse Bin Size 1150 x 600 x 600mm	No.	

## **TECHNICAL SCHEDULE**

- 1. The tenderer shall submit technical schedules for all materials and equipment upon which he has based his tender sum.
- 2. The tenderer shall also submit separate comprehensive descriptive and performance details for all plant apparatus and fittings described in the technical schedules. Manufacturer's literature shall be accepted. Failure to comply with this may have his tender disqualified.
- 3. Completion of the technical schedule shall not relieve the Contractor from complying with the requirements of the specifications except as may be approved by the Engineer.

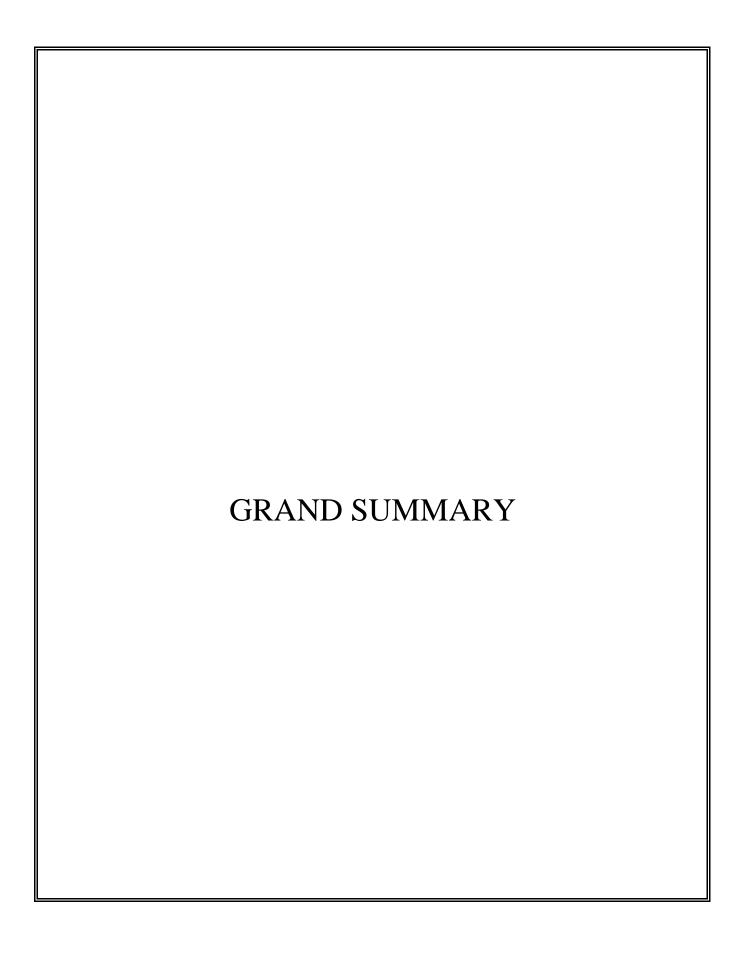
NB. The tenderer must complete in full the technical schedule. Apart from the information required in the technical schedule, the tenderer MUST SUBMIT LEGIBLE comprehensive manufacturer's technical brochures and performance details for all items listed in this schedule and CLEARLY HIGHLIGHT THE SPECIFIC REQUIRED ITEM ONLY.

		MANUFACTURER	COUNTRY OF ORIGIN	REMARKS (Catalogue No.
				etc.)
1.	Ice Flake Machine of production			
	capacity of 5 tons/24 hours			
2.	Spring hang weighing balance			
_	(up to 50kg)			
3.	Balance weighing equipment –			
4	up to 500kg			
4.	9Kw evaporator unit			
5.	9kw condenser unit Thermostat			
6.				
7.	Dial Thermometer			
8.	Solenoid Valve			
9.	LP/HP Cut-out switch			
10. 11.	Thermostatic expansion valve Filter Drier			
12.				
13.	Water Booster pump Fire Hose reel and booster pump			
14.	Fire Hose reel cabinets			
15.	Fire extinguishers; H20, CO2,			
15.	Dry powder portables			
16.	Pressure Sand filter			
17.	Polyethylene water tank			
18.	Water Closet (WC) Pan			
19.	WC flush-valve			
20.	Urinal Bowl			
21.	Urinal flush-valve			
22.	Urinal Division			
23.	Wash hand basin			
24.	Basin Tap			
25.	Soap Dispenser			
26.	PPR pipes			
27.	uPVC & MuPVC pipes			
28.	GMS pipe			
29.	DZR brass Gate Valves			
30.	Ceiling Sweep Fan			

Catalogue MUST be attached for all the items in the schedule of material above

PROVISIONAL SUMS	

ITEM	DESCRIPTION	UNIT	QTY	RATE	AMOUNT
	PROVISIONAL SUMS				
	Provisional sums to be expended at the discretion of the Project Manager				
	Allow a provisional sum for: -				
A	Landscaping	Item			1,000,000.00
В	Contingency Sum	Item			2,500,000.00
	TOTAL FOR PROVISIONAL SUMS			KSH	
	CARRIED TO GRAND SUMMARY				



**GRAND SUMMARY** 

	GRAND SUMMARY	PAGE NO.	AMOUNT	FOR OFFICIAL USE ONLY			
1	PRELIMINARIES	P/1					
2	BUILDERS WORKS	BW/1					
3	CIVIL WORKS	CIV/6					
4	ELECTRICAL INSTALLATION WORKS	E/47					
5	MECHANICAL INSTALLATIONS WORKS	K-42					
6	PROVISIONAL SUMS	PS/1					
	SUB TOTAL						
	ALLOW FOR DISCOUNTS						
	TOTAL CARRIED TO FORM OF TENDER						
	Amount in words:						
	Signature and Stamp of Tenderer:						
	Date:						
	Witness: Name and Signature:						
	Address:						
	Date:						